# **EANCOM® 2002 S4**

## **PAYMUL**

# Multiple payment order message Edition 2016

2. Message Structure Chart	. 4
3. Branching Diagram	
4. Segments Description	15
5. Segments Layout	
6. Example(s)	

PAYMUL Multiple payment order message

#### 1. Introduction

#### **Status**

MESSAGE TYPE : PAYMUL

REFERENCE DIRECTORY : D.01B

EANCOM® SUBSET VERSION : 003

#### **Definition**

A Multiple Payment order is sent by the Ordering Customer (or Payor or Agent on behalf of the Ordering Customer) to the Ordered Bank, to instruct the Ordered Bank to debit one or more accounts it services for the Ordering Customer, and to arrange for the payment of specified amounts to several Beneficiaries (or Payees) in settlement of the referenced business transaction(s).

Throughout this document, the term 'Ordering Customer' refers to either an Ordering Customer, or a Payor or Agent acting (sending) on behalf of the Ordering Customer; likewise the term 'Beneficiary' refers to either a Beneficiary, or a Payee or Agent acting on behalf of the Beneficiary.

#### **Principles**

- A Multiple Payment Order may cover the financial settlement of one or more commercial trade transactions such as invoices, credit notes, debit notes etc. It is not intended for use in securities trading.
- Charges may be borne on account(s) different of the account(s) held by the Ordering Customer.
- Several debit accounts, execution dates and currencies may be specified.
- The Ordered Bank may need a confirmation/authorisation to be allowed to process the Multiple Payment Order message.
- The only way to modify a Multiple Payment Order message is to cancel the whole message or part thereof (e.g. by the use of the FINCAN message). In that respect, one to many order(s) could be cancelled within the message, avoiding to be obliged to cancel the whole message.

#### **Notes**

This section should be read in conjunction with the branching diagram and the segment table which indicate mandatory, conditional and repeating requirements.

The following semantic principles which apply to the message are intended to facilitate a better understanding of the message:

The Multiple Payment Order message is structured in three levels, A, B, and C.

- Level A contains data related to routing criteria for the whole message and is contained in the heading section, segment group 1 through 3, the CNT segment, group 24, and the UNT segment.
- Level B contains data from the debit side (one debit account, one currency, one execution date) and data which applies to all further details of C level(s) and is contained in segment group 4 through 10.
- Level C contains data related to the credit side, and this data is considered as unique for each payment transaction and is contained in segment group 11 through 23.

The structure of the message is designed to allow several B levels, each B level being followed by its related C levels.

#### Using the message for simple, extended, or multiple transactions

The multiple payment order message may be used by an ordering customer to transmit single, extended, or multiple payment orders to it's bank.

A **payment order** is an instruction from an ordering customer to its bank ordering that funds be debited from its account and credited to the account of the identified beneficiary.

A simple payment order always relates to **one payment** from **one ordering customer** to **one beneficiary**. To use the PAYMUL message as a simple payment order the following data must be provided;

Data	\A/I <sub>2</sub> a.m.a
I Data	i where
2444	***************************************

© Copyright GS1 - 2 - Edition 2016

#### 1. Introduction

Ordering Customer Data / Beneficiary data	FII - Group 6 / NAD - Group 7 FII - Group 12 / NAD - Group 13
Credit / Debit Values	MOA - Group 5 (DEBIT value) MOA - Group 11 (CREDIT value)
Payment Order Number	RFF - Group 4 (DEBIT side)' RFF - Group 11 (CREDIT side)
Payment Data	Group 16 (PRC segment) Group 17 (DOC segment) Group 23 (GIS segment) Remittance data provided in the EANCOM® REMADV message.

An extended payment order always relates to **many payments** from **one ordering customer** to **one beneficiary**. To use the PAYMUL message as an extended payment order the following data must be provided;

Data	Where
Ordering Customer Data / Beneficiary data	FII - Group 6 / NAD - Group 7 FII - Group 12 / NAD - Group 13
Credit / Debit Values	MOA - Group 5 (DEBIT value) MOA - Group 11 (CREDIT value)
Payment Order Number	RFF - Group 4 (DEBIT side) RFF - Group 11 (CREDIT side)
Payment Data	Group 16 (PRC segment) Group 17 (as many segments as required) to identify each payment being made. Group 23 (GIS segment)

A multiple payment order always relates to **many payments** from **one ordering customer** to **many beneficiaries**. The complete structure of the PAYMUL message may be transmitted in order to provide multiple payment orders.

#### Remittance data

Included in the multiple payment order message is the functionality to provide detailed remittance data. This data is simply transmitted by the ordering customer's bank to the beneficiary's bank (is not changed by either bank) for ultimate transmission to the beneficiary in the credit advice.

In addition to this facility EANCOM® also includes the trade Remittance Advice message (REMADV). The method to be used to communicate remittance advice data depends on user requirements.

If the user wishes to transmit the remittance information using the EANCOM® REMADV message a link is established between the payment order and the REMADV using the DOC segment in segment group 17.

© Copyright GS1 - 3 - Edition 2016

## 2. Message Structure Chart

<u>Multiple</u>	<b>Payment</b>	Order	<b>Heading</b>	<u>Section</u>

UNH	1	М	1	- Message header
BGM	2	M	1	- Beginning of message
DTM	3	Μ	1	<ul> <li>Date/time/period</li> </ul>
BUS	4	С	1	<ul> <li>Business function</li> </ul>
SG2		С	5	- FII
LFII	5	M	1	<ul> <li>Financial institution information</li> </ul>
SG3		С	3	- NAD
NAD	6	Μ	1	<ul> <li>Name and address</li> </ul>

## Multiple Payment Order Detail Section - Level B

	<u>Multip</u>	le Pa	ayment	<u>Order E</u>	<u> Petail Section - Level B</u>
ı	SG4		M	9999	- LIN-DTM-RFF-BUS-FCA-SG5-SG6-SG7-SG8-SG9-SG10-SG11
	LIN		7 M	1	- Line item
	DTM		8 C	1	- Date/time/period
	RFF		9 C	2	- Reference
	BUS		10 C	1	- Business function
	FCA		11 C	1	- Financial charges allocation
	SG5		С	1	- MOA-CUX-DTM-RFF
	MOA		12 M	1	- Monetary amount
	CUX		13 C	1	- Currencies
	DTM		14 C	2	- Date/time/period
	RFF		15 C	1	- Reference
	SG6		M	2	- FII
	∟FII		16 M	1	- Financial institution information
	SG7		С	3	- NAD-CTA-COM
	NAD		17 M	1	- Name and address
	CTA		18 C	1	- Contact information
	COM		19 C	5	- Communication contact
	SG8		С	1	- INP-FTX-DTM
	INP		20 M	1	- Parties and instruction
	FTX		21 C	1	- Free text
	DTM		22 C	2	- Date/time/period
	SG9		С	10	- GIS-MOA-LOC-NAD-RCS-FTX
	GIS	Χ	23 M	1	- General indicator
	MOA		24 C	1	- Monetary amount
	LOC		25 C	2	- Place/location identification
	NAD		26 C	1	- Name and address
	RCS		27 C	1	- Requirements and conditions
	FTX		28 C	10	- Free text
	SG10		С	1	- PRC-FTX
	PRC		29 M	1	- Process identification
	FTX		30 M	1	- Free text

## **Multiple Payment Order Detail Section - Level C**

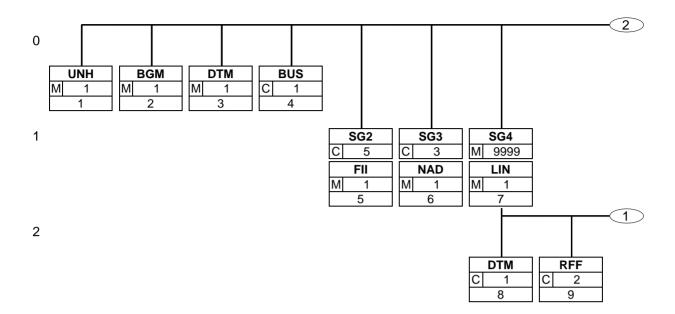
SG11	М	99999	- SEQ-MOA-DTM-RFF-PAI-FCA-SG12-SG13-SG14-SG15-SG16
SEQ	31 M	1	- Sequence details
MOA	32 M	1	- Monetary amount
DTM	33 C	1	- Date/time/period
RFF	34 C	3	- Reference
PAI	35 C	1	- Payment instructions
FCA	36 C	1	- Financial charges allocation
SG12	С	3	- FII
∟FII	37 M	1	- Financial institution information
SG13	С	3	- NAD-CTA-COM
NAD	38 M	1	- Name and address
CTA	39 C	1	- Contact information
СОМ	40 C	5	- Communication contact
SG14	С	3	- INP-FTX-DTM
INP	41 M	1	- Parties and instruction

## 2. Message Structure Chart

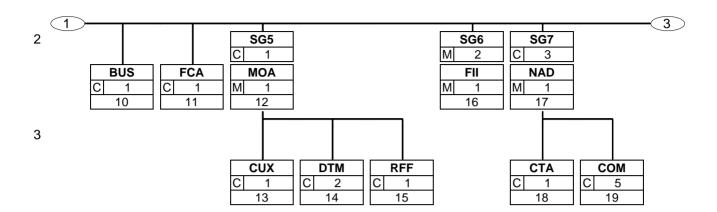
FTX	- Free text - Date/time/period - GIS-MOA-LOC-NAD-RCS-FTX - General indicator - Monetary amount - Place/location identification - Name and address - Requirements and conditions - Free text - PRC-FTX-SG17-SG23 - Process identification - Free text - DOC-MOA-DTM-RFF-NAD-SG18-SG19-SG20 - Document/message details - Monetary amount - Date/time/period - Reference - Name and address - CUX-DTM - Currencies - Date/time/period - AJT-MOA-RFF - Adjustment details - Monetary amount - Reference - DLI-MOA-PIA-SG22 - Document line identification - Monetary amount - Additional product id - AJT-MOA-RFF - Adjustment details - Monetary amount - Additional product id - AJT-MOA-RFF - Adjustment details - Monetary amount - Reference - GIS-MOA - General indicator - Monetary amount
-----	---

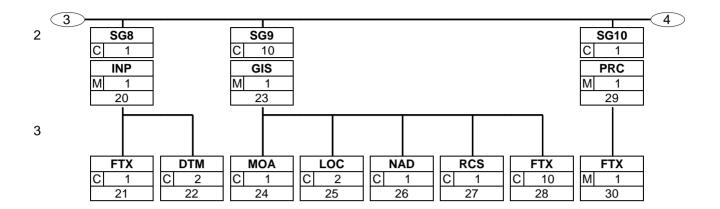
## **Multiple Payment Order Summary Section**

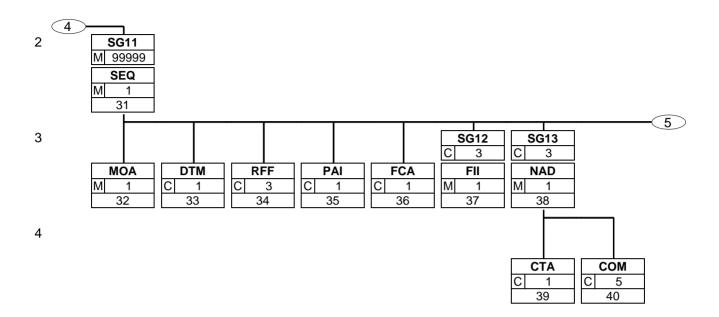
	CNT	70 C	5	<ul> <li>Control total</li> </ul>
г	SG24	С	5	- AUT-DTM
ı	AUT	71 M	1	<ul> <li>Authentication result</li> </ul>
L	DTM	72 C	1	<ul> <li>Date/time/period</li> </ul>
	UNT	73 M	1	<ul> <li>Message trailer</li> </ul>

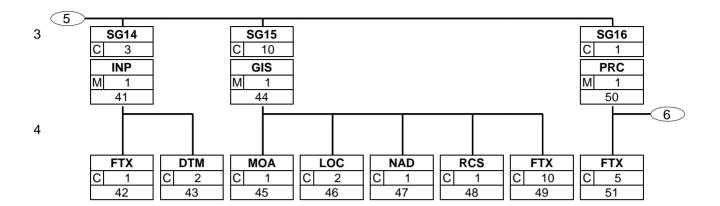


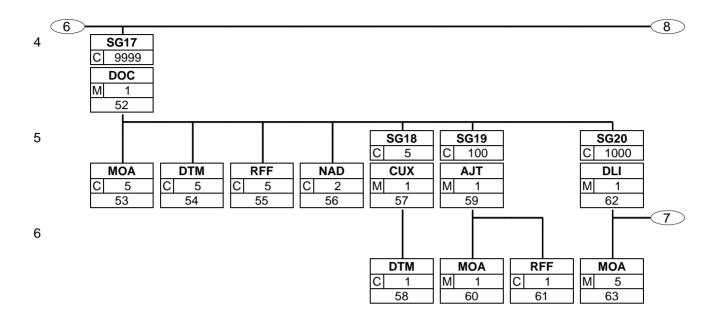
© Copyright GS1 - 6 - Edition 2014

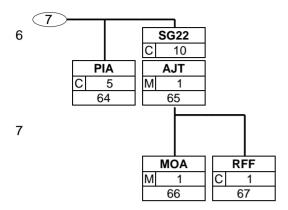


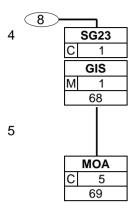


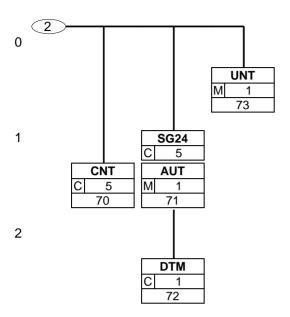












#### **Multiple Payment Order Heading Section**

UNH - M 1 - Message header

This segment is used to head, identify and specify a message.

BGM - M 1 - Beginning of message

All references other than the document number DE 1004 should be put in the RFF

segment.

DTM - M 1 - Date/time/period

This segment is used to specify the date on which the Multiple Payment Order

message was created.

BUS - C 1 - Business function

This segment is used to indicate whether all of the payments contained in the

message are Domestic, European, or International.

SG2 - C 5

A group of segments identifying the financial institutions involved in the multiple

payment order.

FII - Financial institution information - M 1

This segment is used to identify the receiving financial institution of the multiple

payment order message.

SG3 - C 3 - NAD

A group of segments identifying the ordering party, which is valid for all payment

NAD - M 1 - Name and address

This segment is used to identify the sender of the multiple payment order message.

#### **Multiple Payment Order Detail Section - Level B**

#### SG4 - M 9999 - LIN-DTM-RFF-BUS-FCA-SG5-SG6-SG7-SG8-SG9-SG10-SG11

This segment group contains information regarding the debit side of this transaction and details which are pertinent to all payments specified in the message. Certain payment details may be provided either in segment group 4 or in segment group 11,

but not in both.

LIN - M 1 - Line item

This segment is used to identify a line within the multiple payment order by means of

a incrementing unique line number.

DTM - C 1 - Date/time/period

This segment is used to specify the requested execution date for the debit

instruction contained in the multiple payment order.

RFF - C 2 - Reference

> This seament is used to identify the reference number of the debit instruction. This number, along with the message number detailed in data element 1004 in the BGM segment, are passed back to the ordering customer in the debit advice (and multiple

debit advice), banking status, and financial messages.

BUS - C 1 - Business function

> This segment is used to identify the characteristics of the payment orders detailed in level C of the message. The contents of this segment will be transferred unchanged

to the beneficiary of the multiple payment order.

FCA - C 1 - Financial charges allocation

> This segment is used to identify the party on which any charges are allocated and the account (of the ordering customer) to which the charges should be directed.

9	· · · · · · · · · · · · · · · · · · ·
<b>SG5</b> - C 1	- MOA-CUX-DTM-RFF
MOA - M 1	A group of segments containing the currency of the single amounts in level C, currency to be transferred, plus the total of all single amounts of level C.  - Monetary amount
WOA - W 1	This segment is used to specify the payment amount for the debit instruction.
CUX - C 1	- Currencies
	This segment is used to specify the currency of the monetary amount detailed in the previous MOA segment. The CUX segment is only used if code 57 (Equivalent amount) has been used in data element 5025 of the previous MOA segment. The currency information is required only by the ordering customer and its bank.
DTM - C 2	- Date/time/period
	This segment is used to specify reference and rate of exchange dates.
RFF - C 1	- Reference
	This segment is used to provide references to other transactions negotiated between the ordering customer and the ordered bank which will be used to finance the multiple payment order, e.g. a separate foreign exchange deal.
<b>SG6</b> - M 2	- FII
FII M 4	A group of segments containing the account servicing bank including the account to be debited. If the ordering party is not quoted separately in the NAD-segment on level-B or level-A, then this group also contains the information of the ordering party.
FII - M 1	- Financial institution information
	This segment is used to identify the financial institution and account information related to the ordering customer (payor) for the debit instruction.
<b>SG7</b> - C 3	- NAD-CTA-COM
NAD M 4	A group of segments identifying the ordering party mutually exclusive with NAD-segment on level-A for the ordering party (Ordering customer and payor).  Furthermore, one contact party can also be quoted in this group.
NAD - M 1	- Name and address
CTA - C 1	This segment is used to identify the ordering customer for the debit instruction.  - Contact information
CIA - C I	This segment is used to provide contact details relevant for the party identified in the previous NAD segment.
COM - C 5	- Communication contact
	This segment is used to provide communications details relevant to the contact identified in the CTA segment.
<b>SG8</b> - C 1	- INP-FTX-DTM
INP - M 1	A group of segments containing instructions from the ordering customer relating to parties identified in the NAD and FII segments.  - Parties and instruction
IINP - IVI I	This segment is used to identify the party who must carry out an instruction from the
	ordering customer, and the party to whom the instruction is intended.
FTX - C 1	- Free text
	This segment is used to provide additional coded or free text instructions to those provided in the INP segment.
DTM - C 2	- Date/time/period
	This segment is used to specify the earliest and latest dates by which the instructions must be carried out.
<b>SG9</b> - C 10	- GIS-MOA-LOC-NAD-RCS-FTX
	A group of segments providing information for subsequent use by regulatory

authorities requiring statistical and other types of data.

GIS	- M 1	- General indicator

This segment is used to indicate that the information contained in the following segments will be passed on to and processed by the central and regulatory party identified in the NAD segment.

MOA - C 1 - Monetary amount

This segment is used to specify monetary amounts which must be reported to the regulatory party identified in the NAD segment.

LOC - C 2 - Place/location identification

This segment is used to indicate any locations relevant to the regulatory party identified in the NAD segment.

NAD - C 1 - Name and address

This segment is used to identify the central and regulatory authority specifying the regulatory information detailed in the GIS and FTX segments.

RCS - C 1 - Requirements and conditions

This segment is used to indicate any requirements and conditions related to the transaction which is being reported to the regulatory authorities.

FTX - C 10 - Free text

This segment is used to provide free or coded text information required by the regulatory authorities. The form and content of this segment is dependent upon the central bank or regulatory authority's requirements.

**SG10** - C 1 - **PRC-FTX** 

A group of segments - mutually exclusive with level -C- containing the details of payment, which are determined for all payments on level C.

PRC - M 1 - Process identification

This segment is used to provide processing information for each beneficiary of the debit instructions.

FTX - M 1 - Free text

This segment is used to provide free or coded text information related to the processing of the payment.

#### Multiple Payment Order Detail Section - Level C

#### SG11 - M 99999 - SEQ-MOA-DTM-RFF-PAI-FCA-SG12-SG13-SG14-SG15-SG16

This segment group contains information regarding the Beneficiaries of the payments. Certain payment details may be provided either in segment group 11 or in segment group 4, but not in both.

SEQ - M 1 - Sequence details

This segment is used to identify the start of the credit side of the transaction (level C) by means of a sequence number within the current line number. The sequence number should be reset to one for each occurrence of a new line number (in LIN segment).

MOA - M 1 - Monetary amount

This segment is used to specify the payment amount for the credit instruction.

DTM - C 1 - Date/time/period

This segment is used to specify dates relevant to the beneficiary's side of the credit instruction.

RFF - C 3 - Reference

This segment is used to identify any references related to the payment order.

#### PAI - C 1 - Payment instructions

This segment is used to specify the method of payment and the payment channel to be used. It is recommended that this segment is only used if no previous agreements are in place between trading partners, or the ordering customer/account holder and its bank.

#### FCA - C 1 - Financial charges allocation

This segment is used to identify the basis on which any charges are allocated and the account (of the ordering customer) to which the charges should be directed.

#### **SG12** - C 3 - FII

A group of segments containing the beneficiary's bank and the account and if necessary up to two intermediary banks.

#### FII - M 1 - Financial institution information

This segment is used to identify the financial institution and account number of the beneficiary.

#### SG13 - C 3 - NAD-CTA-COM

A group of segments identifying the name and address of the beneficiary and one contact party.

#### NAD - M 1 - Name and address

This segment is used to identify the beneficiary of the credit instruction and is passed on unchanged through the banking chain.

#### CTA - C 1 - Contact information

This segment is used to provide contact details relevant for the party identified in the previous NAD segment.

#### COM - C 5 - Communication contact

This segment is used to provide communications details relevant to the contact identified in the CTA segment.

#### SG14 - C 3 - INP-FTX-DTM

A group of segments containing instructions from the ordering customer relating to parties identified in the NAD and FII segments. It specifies action to be taken by the identified parties and the date (and optionally time) by which such action needs to be taken.

#### INP - M 1 - Parties and instruction

This segment is used to identify the party who must carry out an instruction from the ordering customer, and the party to whom the instruction is intended.

#### FTX - C 1 - Free text

This segment is used to provide additional coded or free text instructions to those provided in the INP segment.

#### DTM - C 2 - Date/time/period

This segment is used to specify the earliest and latest dates by which the instructions must be carried out.

#### SG15 - C 10 - GIS-MOA-LOC-NAD-RCS-FTX

A group of segments providing information for subsequent use by regulatory authorities requiring statistical and other types of data. It also identifies the regulatory authority for which the information is intended followed by the information itself.

#### GIS - M 1 - General indicator

This segment is used to indicate that the information contained in the following segments will be passed on to and processed by the central and regulatory party identified in the NAD segment.

MOA - C 1	- Monetary amount
	This segment is used to specify monetary amounts which must be reported to the regulatory party identified in the NAD segment.
LOC - C 2	- Place/location identification
	This segment is used to indicate any locations relevant to the regulatory party identified in the NAD segment.
NAD - C 1	- Name and address
	This segment is used to identify the central and regulatory authority specifying the regulatory information detailed in the GIS and FTX segments.
RCS - C 1	- Requirements and conditions
	This segment is used to indicate any requirements and conditions related to the transaction which is being reported to the regulatory authorities.
FTX - C 10	- Free text
	This segment is used to provide free or coded text information required by the regulatory authorities. The form and content of this segment is dependent upon the central bank or regulatory authority's requirements.
<b>SG16</b> - C 1	- PRC-FTX-SG17-SG23
PRC - M 1	A group of segments containing the details of payment Process identification
	This segment is used to provide processing information related to the credit instruction.
FTX - C 5	- Free text
	This segment is used to provide free or coded text information related to the processing of the payment.
<b>SG17</b> - C 9999	- DOC-MOA-DTM-RFF-NAD-SG18-SG19-SG20
	A group of segments providing details of all documents, e.g., invoices, statements, despatch advices, etc, to which the Multiple Payment Order refers. It includes information on the monetary amounts for each document and on any adjustments (with an indication of the reason for adjustments) and discounts.
DOC - M 1	- Document/message details
	This segment is used to provide details of the documents, e.g. a group of invoices, to which the multiple payment order refers.
MOA - C 5	- Monetary amount
	This segment is used to specify monetary amounts related to the complete document identified in the previous DOC segment.
DTM - C 5	- Date/time/period
	This segment is used to specify dates related to the document identified in the DOC segment.
RFF - C 5	- Reference
	This segment is used to provide any additional references relevant to the currently identified DOC segment.
NAD - C 2	- Name and address
	This segment is used to identify any additional parties related to the currently identified document, e.g. delivery party.
<b>SG18</b> - C 5	- CUX-DTM
	A group of segments specifying the currencies and the related dates/periods valid to the referenced document where different to the reference currency.

#### CUX - M 1 - Currencies

This segment is used to provide currency rate of exchange information used to convert amounts specified in the MOA segment for the referenced document, to an amount expressed in terms of the remittance/payment currency. This CUX segment will only be used when the currency of its rate of exchange is different from the default global currency or its rate of exchange specified in the CUX segment at heading level.

#### DTM - C 1 - Date/time/period

This segment is used to specify any dates related to the currency information specified in the previous CUX segment.

#### **SG19** - C 100 - **AJT-MOA-RFF**

A group of segments indicating adjustment amounts and their referenced documents.

#### AJT - M 1 - Adjustment details

This segment is used to indicate the reason for an adjustment to the current document.

#### MOA - M 1 - Monetary amount

This segment is used to indicate the value of the adjusted amount for the current document.

#### RFF - C 1 - Reference

This segment is used to specify any references associated with the adjusted amounts.

#### **SG20** - C 1000 - **DLI-MOA-PIA-SG22**

A group of segments which may be used when required to provide details of individual line items in the reference document.

#### DLI - M 1 - Document line identification

This segment is used to identify individual line items within the document identified in the DOC segment.

#### MOA - M 5 - Monetary amount

This segment is used to indicate the line item amount and the amount remitted for the line item identified in the DLI segment for the current document.

## PIA - C 5 - Additional product id

This segment is used to provide the product identification of the line item detailed in the DLI segment for the current document.

#### **SG22** - C 10 - **AJT-MOA-RFF**

A group of segments indicating adjustment amounts and their referenced documents for this line item.

#### AJT - M 1 - Adjustment details

This segment is used to indicate the reason for an adjustment to the current line identified in the DLI segment.

#### MOA - M 1 - Monetary amount

This segment is used to indicate the value of the adjusted amount for the current line item.

#### RFF - C 1 - Reference

This segment is used to specify any references associated with the adjustment amounts for the current line item.

#### **SG23** - C 1 - **GIS-MOA**

A group of segments indicating the end of the details of payment and specifying hash total amounts for control purposes.

GIS - M 1 - General indicator

This segment is used to indicate the end of the detail of payment.

MOA - C 5 - Monetary amount

This segment is used to indicate the total value level C for control purposes. The figure detailed here is simply an accumulation of the values specified in all MOA segments in level C regardless of the qualifiers used in DE 5025.

#### **Multiple Payment Order Summary Section**

CNT - C 5 - Control total

This segment is used to provide application data for message control purposes.

**SG24** - C 5 - **AUT-DTM** 

A group of segments specifying the details of any authentication (validation) procedure applied to the PAYMUL message.

AUT - M 1 - Authentication result

This segment is used to provide details of any authentication procedures which have been applied to the multiple payment order. The use of this segment is, including any algorithms and calculation procedures, dependent on bilaterally agreed conditions between the message sender and receiver.

DTM - C 1 - Date/time/period

This segment is used to provide details related to the date and where necessary, the time, of the multiple payment order validation.

UNT - M 1 - Message trailer

The UNT segment is a mandatory UN/EDIFACT segment. It must always be the last segment in the message.

The Messages

#### 5. Segments Layout

This section describes each segment used in the EANCOM® Multiple payment order message. The original EDIFACT segment layout is listed. The appropriate comments relevant to the EANCOM® subset are indicated.

#### Notes:

- 1. The segments are presented in the seguence in which they appear in the message. The segment or segment group tag is followed by the (M)andatory / (C)onditional indicator, the maximum number of occurrences and the segment description.
- Reading from left to right, in column one, the data element tags and descriptions are shown, followed by in 2. the second column the EDIFACT status (M or C), the field format, and the picture of the data elements. These first pieces of information constitute the original EDIFACT segment layout.

Following the EDIFACT information, EANCOM® specific information is provided in the third, fourth, and fifth columns. In the third column a status indicator for the use of (C)onditional EDIFACT data elements (see 2.1 through 2.3 below), in the fourth column the restricted indicator (see point 3 on the following page), and in the fifth column notes and code values used for specific data elements in the message.

- 2.1 (M)andatory data elements in EDIFACT segments retain their status in EANCOM®.
- Additionally, there are five types of status for data elements with a (C)onditional EDIFACT status, whether for 2.2 simple, component or composite data elements. These are listed below and can be identified when relevant by the following abbreviations:

by the following abbreviations.		
- REQUIRED	R	Indicates that the entity is required and must be sent.
- ADVISED	Α	Indicates that the entity is advised or recommended.
- DEPENDENT	D	Indicates that the entity must be sent in certain conditions, as defined by the relevant explanatory note.

- OPTIONAL Indicates that the entity is optional and may be sent at the discretion of the user.
- NOT USED Indicates that the entity is not used and should be omitted. Ν
- 2.3 If a composite is flagged as N, NOT USED, all data elements within that composite will have blank status indicators assigned to them.
- 3. Status indicators detailed in the fourth column which directly relate to the code values detailed in the fifth column may have two values:
  - RESTRICTED A data element marked with an asterisk (\*) in the fourth column indicates that the listed codes in column five are the only codes available for use with this data element, in this segment, in this message.
    - OPEN All data elements where coded representation of data is possible and a restricted set of code values is not indicated are open (no asterisk in fourth column). The available codes are listed in the EANCOM® Data Elements and Code Sets Directory. Code values may be given as examples or there may be a note on the format or type of code to be used.
- 4. Different colours are used for the code values in the segment details: restricted codes are in red and open codes in blue.

© Copyright GS1 - 22 -Edition 2016

#### 5. Segments Layout

Segment number: 1

UNH	- M	1 - Message header

Function:

To head, identify and specify a message.

#### Notes

- $1.\ Data\ element\ S009/0057$  is retained for upward compatibility. The use of S016 and/or S017 is encouraged in preference.
- 2. The combination of the values carried in data elements 0062 and S009 shall be used to identify uniquely the message within its group (if used) or if not used, within its interchange, for the purpose of acknowledgement.

		EDIFACT	GS1	*	Description
0062	Message reference number	M an14	M		Sender's unique message reference Sequence number of message in the interchange. DE 0062 in the UNT will have the same value. Sender generated.
S009	MESSAGE IDENTIFIER	M	M		
0065	Message type	M an6	M	*	PAYMUL = Multiple payment order message
0052	Message version number	M an3	M	*	D = Draft version/UN/EDIFACT Directory
0054	Message release number	M an3	M	*	01B = Release 2001 - B
0051	Controlling agency, coded	M an3	M	*	UN = UN/CEFACT
0057	Association assigned code	C an6	R	*	EAN003 = GS1 version control number (GS1 Permanent Code) Indicates that the message is the EANCOM version 003 of the UNSM Multiple Payment Order.
0110	Code list directory version number	C an6	0		This data element can be used to identify the codelist agreed by the interchange partners, e.g. EAN001 = EANCOM 2002 S4 codelist released on 01.12.2002 by GS1.
0113	Message type sub-function identification	C an6	N		
0068	Common access reference	C an35	N		
S010	STATUS OF THE TRANSFER	С	N		
0070	Sequence of transfers	M n2			
0073	First and last transfer	C a1			
S016	MESSAGE SUBSET IDENTIFICATION	С	N		
0115	Message subset identification	M an14			
0116	Message subset version number	C an3			
0118	Message subset release number	C an3			
0051	Controlling agency, coded	C an3			
S017	MESSAGE IMPLEMENTATION GUIDELINE IDENTIFICATION	С	N		
0121	Message implementation guideline identification	M an14			
0122	Message implementation guideline version number	C an3			

© Copyright GS1 - 23 - Edition 2014

**PAYMUL** Multiple payment order message

#### **5. Segments Layout**

Segment number: 1

		EDIFACT	GS1	*	Description
0124	Message implementation guideline release number	C an3			
0051	Controlling agency, coded	C an3			
S018	SCENARIO IDENTIFICATION	С	N		
0127	Scenario identification	M an14			
0128	Scenario version number	C an3			
0130	Scenario release number	C an3			
0051	Controlling agency, coded	C an3			

#### Segment Notes:

This segment is used to head, identify and specify a message.

DE's 0065, 0052, 0054 and 0051: Indicate that the message is a UNSM Multiple Payment Order message based on the D.01B directory under the control of the United Nations.

#### Example:

UNH+ME0000001+PAYMUL:D:01B:UN:EAN003'

© Copyright GS1 - 24 - Edition 2014

**PAYMUL** Multiple payment order message

## 5. Segments Layout

Segment number: 2

BGM - M 1 - Beginning of message								
Function:								
To indicate the type and function of a message and to transmit the identifying number.								
		EDIFACT	GS1	*	Description			
C002	DOCUMENT/MESSAGE NAME	С	R					
1001	Document name code	C an3	R	*	452 = Multiple payment order			
1131	Code list identification code	C an17	N					
3055	Code list responsible agency code	C an3	N					
1000	Document name	C an35	N					
C106	DOCUMENT/MESSAGE IDENTIFICATION	С	R					
1004	Document identifier	C an35	R		Multiple payment order number assigned by the document sender.  The multiple payment order number will be passed to the party ordering the payment on the debit advice or in the statement for the transaction for reconciliation purposes together with the reference number provided in group 4.  For the cancellation of a previously sent Multiple Payment Order message the FINCAN message should be used.  For global unique identification of documents Global Document Type Identifier (GDTI) is available.			
1056	Version identifier	C an9	N					
1060	Revision identifier	C an6	N					
1225	Message function code	C an3	R	*	7 = Duplicate 9 = Original The message function coded, is a critical data element in this segment. It applies to all data indicated in the message. The following definitions apply for the restricted codes: 7 = Duplicate - The message is a duplicate of a previously generated Multiple payment order			

Segment Notes:

All references other than the document number DE 1004 should be put in the RFF segment.

C an..3

Example:

4343

BGM+452+233851+9'

Response type code

© Copyright GS1 - 25 - Edition 2014

 $\mathbf{N}$ 

9 = Original - The original transmission of a Multiple

payment order.

**PAYMUL** Multiple payment order message

#### 5. Segments Layout

Segment number: 3

DTM	- M	1 - Date/time/period
Function:		

runction.

To specify date, and/or time, or period.

	<u> </u>			_	
		EDIFACT	GS1	*	Description
C507	DATE/TIME/PERIOD	M	M		
2005	Date or time or period function code qualifier	M an3	M	*	137 = Document/message date/time
2380	Date or time or period value	C an35	R		
2379	Date or time or period format code	C an3	R		102 = CCYYMMDD

Segment Notes:

This segment is used to specify the date on which the Multiple Payment Order message was created. DE 2005: Identification of the 'Document/message date/time' (code value 137) is mandatory in an EANCOM message.

Example:

DTM+137:20020112:102'

© Copyright GS1 - 26 - Edition 2014

- C

1 - Business function

#### **5. Segments Layout**

Segment number: 4

BUS

Functio	Function:						
To provide information related to the processing and purpose of a financial message.							
		EDIFACT	GS1	*	Description		
C521	BUSINESS FUNCTION	С	N				
4027	Business function type code qualifier	M an3					
4025	Business function code	M an3					
1131	Code list identification code	C an17					
3055	Code list responsible agency code	C an3					
4022	Business description	C an70					
3279	Geographic area code	C an3	R	*	DO = Domestic IN = International YC4 = European (SWIFT Code)		
4487	Financial transaction type code	C an3	N				
C551	BANK OPERATION	С	N				
4383	Bank operation code	M an3					

## Segment Notes:

code

This segment is used to indicate whether all of the payments contained in the message are Domestic, European, or International.

N

C an..17

C an..3

C an..3

Example:

1131

3055

4463

Code list identification code

Code list responsible agency

Intra-company payment

indicator code

BUS++DO'

© Copyright GS1 - 27 - Edition 2014

PAYMUL Multiple payment order message

#### 5. Segments Layout

Segment number: 5

SG2 - C 5 - FII

FII - M 1 - Financial institution information

Function:

To identify an account and a related financial institution.

		EDIFACT	GS1	*	Description
3035	Party function code qualifier	M an3	M	*	MR = Message recipient
C078	ACCOUNT HOLDER IDENTIFICATION	С	N		
3194	Account holder identifier	C an35			
3192	Account holder name	C an35			
3192	Account holder name	C an35			
6345	Currency identification code	C an3			
C088	INSTITUTION IDENTIFICATION	С	R		
3433	Institution name code	C an11	A		
1131	Code list identification code	C an17	О		25 = Bank identification
3055	Code list responsible agency code	C an3	D		5 = ISO (International Organization for Standardization)
3434	Institution branch identifier	C an17	o		
1131	Code list identification code	C an17	o		
3055	Code list responsible agency code	C an3	D		
3432	Institution name	C an70	O		
3436	Institution branch location name	C an70	O		
3207	Country name code	C an3	0		ISO 3166 two alpha code

#### Segment Notes:

This segment is used to identify the receiving financial institution of the multiple payment order message. The preferred way to identify a bank and its branch is in machine readable format using data elements 3433 and 3434. When using C088 it is recommended that if data element 3433 is not used that 3432 be used, and that when data element 3434 is not used that data element 3436 be used.

#### Example:

FII+MR++KREDBEBB:25:5'

The bank receiving the multiple payment order message is identified using the bank identification code KREDBEBB (which is maintained by ISO).

© Copyright GS1 - 28 - Edition 2014

**PAYMUL** Multiple payment order message

## **5. Segments Layout**

Segment number: 6

**SG3** - C 3 - NAD

**NAD** - M 1 - Name and address

Function:

To specify the name/address and their related function, either by C082 only and/or unstructured by C058 or structured by C080 thru 3207.

		EDIFACT	GS1	*	Description
3035	Party function code qualifier	M an3	M	*	MS = Document/message issuer/sender
C082	PARTY IDENTIFICATION DETAILS	С	A		
3039	Party identifier	M an35	M		For identification of parties it is recommended to use GLN - Format n13.
1131	Code list identification code	C an17	0		
3055	Code list responsible agency code	C an3	R	*	9 = GS1
C058	NAME AND ADDRESS	С	О		This composite may only be used to fulfill the requirements of directive 2003/58/EC, article 4.
3124	Name and address description	M an35	M		
3124	Name and address description	C an35	0		
3124	Name and address description	C an35	0		
3124	Name and address description	C an35	0		
3124	Name and address description	C an35	0		
C080	PARTY NAME	С	D		
3036	Party name	M an35	M		Party name in clear text.
3036	Party name	C an35	0		
3036	Party name	C an35	0		
3036	Party name	C an35	0		
3036	Party name	C an35	0		
3045	Party name format code	C an3	0		
C059	STREET	C	D		
3042	Street and number or post office box identifier	M an35	M		Building Name/Number and Street Name
3042	Street and number or post office box identifier	C an35	O		
3042	Street and number or post office box identifier	C an35	O		
3042	Street and number or post office box identifier	C an35	О		
3164	City name	C an35	D		City/Town name, clear text
C819	COUNTRY SUB-ENTITY DETAILS	С	D		
3229	Country sub-entity name code	C an9	0		
1131	Code list identification code	C an17	0	Ì	
3055	Code list responsible agency code	C an3	О		

PAYMUL Multiple payment order message

#### 5. Segments Layout

Segment number: 6

		EDIFACT	GS1	*	Description
3228	Country sub-entity name	C an70	O		County/State, clear text.
3251	Postal identification code	C an17	D		Postal code
3207	Country name code	C an3	D		ISO 3166 two alpha code

#### Segment Notes:

This segment is used to identify the sender of the multiple payment order message.

Example:

NAD+MS+5422331123459::9'

Dependency Notes:

The following composites and data elements are only used when a coded name and address can not be used.

The affected composites and data elements are as follows;

C080 - C059 - 3164 - C819 - 3251 - 3207

PAYMUL Multiple payment order message

#### 5. Segments Layout

Segment number: 7

SG4 - M 9999 - LIN-DTM-RFF-BUS-FCA-SG5-SG6-SG7-SG8-SG9-SG10-SG11

LIN - M 1 - Line item

Function:

To identify a line item and configuration.

		EDIFACT	GS1	*	Description
1082	Line item identifier	C an6	R		Application generated number of the count of the lines in the multiple payment order.
1229	Action request/notification description code	C an3	N		
C212	ITEM NUMBER IDENTIFICATION	С	N		
7140	Item identifier	C an35			
7143	Item type identification code	C an3			
1131	Code list identification code	C an17			
3055	Code list responsible agency code	C an3			
C829	SUB-LINE INFORMATION	С	N		
5495	Sub-line indicator code	C an3			
1082	Line item identifier	C an6			
1222	Configuration level number	C n2	N		
7083	Configuration operation code	C an3	N		

#### Segment Notes:

This segment is used to identify a line within the multiple payment order by means of a incrementing unique line number

If Global Trade Item Numbers are available it is mandatory to use GTIN within the LIN segment.

Example:

LIN+1'

© Copyright GS1 - 31 - Edition 2014

PAYMUL Multiple payment order message

## 5. Segments Layout

Segment number: 8

 SG4
 - M
 9999 - LIN-DTM-RFF-BUS-FCA-SG5-SG6-SG7-SG8-SG9-SG10-SG11

 DTM
 - C
 1 - Date/time/period

Function:

To specify date, and/or time, or period.

		EDIFACT	GS1	*	Description
C507	DATE/TIME/PERIOD	M	M		
2005	Date or time or period function code qualifier	M an3	M	*	203 = Execution date/time, requested
2380	Date or time or period value	C an35	R		
2379	Date or time or period format code	C an3	R		102 = CCYYMMDD

#### Segment Notes:

This segment is used to specify the requested execution date for the debit instruction contained in the multiple payment order.

Example:

DTM+203:20020112:102'

© Copyright GS1 - 32 - Edition 2014

PAYMUL Multiple payment order message

#### 5. Segments Layout

Segment number: 9

SG4	- M	9999 - LIN-DTM-RFF-BUS-FCA-SG5-SG6-SG7-SG8-SG9-SG10-SG11
RFF	- C	2 - Reference

#### Function:

To specify a reference.

		EDIFACT	GS1	*	Description
C506	REFERENCE	M	M		
1153	Reference code qualifier	M an3	M		AEK = Payment order number  Code value 'AEK' is issued by the ordering customer to identify the debit entry and is used in subsequent messages in the payment chain.
1154	Reference identifier	C an70	R		
1156	Document line identifier	C an6	N		
4000	Reference version identifier	C an35	N		
1060	Revision identifier	C an6	N		

#### Segment Notes:

This segment is used to identify the reference number of the debit instruction. This number, along with the message number detailed in data element 1004 in the BGM segment, are passed back to the ordering customer in the debit advice (and multiple debit advice), banking status, and financial messages.

#### Example:

RFF+AEK:877212'

© Copyright GS1 - 33 - Edition 2014

#### 5. Segments Layout

Segment number: 10

SG4 - M 9999 - LIN-DTM-RFF-BUS-FCA-SG5-SG6-SG7-SG8-SG9-SG10-SG11
BUS - C 1 - Business function

#### Function:

To provide information related to the processing and purpose of a financial message.

		EDIFACT	GS1	*	Description
C521	BUSINESS FUNCTION	С	0		
4027	Business function type code qualifier	M an3	M	*	1 = Underlying business function
4025	Business function code	M an3	M		COM = Commission COS = Costs GDS = Purchase and sale of goods INT = Interest NET = Netting PEN = Pension TAX = Tax payment AAN = Business expenses
1131	Code list identification code	C an17	O		
3055	Code list responsible agency code	C an3	D	*	9 = GS1
4022	Business description	C an70	O		
3279	Geographic area code	C an3	R	*	DO = Domestic IN = International YC4 = European (SWIFT Code)
4487	Financial transaction type code	C an3	O	*	<ul><li>1 = Clean payment</li><li>4 = Documentary payment</li></ul>
C551	BANK OPERATION	С	N		
4383	Bank operation code	M an3			
1131	Code list identification code	C an17			
3055	Code list responsible agency code	C an3			
4463	Intra-company payment indicator code	C an3	O	*	1 = Intra-company payment

#### Segment Notes:

This segment is used to identify the characteristics of the payment orders detailed in level C of the message. The contents of this segment will be transferred unchanged to the beneficiary of the multiple payment order. When this segment is not used the message defaults to a non-intra company domestic clean payment.

## Example:

BUS+1:GDS+IN'

The multiple payment order relates to a clean international payment for the purchase/sale of goods.

#### 5. Segments Layout

Segment number: 11

**SG4** - M 9999 - LIN-DTM-RFF-BUS-FCA-SG5-SG6-SG7-SG8-SG9-SG10-SG11

FCA - C 1 - Financial charges allocation

Function:

Description of allocation of charges.

		EDIFACT	GS1	*	Description
4471	Settlement means code	M an3	M	*	13 = All charges borne by payee 14 = Each pay own cost 15 = All charges borne by payor When using code value '15' in this data element it is not recommended that C878 be used.
C878	CHARGE/ALLOWANCE ACCOUNT	С	D		Composite data element C878 should only be provided if the account number against which charges are to be allocated are different to the ordering customers account (debit account) number.
3434	Institution branch identifier	M an17	M		
1131	Code list identification code	C an17	0		25 = Bank identification 154 = Bank branch sorting identification
3055	Code list responsible agency code	C an3	D		5 = ISO (International Organization for Standardization)
3194	Account holder identifier	C an35	O		If this data element is not used the primary account (i.e. the ordered bank account) specified in the FII segment should be used.
6345	Currency identification code	C an3	О		ISO 4217 three alpha

Segment Notes:

This segment is used to identify the party on which any charges are allocated and the account (of the ordering customer) to which the charges should be directed.

Example:

FCA+15'

© Copyright GS1 - 35 - Edition 2014

PAYMUL Multiple payment order message

## 5. Segments Layout

Segment number: 12

SG4	- M	9999 - LIN-DTM-RFF-BUS-FCA-SG5-SG6-SG7-SG8-SG9-SG10-SG11
SG5	- C	1 - MOA-CUX-DTM-RFF
MOA	- M	1 - Monetary amount

Function:

To specify a monetary amount.

		EDIFACT	GS1	*	Description
C516	MONETARY AMOUNT	M	M		
5025	Monetary amount type code qualifier	M an3	M	*	9 = Amount due/amount payable 57 = Equivalent amount When code 57 (equivalent amount) is used in this data element it is used to instruct a bank to debit an account by a specified amount of the account currency and to credit the beneficiary's account by an equivalent amount in a currency specified in the CUX segment.
5004	Monetary amount	C n35	R		
6345	Currency identification code	C an3	A		ISO 4217 three alpha code
6343	Currency type code qualifier	C an3	N		
4405	Status description code	C an3	N		

Segment Notes:

This segment is used to specify the payment amount for the debit instruction.

Example:

MOA+9:50000:EUR'

Segment number: 13

SG4	- M	9999 - LIN-DTM-RFF-BUS-FCA-SG5-SG6-SG7-SG8-SG9-SG10-SG11
SG5	- C	1 - MOA-CUX-DTM-RFF
CUX	- C	1 - Currencies

#### Function:

To specify currencies used in the transaction and relevant details for the rate of exchange.

		EDIFACT	GS1	*	Description
C504	CURRENCY DETAILS	С	R		
6347	Currency usage code qualifier	M an3	an3 <b>M</b> *		2 = Reference currency Reference currency = Debit currency Target currency = Credit currency
6345	Currency identification code	C an3	R		ISO 4217 three alpha
6343	Currency type code qualifier	C an3	N		
6348	Currency rate value	C n4	D		
C504	CURRENCY DETAILS	С	D		The second occurrence of this composite is only used if a target currency is being specified.
6347	Currency usage code qualifier	M an3	M	*	3 = Target currency
6345	Currency identification code	C an3	R		ISO 4217 three alpha
6343	Currency type code qualifier	C an3	N		
6348	Currency rate value	C n4	D		
5402	Currency exchange rate	C n12	D		The rate of exchange which applies to the currency. The rate of exchange is only used if a target currency has been identified in the second occurrence of C504.
6341	Exchange rate currency market identifier	C an3	N		

#### Segment Notes:

This segment is used to specify the currency of the monetary amount detailed in the previous MOA segment. The CUX segment is only used if code 57 (Equivalent amount) has been used in data element 5025 of the previous MOA segment. The currency information is required only by the ordering customer and its bank. When specifying the Reference and Target currencies for international trade, one occurrence of CUX is all that is required. The reference currency is identified in the first occurrence of composite C504, with the target currency specified in the second occurrence of C504. The rate of exchange between the two is detailed in DE 5402. The general rule for calculating the rate of exchange is as follows;

### Example:

CUX+2:EUR+3:USD+0.90243'

Reference Currency multiplied by Rate = Target Currency.

#### Dependency Notes:

6348: These data elements are only used when a rate of exchange is provided in data element 5402. When a rate of exchange is provided then at least one currency rate base must be specified.

© Copyright GS1 - 37 - Edition 2014

## 5. Segments Layout

Segment number: 14

SG4	- M	9999 - LIN-DTM-RFF-BUS-FCA-SG5-SG6-SG7-SG8-SG9-SG10-SG11
SG5	- C	1 - MOA-CUX-DTM-RFF
DTM	- C	2 - Date/time/period

### Function:

To specify date, and/or time, or period.

		EDIFACT	GS1	*	Description
C507	DATE/TIME/PERIOD	M	M		
2005	Date or time or period function code qualifier	M an3	M	*	134 = Rate of exchange date/time 171 = Reference date/time
2380	Date or time or period value	C an35	R		
2379	Date or time or period format code	C an3	R		102 = CCYYMMDD

## Segment Notes:

This segment is used to specify reference and rate of exchange dates.

## Example:

DTM+134:20020525:102'

© Copyright GS1 - 38 - Edition 2014

## 5. Segments Layout

Segment number: 15

SG4	- M	9999 - LIN-DTM-RFF-BUS-FCA-SG5-SG6-SG7-SG8-SG9-SG10-SG11
SG5	- C	1 - MOA-CUX-DTM-RFF
RFF	- C	1 - Reference

#### Function:

To specify a reference.

		EDIFACT	GS1	*	Description
C506	REFERENCE	M	M		
1153	Reference code qualifier	M an3	M	*	ACX = Banker's acceptance ADB = Matured certificate of deposit ADC = Loan FX = Foreign exchange contract number
1154	Reference identifier	C an70	R		
1156	Document line identifier	C an6	N		
4000	Reference version identifier	C an35	N		
1060	Revision identifier	C an6	N		

### Segment Notes:

This segment is used to provide references to other transactions negotiated between the ordering customer and the ordered bank which will be used to finance the multiple payment order, e.g. a separate foreign exchange deal.

#### Example:

RFF+ADC:6842'

© Copyright GS1 - 39 - Edition 2014

Segment number: 16

SG4	- M	9999 - LIN-DTM-RFF-BUS-FCA-SG5-SG6-SG7-SG8-SG9-SG10-SG11
SG6	- M	2 - FII
FII	- M	1 - Financial institution information

#### Function:

To identify an account and a related financial institution.

		EDIFACT	GS1	*	Description
3035	Party function code qualifier	M an3	M	*	OR = Ordered bank
C078	ACCOUNT HOLDER IDENTIFICATION	С	R		
3194	Account holder identifier	C an35	R		Account number to be debited.
3192	Account holder name	C an35	0		
3192	Account holder name	C an35	O		
6345	Currency identification code	C an3	0		ISO 4217 three alpha
C088	INSTITUTION IDENTIFICATION	С	D		In some countries it is possible to identify within the account number the institution name and branch.  Where this is possible the composite C088 will not be required. For international transactions it is recommended that the need for composite C088 should be checked before sending the message.
3433	Institution name code	C an11	A		
1131	Code list identification code	C an17	0		25 = Bank identification
3055	Code list responsible agency code	C an3	D		5 = ISO (International Organization for Standardization)
3434	Institution branch identifier	C an17	0		
1131	Code list identification code	C an17	O		
3055	Code list responsible agency code	C an3	D		
3432	Institution name	C an70	0		
3436	Institution branch location name	C an70	O		
3207	Country name code	C an3	O		ISO 3166 two alpha code

## Segment Notes:

This segment is used to identify the financial institution and account information related to the ordering customer (payor) for the debit instruction.

The preferred way to identify a bank and its branch is in machine readable format using data elements 3433 and 3434. When using C088 it is recommended that if data element 3433 is not used that 3432 be used, and that when data element 3434 is not used that data element 3436 be used.

#### Example:

FII+OR+994-3277711:N GEISS'

The ordering customer is identified as being N Geiss with a bank account number of 994-3277711.

Segment number: 17

SG4	- M	9999 - LIN-DTM-RFF-BUS-FCA-SG5-SG6-SG7-SG8-SG9-SG10-SG11
SG7	- C	3 - NAD-CTA-COM
NAD	- M	1 - Name and address

#### Function:

To specify the name/address and their related function, either by C082 only and/or unstructured by C058 or structured by C080 thru 3207.

		EDIFACT	GS1	*	Description
3035	Party function code qualifier	M an3	M		OY = Ordering customer
C082	PARTY IDENTIFICATION DETAILS	С	A		
3039	Party identifier	M an35	M		For identification of parties it is recommended to use GLN - Format n13.
1131	Code list identification code	C an17	0		
3055	Code list responsible agency code	C an3	R	*	9 = GS1
C058	NAME AND ADDRESS	С	O		This composite may only be used to fulfill the requirements of directive 2003/58/EC, article 4.
3124	Name and address description	M an35	M		
3124	Name and address description	C an35	0		
3124	Name and address description	C an35	0		
3124	Name and address description	C an35	O		
3124	Name and address description	C an35	O		
C080	PARTY NAME	С	D		
3036	Party name	M an35	M		Party name in clear text.
3036	Party name	C an35	O		
3036	Party name	C an35	O		
3036	Party name	C an35	O		
3036	Party name	C an35	O		
3045	Party name format code	C an3	O		
C059	STREET	С	D		
3042	Street and number or post office box identifier	M an35	M		Building Name/Number and Street Name
3042	Street and number or post office box identifier	C an35	О		
3042	Street and number or post office box identifier	C an35	O		
3042	Street and number or post office box identifier	C an35	О		
3164	City name	C an35	D		City/Town name, clear text
C819	COUNTRY SUB-ENTITY DETAILS	С	D		
3229	Country sub-entity name code	C an9	0		
1131	Code list identification code	C an17	0		
3055	Code list responsible agency	C an3	О		

PAYMUL Multiple payment order message

## 5. Segments Layout

Segment number: 17

		EDIFACT	GS1	*	Description
	code				
3228	Country sub-entity name	C an70	O		County/State, clear text.
3251	Postal identification code	C an17	D		Postal code
3207	Country name code	C an3	D		ISO 3166 two alpha code

#### Segment Notes:

This segment is used to identify the ordering customer for the debit instruction.

### Example:

NAD+OY+5422331123459::9'

#### Dependency Notes:

The following composites and data elements are only used when a coded name and address can not be used.

The affected composites and data elements are as follows;

C080 - C059 - 3164 - C819 - 3251 - 3207

© Copyright GS1 - 42 - Edition 2014

**PAYMUL** Multiple payment order message

## 5. Segments Layout

Segment number: 18

SG4	- M	9999 - LIN-DTM-RFF-BUS-FCA-SG5-SG6-SG7-SG8-SG9-SG10-SG11
SG7	- C	3 - NAD-CTA-COM
CTA	- C	1 - Contact information

#### Function:

To identify a person or a department to whom communication should be directed.

		EDIFACT	GS1	*	Description
3139	Contact function code	C an3	R		IC = Information contact
C056	DEPARTMENT OR EMPLOYEE DETAILS	С	O		
3413	Department or employee name code	C an17	O		
3412	Department or employee name	C an35	О		

## Segment Notes:

This segment is used to provide contact details relevant for the party identified in the previous NAD segment.

## Example:

CTA+IC+:T. WRIGHT'

© Copyright GS1 - 43 - Edition 2014

**PAYMUL** Multiple payment order message

## 5. Segments Layout

Segment number: 19

SG4	- M	9999 - LIN-DTM-RFF-BUS-FCA-SG5-SG6-SG7-SG8-SG9-SG10-SG11
SG7	- C	3 - NAD-CTA-COM
COM	- C	5 - Communication contact

#### Function:

To identify a communication number of a department or a person to whom communication should be directed.

		EDIFACT	GS1	*	Description
C076	COMMUNICATION CONTACT	M	M		
3148	Communication address identifier	M an512	M		
3155	Communication address code qualifier	M an3	M		CA = Cable address EI = EDI EM = Electronic mail TE = Telephone AO = Uniform Resource Location (URL)

### Segment Notes:

This segment is used to provide communications details relevant to the contact identified in the CTA segment.

### Example:

COM+003212187674:FX'

© Copyright GS1 - 44 - Edition 2014

Segment number: 20

SG4	- M	9999 - LIN-DTM-RFF-BUS-FCA-SG5-SG6-SG7-SG8-SG9-SG10-SG11
SG8	- C	1 - INP-FTX-DTM
INP	- M	1 - Parties and instruction

#### Function:

To specify parties to an instruction, the instruction, or both.

		EDIFACT	GS1	*	Description
C849	PARTIES TO INSTRUCTION	С	A		
3301	Enacting party identifier	M an35	М		3 = Beneficiary's bank YC7 = Ordered bank (SWIFT Code)
3285	Instruction receiving party identifier	C an35	O		4 = Beneficiary 5 = Contact party 1 YC5 = Ordered bank (SWIFT Code)
C522	INSTRUCTION	С	О		
4403	Instruction type code qualifier	M an3	M		1 = Action required
4401	Instruction description code	C an3	0		AD = Advise AP = Advise by phone AJ = Advise by fax (SWIFT Code) EX = Expedite
1131	Code list identification code	C an17	O		
3055	Code list responsible agency code	C an3	D		
4400	Instruction description	C an35	N		
C850	STATUS OF INSTRUCTION	С	N		
4405	Status description code	M an3			
3036	Party name	C an35			
1229	Action request/notification description code	C an3	N		

## Segment Notes:

This segment is used to identify the party who must carry out an instruction from the ordering customer, and the party to whom the instruction is intended.

DE's 3301 and 3285: As these data elements are being used to provide coded information it is recommended that their format and length be restricted to an..3.

#### Example:

INP+3:4+1:AP'

© Copyright GS1 - 45 - Edition 2014

Segment number: 21

SG4	- M	9999 - LIN-DTM-RFF-BUS-FCA-SG5-SG6-SG7-SG8-SG9-SG10-SG11
SG8	- C	1 - INP-FTX-DTM
FTX	- C	1 - Free text

#### Function:

To provide free form or coded text information.

		EDIFACT	GS1	*	Description
4451	Text subject code qualifier	M an3	M		AAG = Party instructions
4453	Free text function code	C an3	N		
C107	TEXT REFERENCE	С	D		This composite is only used when trading partners have agreed to use mutually defined code values.
4441	Free text value code	M an17	M		Coded reference to standard text between partners.
1131	Code list identification code	C an17	O		
3055	Code list responsible agency code	C an3	D		86 = Assigned by party originating the message
C108	TEXT LITERAL	С	D		This composite is only used if coded text can not be used.
4440	Free text value	M an512	M		
4440	Free text value	C an512	0		
4440	Free text value	C an512	O		
4440	Free text value	C an512	O		
4440	Free text value	C an512	0		
3453	Language name code	C an3	D		ISO 639 two alpha code. This data element is only used when non coded free text has been provided in data element C108.
4447	Free text format code	C an3	N		

#### Segment Notes:

This segment is used to provide additional coded or free text instructions to those provided in the INP segment. Use of this segment in free form is not recommended since in most cases it inhibits automatic processing of the multiple payment order. Coded references to standard texts is an available functionality which enables automatic processing and reduces transmission and processing overheads. Standard texts should be mutually defined among trading partners and can be used to cover legal and other requirements.

#### Example:

FTX+AAG+++IF INSUFFICIENT FUNDS IN NUMBER 1 ACCOUNT USE NUMBER 2'

**PAYMUL** Multiple payment order message

## 5. Segments Layout

Segment number: 22

SG4	- M	9999 - LIN-DTM-RFF-BUS-FCA-SG5-SG6-SG7-SG8-SG9-SG10-SG11	
SG8	- C	1 - INP-FTX-DTM	
DTM	- C	2 - Date/time/period	

#### Function:

To specify date, and/or time, or period.

		EDIFACT	GS1	*	Description
C507	DATE/TIME/PERIOD	M	M		
2005	Date or time or period function code qualifier	M an3	M	*	174 = Advise after date/time 175 = Advise before date/time 177 = Advise on date/time
2380	Date or time or period value	C an35	R		
2379	Date or time or period format code	C an3	R		102 = CCYYMMDD

## Segment Notes:

This segment is used to specify the earliest and latest dates by which the instructions must be carried out.

### Example:

DTM+175:200206171000:203'

Advise before 10am on the 17th of June 2002.

© Copyright GS1 - 47 - Edition 2014

Segment number: 23

SG4	- M	9999 - LIN-DTM-RFF-BUS-FCA-SG5-SG6-SG7-SG8-SG9-SG10-SG11
SG9	- C	10 - GIS-MOA-LOC-NAD-RCS-FTX
GIS	- M	1 - General indicator

#### Function:

To transmit a processing indicator.

#### Notes:

1. This segment will be removed effective with directory D.02B.

		EDIFACT	GS1	*	Description
C529	PROCESSING INDICATOR	M	M		
7365	Processing indicator description code	M an3	M	*	10 = Declaration requested 37 = Complete information
1131	Code list identification code	C an17	N		
3055	Code list responsible agency code	C an3	N		
7187	Process type description code	C an17	0		

## Segment Notes:

This segment is used to indicate that the information contained in the following segments will be passed on to and processed by the central and regulatory party identified in the NAD segment.

Note: The use of this segment group is subject to national regulations stipulated by regulatory authorities, e.g. Central Bank.

Example:

GIS+10'

© Copyright GS1 - 48 - Edition 2014

## 5. Segments Layout

Segment number: 24

SG4	- M	9999 - LIN-DTM-RFF-BUS-FCA-SG5-SG6-SG7-SG8-SG9-SG10-SG11
SG9	- C	10 - GIS-MOA-LOC-NAD-RCS-FTX
MOA	- C	1 - Monetary amount

#### Function:

To specify a monetary amount.

		EDIFACT	GS1	*	Description
C516	MONETARY AMOUNT	M	M		
5025	Monetary amount type code qualifier	M an3	M		139 = Total payment amount
5004	Monetary amount	C n35	R		
6345	Currency identification code	C an3	O		ISO 4217 three alpha code
6343	Currency type code qualifier	C an3	0		11 = Payment currency
4405	Status description code	C an3	N		

### Segment Notes:

This segment is used to specify monetary amounts which must be reported to the regulatory party identified in the NAD segment.

## Example:

MOA+139:125000:EUR:11'

© Copyright GS1 - 49 - Edition 2014

Segment number: 25

SG4	- M	9999 - LIN-DTM-RFF-BUS-FCA-SG5-SG6-SG7-SG8-SG9-SG10-SG11
SG9	- C	10 - GIS-MOA-LOC-NAD-RCS-FTX
LOC	- C	2 - Place/location identification

#### Function:

To identify a place or a location and/or related locations.

		EDIFACT	GS1	*	Description
3227	Location function code qualifier	M an3	М		27 = Country of origin 28 = Country of destination of goods 39 = Country of production 40 = Country of trading
C517	LOCATION IDENTIFICATION	С	A		
3225	Location name code	C an25	A		For country identification see ISO 3166 two alpha code, DE 3207.
1131	Code list identification code	C an17	0		
3055	Code list responsible agency code	C an3	D		5 = ISO (International Organization for Standardization) 9 = GS1 DE 3055 must be used if DE 3225 is used and does not contain an UN/LOCODE.
3224	Location name	C an256	0		
C519	RELATED LOCATION ONE IDENTIFICATION	С	N		
3223	First related location name code	C an25			
1131	Code list identification code	C an17			
3055	Code list responsible agency code	C an3			
3222	First related location name	C an70			
C553	RELATED LOCATION TWO IDENTIFICATION	С	N		
3233	Second related location name code	C an25			
1131	Code list identification code	C an17			
3055	Code list responsible agency code	C an3			
3232	Second related location name	C an70			
5479	Relation code	C an3	N		

## Segment Notes:

This segment is used to indicate any locations relevant to the regulatory party identified in the NAD segment.

Example:

LOC+39+BE::5'

Goods were produced in Belgium.

Segment number: 26

SG4	- M	9999 - LIN-DTM-RFF-BUS-FCA-SG5-SG6-SG7-SG8-SG9-SG10-SG11	
SG9	- C	10 - GIS-MOA-LOC-NAD-RCS-FTX	
NAD	- C	1 - Name and address	

#### Function:

To specify the name/address and their related function, either by C082 only and/or unstructured by C058 or structured by C080 thru 3207.

		EDIFACT	GS1	*	Description
3035	Party function code qualifier	M an3	M	*	RA = Central bank or regulatory authority
C082	PARTY IDENTIFICATION DETAILS	С	A		
3039	Party identifier	M an35	M		For identification of parties it is recommended to use GLN - Format n13.
1131	Code list identification code	C an17	O		
3055	Code list responsible agency code	C an3	R	*	9 = GS1
C058	NAME AND ADDRESS	С	О		This composite may only be used to fulfill the requirements of directive 2003/58/EC, article 4.
3124	Name and address description	M an35	M		
3124	Name and address description	C an35	0		
3124	Name and address description	C an35	0		
3124	Name and address description	C an35	0		
3124	Name and address description	C an35	0		
C080	PARTY NAME	С	D		
3036	Party name	M an35	M		Party name in clear text.
3036	Party name	C an35	0		
3036	Party name	C an35	0		
3036	Party name	C an35	0		
3036	Party name	C an35	0		
3045	Party name format code	C an3	0		
C059	STREET	С	D		
3042	Street and number or post office box identifier	M an35	M		Building Name/Number and Street
3042	Street and number or post office box identifier	C an35	O		Name and/or P.O. Box.
3042	Street and number or post office box identifier	C an35	O		
3042	Street and number or post office box identifier	C an35	О		
3164	City name	C an35	D		City/town name, clear text.
C819	COUNTRY SUB-ENTITY DETAILS	С	D		
3229	Country sub-entity name code	C an9	0		
1131	Code list identification code	C an17	0		
3055	Code list responsible agency	C an3	O		

## 5. Segments Layout

Segment number: 26

		EDIFACT	GS1	*	Description
	code				
3228	Country sub-entity name	C an70	O		County/State, clear text.
3251	Postal identification code	C an17	D		Postal code.
3207	Country name code	C an3	D		ISO 3166 two alpha code

### Segment Notes:

This segment is used to identify the central and regulatory authority specifying the regulatory information detailed in the GIS and FTX segments.

### Example:

NAD+RA+5422331123459::9'

### Dependency Notes:

The following composites and data elements are only used when a coded name and address can not be used.

The affected composites and data elements are as follows;

C080 - C059 - 3164 - C819 - 3251 - 3207

© Copyright GS1 - 52 - Edition 2014

## 5. Segments Layout

Segment number: 27

SG4	- M	9999 - LIN-DTM-RFF-BUS-FCA-SG5-SG6-SG7-SG8-SG9-SG10-SG11
SG9	- C	10 - GIS-MOA-LOC-NAD-RCS-FTX
RCS	- C	1 - Requirements and conditions

#### Function:

To specify sector/subject requirements and conditions.

		EDIFACT	GS1	*	Description
7293	Sector area identification code qualifier	M an3	M	*	25 = Banking sector
C550	REQUIREMENT/CONDITION IDENTIFICATION	С	A	A	
7295	Requirement or condition description identifier	M an17	element it is recommended that nationally agreed codes be formulated to identify the requirements at		
1131	Code list identification code	C an17	О		
3055	Code list responsible agency code	C an3	D		86 = Assigned by party originating the message
7294	Requirement or condition description	C an35	O		
1229	Action request/notification description code	C an3	N		
3207	Country name code	C an3	N		

### Segment Notes:

This segment is used to indicate any requirements and conditions related to the transaction which is being reported to the regulatory authorities.

### Example:

RCS+25+AB1::86'

Code assigned by the message sender indicating that the requirements and conditions relate to regulatory requirements to report the payment of amount in excess of a certain amount.

© Copyright GS1 - 53 - Edition 2014

Segment number: 28

SG4	- M	9999 - LIN-DTM-RFF-BUS-FCA-SG5-SG6-SG7-SG8-SG9-SG10-SG11
SG9	- C	10 - GIS-MOA-LOC-NAD-RCS-FTX
FTX	- C	10 - Free text

#### Function:

To provide free form or coded text information.

		EDIFACT	GS1	*	Description
4451	Text subject code qualifier	M an3	M	*	REG = Regulatory information
4453	Free text function code	C an3	N		
C107	TEXT REFERENCE	С	D		This composite is only used when trading partners have agreed to use mutually defined code values.
4441	Free text value code	M an17	M		A code identifying standard text agreed between partners.
1131	Code list identification code	C an17	0		
3055	Code list responsible agency code	C an3	D		
C108	TEXT LITERAL	С	D		This composite is only used if coded text can not be used.
4440	Free text value	M an512	M		
4440	Free text value	C an512	0		
4440	Free text value	C an512	О		
4440	Free text value	C an512	О		
4440	Free text value	C an512	0		
3453	Language name code	C an3	D		ISO 639 two alpha code. This data element is only used when non coded free text has been provided in data element C108.
4447	Free text format code	C an3	N		

### Segment Notes:

This segment is used to provide free or coded text information required by the regulatory authorities. The form and content of this segment is dependent upon the central bank or regulatory authority's requirements. Use of this segment in free form is not recommended since in most cases it inhibits automatic processing of the multiple payment order. Coded references to standard texts is an available functionality which enables automatic processing and reduces transmission and processing overheads. Standard texts should be mutually defined among trading partners and can be used to cover legal and other requirements.

#### Example:

FTX+REG+++SUBJECT TO EUROPEAN CENTRAL BANK REGULATIONS'

## 5. Segments Layout

Segment number: 29

 SG4
 - M
 9999 - LIN-DTM-RFF-BUS-FCA-SG5-SG6-SG7-SG8-SG9-SG10-SG11

 SG10
 - C
 1 - PRC-FTX

PRC - M 1 - Process identification

Function:

To identify a process.

		EDIFACT	GS1	*	Description
C242	PROCESS TYPE AND DESCRIPTION	С	R		
7187	Process type description code	M an17	M	*	11 = Processing of unstructured information The information following this segment is presented in an unstructured format using the following FTX segment.
1131	Code list identification code	C an17	N		
3055	Code list responsible agency code	C an3	N		
7186	Process type description	C an35	N		
7186	Process type description	C an35	N		
C830	PROCESS IDENTIFICATION DETAILS	С	N		
7191	Process description code	C an17			
1131	Code list identification code	C an17			
3055	Code list responsible agency code	C an3			
7190	Process description	C an70			

Segment Notes:

This segment is used to provide processing information for each beneficiary of the debit instructions.

Example:

PRC+11'

© Copyright GS1 - 55 - Edition 2014

Segment number: 30

SG4	- M	9999 - LIN-DTM-RFF-BUS-FCA-SG5-SG6-SG7-SG8-SG9-SG10-SG11
SG10	- C	1 - PRC-FTX
FTX	- M	1 - Free text

#### Function:

To provide free form or coded text information.

		EDIFACT	GS1	*	Description
4451	Text subject code qualifier	M an3	M		PMD = Payment detail/remittance information
4453	Free text function code	C an3	N		
C107	TEXT REFERENCE	С	D		This composite is only used when trading partners have agreed to use mutually defined code values.
4441	Free text value code	M an17	M		A code identifying standard text agreed between trading partners.
1131	Code list identification code	C an17	O		
3055	Code list responsible agency code	C an3	D		
C108	TEXT LITERAL	С	D		This composite is only used if coded text can not be used.
4440	Free text value	M an512	M		
4440	Free text value	C an512	0		
4440	Free text value	C an512	0		
4440	Free text value	C an512	0		
4440	Free text value	C an512	0		
3453	Language name code	C an3	D		ISO 639 two alpha code. This data element is only used when non coded free text has been provided in data element C108.
4447	Free text format code	C an3	N		

### Segment Notes:

This segment is used to provide free or coded text information related to the processing of the payment. Use of this segment in free form is not recommended since in most cases it inhibits automatic processing of the multiple payment order. Coded references to standard texts is an available functionality which enables automatic processing and reduces transmission and processing overheads. Standard texts should be mutually defined among trading partners and can be used to cover legal and other requirements.

## Example:

FTX+PMD+++SALARY JAN 1995'

## 5. Segments Layout

Segment number: 31

SG4	- M	9999 - LIN-DTM-RFF-BUS-FCA-SG5-SG6-SG7-SG8-SG9-SG10-SG11
SG11	- M	99999 - SEQ-MOA-DTM-RFF-PAI-FCA-SG12-SG13-SG14-SG15-SG16
SEQ	- M	1 - Sequence details

#### Function:

To provide details relating to the sequence.

		EDIFACT	GS1	*	Description
1229	Action request/notification description code	C an3	N		
C286	SEQUENCE INFORMATION	С	R		
1050	Sequence position identifier	Man10	M		
1159	Sequence identifier source code	C an3	N		
1131	Code list identification code	C an17	N		
3055	Code list responsible agency code	C an3	N		

#### Segment Notes:

This segment is used to identify the start of the credit side of the transaction (level C) by means of a sequence number within the current line number. The sequence number should be reset to one for each occurrence of a new line number (in LIN segment).

### Example:

SEQ++1'

# 5. Segments Layout

Segment number: 32

SG4	- M	9999 - LIN-DTM-RFF-BUS-FCA-SG5-SG6-SG7-SG8-SG9-SG10-SG11
SG11	- M	99999 - SEQ-MOA-DTM-RFF-PAI-FCA-SG12-SG13-SG14-SG15-SG16
MOA	- M	1 - Monetary amount

#### Function:

To specify a monetary amount.

		EDIFACT	GS1	*	Description
C516	MONETARY AMOUNT	M	M		
5025	Monetary amount type code qualifier	M an3	M	*	9 = Amount due/amount payable 57 = Equivalent amount
5004	Monetary amount	C n35	R		
6345	Currency identification code	C an3	A		ISO 4217 three alpha code When code value '9' is used in data element 5025 then the currency code specified in data element 6345 must be the same as that specified in DE 6345 of the MOA segment in segment group 5.
6343	Currency type code qualifier	C an3	N		
4405	Status description code	C an3	N		

## Segment Notes:

This segment is used to specify the payment amount for the credit instruction.

## Example:

MOA+9:50000:EUR'

© Copyright GS1 - 58 - Edition 2014

## 5. Segments Layout

Segment number: 33

SG4	- M	9999 - LIN-DTM-RFF-BUS-FCA-SG5-SG6-SG7-SG8-SG9-SG10-SG11
SG11	- M	99999 - SEQ-MOA-DTM-RFF-PAI-FCA-SG12-SG13-SG14-SG15-SG16
DTM	- C	1 - Date/time/period

#### Function:

To specify date, and/or time, or period.

		EDIFACT	GS1	*	Description
C507	DATE/TIME/PERIOD	M	M		
2005	Date or time or period function code qualifier	M an3	M	*	140 = Payment due date 227 = Beneficiary's banks due date This code 140 identifies the date on which the funds should be made available to the beneficiary.
2380	Date or time or period value	C an35	R		
2379	Date or time or period format code	C an3	R		102 = CCYYMMDD

### Segment Notes:

This segment is used to specify dates relevant to the beneficiary's side of the credit instruction.

## Example:

DTM+227:20020115:102'

© Copyright GS1 - 59 - Edition 2014

Segment number: 34

SG4	- M	9999 - LIN-DTM-RFF-BUS-FCA-SG5-SG6-SG7-SG8-SG9-SG10-SG11
SG11	- M	99999 - SEQ-MOA-DTM-RFF-PAI-FCA-SG12-SG13-SG14-SG15-SG16
RFF	- C	3 - Reference

#### Function:

To specify a reference.

		EDIFACT	GS1	*	Description
C506	REFERENCE	M	M		
1153	Reference code qualifier	M an3	M		CR = Customer reference number PQ = Payment reference RA = Remittance advice number The code 'CR' is issued by the ordering customer for use by the banks to uniquely identify the credit transaction. This number may be quoted by the banks in subsequent messages in the payment chain. The code 'PQ' is issued by the ordering customer and passed to the beneficiary to uniquely identify the transaction for reconciliation purposes. When the code value 'RA' is used in this segment it will always relate to an external remittance advice which has been issued by the ordering party and communicated directly between two trading partners. It is recommended that only one remittance advice be specified per level C.
1154	Reference identifier	C an70	R		
1156	Document line identifier	C an6	N		
4000	Reference version identifier	C an35	N		
1060	Revision identifier	C an6	N		

## Segment Notes:

This segment is used to identify any references related to the payment order.

Should there be a requirement to cancel a payment order then the DE 1004 value from the BGM segment, the reference in group 4, and the reference in group 11 must be provided in the FINCAN message to ensure cancellation of the correct payment order.

### Example:

RFF+PQ:855144'

Segment number: 35

SG4	- M	9999 - LIN-DTM-RFF-BUS-FCA-SG5-SG6-SG7-SG8-SG9-SG10-SG11
SG11	- M	99999 - SEQ-MOA-DTM-RFF-PAI-FCA-SG12-SG13-SG14-SG15-SG16
PAI	- C	1 - Payment instructions

#### Function:

To specify the instructions for payment.

		EDIFACT	GS1	*	Description
C534	PAYMENT INSTRUCTION DETAILS	M	M		
4439	Payment conditions code	C an3	N		
4431	Payment guarantee means code	C an3	N		
4461	Payment means code	C an3	R		10 = In cash 21 = Banker's draft 23 = Bank cheque (issued by a banking or similar establishment) 26 = Local cheque 50 = Payment by postgiro  If the multiple payment order message is used to order the ordering customers bank to issue a cheque to the beneficiary then it is recommended that one of the code values '23', '26', and '50' in data element 4461 is used. The identification of the beneficiary is carried out in the NAD segment in group 13.
1131	Code list identification code	C an17	0		
3055	Code list responsible agency code	C an3	D		
4435	Payment channel code	C an3	O		2 = Air mail 4 = Telex 5 = S.W.I.F.T. 8 = Fedwire 9 = Personal (face-to-face) 11 = Registered mail

## Segment Notes:

This segment is used to specify the method of payment and the payment channel to be used. It is recommended that this segment is only used if no previous agreements are in place between trading partners, or the ordering customer/account holder and its bank.

Example: PAI+::26'

Segment number: 36

SG4	- M	9999 - LIN-DTM-RFF-BUS-FCA-SG5-SG6-SG7-SG8-SG9-SG10-SG11
SG11	- M	99999 - SEQ-MOA-DTM-RFF-PAI-FCA-SG12-SG13-SG14-SG15-SG16
FCA	- C	1 - Financial charges allocation

#### Function:

Description of allocation of charges.

		EDIFACT	GS1	*	Description
4471	Settlement means code	M an3	M	*	13 = All charges borne by payee 14 = Each pay own cost 15 = All charges borne by payor When using code value '13' in this data element it is not recommended that C878 be used.
C878	CHARGE/ALLOWANCE ACCOUNT	С	O		
3434	Institution branch identifier	M an17	M		
1131	Code list identification code	C an17	O		25 = Bank identification 154 = Bank branch sorting identification
3055	Code list responsible agency code	C an3	D		5 = ISO (International Organization for Standardization)
3194	Account holder identifier	C an35	O		If this data element is not used the primary account (i.e. the ordering bank account) specified in the FII segment (group 6) should be used.
6345	Currency identification code	C an3	О		ISO 4217 three alpha

## Segment Notes:

This segment is used to identify the basis on which any charges are allocated and the account (of the ordering customer) to which the charges should be directed.

This segment must not be used if the charge allocation details have already been provided in the FCA segment in group 4.

### Example:

FCA+15+DRESDEFF666:25:5'

© Copyright GS1 - 62 - Edition 2014

Segment number: 37

SG4	- M	9999 - LIN-DTM-RFF-BUS-FCA-SG5-SG6-SG7-SG8-SG9-SG10-SG11
SG11	- M	99999 - SEQ-MOA-DTM-RFF-PAI-FCA-SG12-SG13-SG14-SG15-SG16
SG12	- C	3 - FII
FII	- M	1 - Financial institution information

#### Function:

To identify an account and a related financial institution.

		EDIFACT	GS1	*	Description
3035	Party function code qualifier	M an3	M	*	BF = Beneficiary's bank BQ = Cheque drawn bank I1 = Intermediary bank 1 Wenn eine zwischengeschaltete Bank (I1) in diesem Datenelement identifiziert wird, dann muß die Identifikation der Bank des Begünstigten (BF) ebenso bereitgestellt werden.
C078	ACCOUNT HOLDER IDENTIFICATION	С	D		When payment is being made by cheque the account details for the beneficiary are not required.
3194	Account holder identifier	C an35	R		Beneficiary account number.
3192	Account holder name	C an35	0		
3192	Account holder name	C an35	0		
6345	Currency identification code	C an3	0		ISO 4217 three alpha
C088	INSTITUTION IDENTIFICATION	С	D		C088: In some countries it is possible to identify within the account number the institution name and branch. Where this is possible the composite C088 will not be required. For international transactions it is recommended that the need for composite C088 should be checked before sending the message.
3433	Institution name code	C an11	A		
1131	Code list identification code	C an17	0		25 = Bank identification
3055	Code list responsible agency code	C an3	D		5 = ISO (International Organization for Standardization)  If an intermediary bank (I1) is identified in this data element then the identification of the beneficiary's bank (BF) must also always be provided.
3434	Institution branch identifier	C an17	O		
1131	Code list identification code	C an17	0		
3055	Code list responsible agency code	C an3	D		If an intermediary bank (I2) is identified in this data element then the identification of the beneficiary's bank (BF) must also always be provided.
3432	Institution name	C an70	0		
3436	Institution branch location name	C an70	О		
3207	Country name code	C an3	O		ISO 3166 two alpha code

### Segment Notes:

This segment is used to identify the financial institution and account number of the beneficiary. The preferred way to identify a bank and its branch is in machine readable format using data elements 3433 and 3434. When using C088 it is recommended that if data element 3433 is not used that 3432 be used, and that when data element 3434 is not used that data element 3436 be used.

**PAYMUL** Multiple payment order message

## **5. Segments Layout**

Segment number: 37

Example:

FII+BF+994-3277711:N GEISS'

The beneficiary is identified as being N Geiss with a bank account number of 994-3277711. In this example the identity of the bank is contained in the account number.

© Copyright GS1 - 64 - Edition 2014

Segment number: 38

SG4	- M	9999 - LIN-DTM-RFF-BUS-FCA-SG5-SG6-SG7-SG8-SG9-SG10-SG11
SG11	- M	99999 - SEQ-MOA-DTM-RFF-PAI-FCA-SG12-SG13-SG14-SG15-SG16
SG13	- C	3 - NAD-CTA-COM
NAD	- M	1 - Name and address

### Function:

To specify the name/address and their related function, either by C082 only and/or unstructured by C058 or structured by C080 thru 3207.

		EDIFACT	GS1	*	Description
3035	Party function code qualifier	M an3	M		BE = Beneficiary BY = Buyer CQ = Cheque order OY = Ordering customer P1 = Contact party 1 SU = Supplier The code 'OY' is only to be used to indicate situations where the ordering customer per beneficiary is different and the ordered bank (FII group 6) is the same ordered bank for all ordering customers. If the a different ordered bank is required then the B Level of the message must be repeated.
C082	PARTY IDENTIFICATION DETAILS	С	A		
3039	Party identifier	M an35	M		For identification of parties it is recommended to use GLN - Format n13.
1131	Code list identification code	C an17	0		
3055	Code list responsible agency code	C an3	R	*	9 = GS1
C058	NAME AND ADDRESS	С	O		This composite may only be used to fulfill the requirements of directive 2003/58/EC, article 4.
3124	Name and address description	M an35	M		
3124	Name and address description	C an35	0		
3124	Name and address description	C an35	0		
3124	Name and address description	C an35	0		
3124	Name and address description	C an35	0		
C080	PARTY NAME	С	D		
3036	Party name	M an35	M		Party name in clear text.
3036	Party name	C an35	0		
3036	Party name	C an35	0		
3036	Party name	C an35	0		
3036	Party name	C an35	0		
3045	Party name format code	C an3	0		
C059	STREET	С	D		
3042	Street and number or post office box identifier	M an35	M		Building Name/Number and Street Name
3042	Street and number or post office box identifier	C an35	О		
3042	Street and number or post	C an35	O		

Segment number: 38

		EDIFACT	GS1	*	Description
	office box identifier				
3042	Street and number or post office box identifier	C an35	O		
3164	City name	C an35	D		City/Town name, clear text
C819	COUNTRY SUB-ENTITY DETAILS	С	D		
3229	Country sub-entity name code	C an9	O		
1131	Code list identification code	C an17	О		
3055	Code list responsible agency code	C an3	O		
3228	Country sub-entity name	C an70	O		County/State, clear text.
3251	Postal identification code	C an17	D		Postal code
3207	Country name code	C an3	D		ISO 3166 two alpha code

### Segment Notes:

This segment is used to identify the beneficiary of the credit instruction and is passed on unchanged through the banking chain.

#### Example:

NAD+CQ+++TOWER PACKAGING LTD+TOWER HOUSE:RUE HAUT:21+BRUSSELS++B1000+BE' The cheque order party is identified in full (including address) as Tower Packaging.

## NAD+BY+5412345000020::9'

The buyer is identified using the Global Location Number GLN 5412345000020.

#### Dependency Notes:

The following composites and data elements are only used when a coded name and address can not be used.

The affected composites and data elements are as follows;

C080 - C059 - 3164 - C819 - 3251 - 3207

**PAYMUL** Multiple payment order message

## 5. Segments Layout

Segment number: 39

SG4	- M	9999 - LIN-DTM-RFF-BUS-FCA-SG5-SG6-SG7-SG8-SG9-SG10-SG11
SG11	- M	99999 - SEQ-MOA-DTM-RFF-PAI-FCA-SG12-SG13-SG14-SG15-SG16
SG13	- C	3 - NAD-CTA-COM
CTA	- C	1 - Contact information

### Function:

To identify a person or a department to whom communication should be directed.

		EDIFACT	GS1	*	Description
3139	Contact function code	C an3	R		IC = Information contact
C056	DEPARTMENT OR EMPLOYEE DETAILS	С	O		
3413	Department or employee name code	C an17	O		
3412	Department or employee name	C an35	O		

## Segment Notes:

This segment is used to provide contact details relevant for the party identified in the previous NAD segment.

### Example:

CTA+IC+:T. WRIGHT'

© Copyright GS1 - 67 - Edition 2014

## 5. Segments Layout

Segment number: 40

SG4	- M	9999 - LIN-DTM-RFF-BUS-FCA-SG5-SG6-SG7-SG8-SG9-SG10-SG11
SG11	- M	99999 - SEQ-MOA-DTM-RFF-PAI-FCA-SG12-SG13-SG14-SG15-SG16
SG13	- C	3 - NAD-CTA-COM
COM	- C	5 - Communication contact

### Function:

To identify a communication number of a department or a person to whom communication should be directed.

		EDIFACT	GS1	*	Description
C076	COMMUNICATION CONTACT	M	M		
3148	Communication address identifier	M an512	M		
3155	Communication address code qualifier	M an3	M	*	CA = Cable address  EI = EDI  EM = Electronic mail  FX = Fax  TE = Telephone  TL = Telex

## Segment Notes:

This segment is used to provide communications details relevant to the contact identified in the CTA segment.

## Example:

COM+003212187674:FX'

Segment number: 41

SG4	- M	9999 - LIN-DTM-RFF-BUS-FCA-SG5-SG6-SG7-SG8-SG9-SG10-SG11
SG11	- M	99999 - SEQ-MOA-DTM-RFF-PAI-FCA-SG12-SG13-SG14-SG15-SG16
SG14	- C	3 - INP-FTX-DTM
INP	- M	1 - Parties and instruction

#### Function:

To specify parties to an instruction, the instruction, or both.

		EDIE I CE	aa.	-1-	B 1.1
		EDIFACT	GS1	*	Description
C849	PARTIES TO INSTRUCTION	C	A		
3301	Enacting party identifier	M an35	M		3 = Beneficiary's bank YC7 = Ordered bank (SWIFT Code)
3285	Instruction receiving party identifier	C an35	0		4 = Beneficiary 5 = Contact party 1 YC5 = Ordered bank (SWIFT Code)
C522	INSTRUCTION	C	O		
4403	Instruction type code qualifier	M an3	M		1 = Action required
4401	Instruction description code	C an3	O		AD = Advise AP = Advise by phone AJ = Advise by fax (SWIFT Code) EX = Expedite
1131	Code list identification code	C an17	O		
3055	Code list responsible agency code	C an3	D		
4400	Instruction description	C an35	N		
C850	STATUS OF INSTRUCTION	С	N		
4405	Status description code	M an3			
3036	Party name	C an35			
1229	Action request/notification description code	C an3	N		

## Segment Notes:

This segment is used to identify the party who must carry out an instruction from the ordering customer, and the party to whom the instruction is intended.

This segment should not be used if the INP segment in segment group 8 was used.

DE's 3301 and 3285: As these data elements are being used to provide coded information it is recommended that their format and length be restricted to an..3.

#### Example:

INP+3:4+1:AP'

### 5. Segments Layout

Segment number: 42

SG4	- M	9999 - LIN-DTM-RFF-BUS-FCA-SG5-SG6-SG7-SG8-SG9-SG10-SG11
SG11	- M	99999 - SEQ-MOA-DTM-RFF-PAI-FCA-SG12-SG13-SG14-SG15-SG16
SG14	- C	3 - INP-FTX-DTM
FTX	- C	1 - Free text

#### Function:

To provide free form or coded text information.

		EDIFACT	GS1	*	Description
4451	Text subject code qualifier	M an3	M		AAG = Party instructions
4453	Free text function code	C an3	N		
C107	TEXT REFERENCE	С	D		This composite is only used when trading partners have agreed to use mutually defined code values.
4441	Free text value code	M an17	M		Coded reference to standard text between partners.
1131	Code list identification code	C an17	О		
3055	Code list responsible agency code	C an3	D		86 = Assigned by party originating the message
C108	TEXT LITERAL	С	D		This composite is only used if coded text can not be used.
4440	Free text value	M an512	M		
4440	Free text value	C an512	О		
4440	Free text value	C an512	O		
4440	Free text value	C an512	0		
4440	Free text value	C an512	0		
3453	Language name code	C an3	D		ISO 639 two alpha code. This data element is only used when non coded free text has been provided in data element C108.
4447	Free text format code	C an3	N		

### Segment Notes:

This segment is used to provide additional coded or free text instructions to those provided in the INP segment. Use of this segment in free form is not recommended since in most cases it inhibits automatic processing of the multiple payment order. Coded references to standard texts is an available functionality which enables automatic processing and reduces transmission and processing overheads. Standard texts should be mutually defined among trading partners and can be used to cover legal and other requirements.

## Example:

FTX+AAG+++IF INSUFFICIENT FUNDS IN NUMBER 1 ACCOUNT USE NUMBER 2'

## 5. Segments Layout

Segment number: 43

SG4	- M	9999 - LIN-DTM-RFF-BUS-FCA-SG5-SG6-SG7-SG8-SG9-SG10-SG11
SG11	- M	99999 - SEQ-MOA-DTM-RFF-PAI-FCA-SG12-SG13-SG14-SG15-SG16
SG14	- C	3 - INP-FTX-DTM
DTM	- C	2 - Date/time/period

#### Function:

To specify date, and/or time, or period.

		EDIFACT	GS1	*	Description
C507	DATE/TIME/PERIOD	M	M		
2005	Date or time or period function code qualifier	M an3	М		174 = Advise after date/time 175 = Advise before date/time 177 = Advise on date/time 273 = Validity period
2380	Date or time or period value	C an35	R		
2379	Date or time or period format code	C an3	R		102 = CCYYMMDD 718 = CCYYMMDD-CCYYMMDD

## Segment Notes:

This segment is used to specify the earliest and latest dates by which the instructions must be carried out.

### Example:

DTM+175:200206171000:203'

Advise before 10am on the 17th of June 2002.

© Copyright GS1 - 71 - Edition 2014

Segment number: 44

SG4	- M	9999 - LIN-DTM-RFF-BUS-FCA-SG5-SG6-SG7-SG8-SG9-SG10-SG11
SG11	- M	99999 - SEQ-MOA-DTM-RFF-PAI-FCA-SG12-SG13-SG14-SG15-SG16
SG15	- C	10 - GIS-MOA-LOC-NAD-RCS-FTX
GIS	- M	1 - General indicator

#### Function:

To transmit a processing indicator.

#### Notes

1. This segment will be removed effective with directory D.02B.

		EDIFACT	GS1	*	Description
C529	PROCESSING INDICATOR	M	M		
7365	Processing indicator description code	M an3	M	*	10 = Declaration requested
1131	Code list identification code	C an17	N		
3055	Code list responsible agency code	C an3	N		
7187	Process type description code	C an17	N		

#### Segment Notes:

This segment is used to indicate that the information contained in the following segments will be passed on to and processed by the central and regulatory party identified in the NAD segment.

This segment should not be used if the GIS segment in segment group 9 has already been used.

Note: The use of this segment group is subject to domestic regulations stipulated by regulatory authorities, e.g. Central Bank.

### Example:

GIS+10'

© Copyright GS1 - 72 - Edition 2014

# 5. Segments Layout

Segment number: 45

SG4	- M	9999 - LIN-DTM-RFF-BUS-FCA-SG5-SG6-SG7-SG8-SG9-SG10-SG11
SG11	- M	99999 - SEQ-MOA-DTM-RFF-PAI-FCA-SG12-SG13-SG14-SG15-SG16
SG15	- C	10 - GIS-MOA-LOC-NAD-RCS-FTX
MOA	- C	1 - Monetary amount

#### Function:

To specify a monetary amount.

		EDIFACT	GS1	*	Description
C516	MONETARY AMOUNT	M	M		
5025	Monetary amount type code qualifier	M an3	M		9 = Amount due/amount payable
5004	Monetary amount	C n35	R		
6345	Currency identification code	C an3	0		ISO 4217 three alpha code
6343	Currency type code qualifier	C an3	0		11 = Payment currency
4405	Status description code	C an3	N		

# Segment Notes:

This segment is used to specify monetary amounts which must be reported to the regulatory party identified in the NAD segment.

### Example:

MOA+9:125000:EUR:11'

© Copyright GS1 - 73 - Edition 2014

Segment number: 46

SG4	- M	9999 - LIN-DTM-RFF-BUS-FCA-SG5-SG6-SG7-SG8-SG9-SG10-SG11
SG11	- M	99999 - SEQ-MOA-DTM-RFF-PAI-FCA-SG12-SG13-SG14-SG15-SG16
SG15	- C	10 - GIS-MOA-LOC-NAD-RCS-FTX
LOC	- C	2 - Place/location identification

Function:

To identify a place or a location and/or related locations.

		EDIFACT	GS1	*	Description
3227	Location function code qualifier	M an3	M		27 = Country of origin 28 = Country of destination of goods 39 = Country of production 40 = Country of trading
C517	LOCATION IDENTIFICATION	С	A		
3225	Location name code	C an25	A		For country identification see ISO 3166 two alpha code, DE 3207.
1131	Code list identification code	C an17	o		
3055	Code list responsible agency code	C an3	D		5 = ISO (International Organization for Standardization) 9 = GS1 DE 3055 must be used if DE 3225 is used and does not contain an UN/LOCODE.
3224	Location name	C an256	O		
C519	RELATED LOCATION ONE IDENTIFICATION	С	N		
3223	First related location name code	C an25			
1131	Code list identification code	C an17			
3055	Code list responsible agency code	C an3			
3222	First related location name	C an70			
C553	RELATED LOCATION TWO IDENTIFICATION	С	N		
3233	Second related location name code	C an25			
1131	Code list identification code	C an17			
3055	Code list responsible agency code	C an3			
3232	Second related location name	C an70			
5479	Relation code	C an3	N		

Segment Notes:

This segment is used to indicate any locations relevant to the regulatory party identified in the NAD segment.

Example:

LOC+39+BE::5'

Goods were produced in Belgium.

Segment number: 47

SG4	- M	9999 - LIN-DTM-RFF-BUS-FCA-SG5-SG6-SG7-SG8-SG9-SG10-SG11
SG11	- M	99999 - SEQ-MOA-DTM-RFF-PAI-FCA-SG12-SG13-SG14-SG15-SG16
SG15	- C	10 - GIS-MOA-LOC-NAD-RCS-FTX
NAD	- C	1 - Name and address

### Function:

To specify the name/address and their related function, either by C082 only and/or unstructured by C058 or structured by C080 thru 3207.

		EDIFACT	GS1	*	Description
3035	Party function code qualifier	M an3	M	*	RA = Central bank or regulatory authority
C082	PARTY IDENTIFICATION DETAILS	С	A		
3039	Party identifier	M an35	M		For identification of parties it is recommended to use GLN - Format n13.
1131	Code list identification code	C an17	0		
3055	Code list responsible agency code	C an3	R	*	9 = GS1
C058	NAME AND ADDRESS	С	О		This composite may only be used to fulfill the requirements of directive 2003/58/EC, article 4.
3124	Name and address description	M an35	M		
3124	Name and address description	C an35	0		
3124	Name and address description	C an35	O		
3124	Name and address description	C an35	0		
3124	Name and address description	C an35	O		
C080	PARTY NAME	C	D		
3036	Party name	M an35	M		Party name in clear text.
3036	Party name	C an35	O		
3036	Party name	C an35	O		
3036	Party name	C an35	O		
3036	Party name	C an35	0		
3045	Party name format code	C an3	O		
C059	STREET	С	D		
3042	Street and number or post office box identifier	M an35	M		Building Name/Number and Street
3042	Street and number or post office box identifier	C an35	O		Name and/or P.O. Box.
3042	Street and number or post office box identifier	C an35	O		
3042	Street and number or post office box identifier	C an35	O		
3164	City name	C an35	D		City/town name, clear text.
C819	COUNTRY SUB-ENTITY DETAILS	С	D		
3229	Country sub-entity name code	C an9	0		
1131	Code list identification code	C an17	0		

## 5. Segments Layout

Segment number: 47

		EDIFACT	GS1	*	Description
3055	Code list responsible agency code	C an3	O		
3228	Country sub-entity name	C an70	O		County/State, clear text.
3251	Postal identification code	C an17	D		Postal code.
3207	Country name code	C an3	D		ISO 3166 two alpha code

## Segment Notes:

This segment is used to identify the central and regulatory authority specifying the regulatory information detailed in the GIS and FTX segments.

### Example:

NAD+RA+5422331123459::9'

## Dependency Notes:

The following composites and data elements are only used when a coded name and address can not be used.

The affected composites and data elements are as follows;

C080 - C059 - 3164 - C819 - 3251 - 3207

## 5. Segments Layout

Segment number: 48

SG4	- M	9999 - LIN-DTM-RFF-BUS-FCA-SG5-SG6-SG7-SG8-SG9-SG10-SG11
SG11	- M	99999 - SEQ-MOA-DTM-RFF-PAI-FCA-SG12-SG13-SG14-SG15-SG16
SG15	- C	10 - GIS-MOA-LOC-NAD-RCS-FTX
RCS	- C	1 - Requirements and conditions

#### Function:

To specify sector/subject requirements and conditions.

		EDIFACT	GS1	*	Description
7293	Sector area identification code qualifier	M an3	M	*	25 = Banking sector
C550	REQUIREMENT/CONDITION IDENTIFICATION	С	A		
7295	Requirement or condition description identifier	M an17	M		As no EDIFACT code values exist for this data element it is recommended that nationally agreed codes be formulated to identify the requirements and conditions possible due to regulatory requirements.
1131	Code list identification code	C an17	О		
3055	Code list responsible agency code	C an3	D		86 = Assigned by party originating the message
7294	Requirement or condition description	C an35	O		
1229	Action request/notification description code	C an3	N		
3207	Country name code	C an3	N		

### Segment Notes:

This segment is used to indicate any requirements and conditions related to the transaction which is being reported to the regulatory authorities.

#### Example:

RCS+25+AB1::86'

Code assigned by the message sender indicating that the requirements and conditions relate to regulatory requirements to report the payment of amount in excess of a certain amount.

© Copyright GS1 - 77 - Edition 2014

Segment number: 49

SG4	- M	9999 - LIN-DTM-RFF-BUS-FCA-SG5-SG6-SG7-SG8-SG9-SG10-SG11
SG11	- M	99999 - SEQ-MOA-DTM-RFF-PAI-FCA-SG12-SG13-SG14-SG15-SG16
SG15	- C	10 - GIS-MOA-LOC-NAD-RCS-FTX
FTX	- C	10 - Free text

#### Function:

To provide free form or coded text information.

		EDIFACT	GS1	*	Description
4451	Text subject code qualifier	M an3	M	*	REG = Regulatory information
4453	Free text function code	C an3	N		
C107	TEXT REFERENCE	С	D		This composite is only used when trading partners have agreed to use mutually defined code values.
4441	Free text value code	M an17	M		A code identifying standard text agreed between partners.
1131	Code list identification code	C an17	0		
3055	Code list responsible agency code	C an3	D		
C108	TEXT LITERAL	С	D		This composite is only used if coded text can not be used.
4440	Free text value	M an512	M		
4440	Free text value	C an512	0		
4440	Free text value	C an512	0		
4440	Free text value	C an512	0		
4440	Free text value	C an512	0		
3453	Language name code	C an3	D		ISO 639 two alpha code. This data element is only used when non coded free text has been provided in data element C108.
4447	Free text format code	C an3	N		

# Segment Notes:

This segment is used to provide free or coded text information required by the regulatory authorities. The form and content of this segment is dependent upon the central bank or regulatory authority's requirements. Use of this segment in free form is not recommended since in most cases it inhibits automatic processing of the multiple payment order. Coded references to standard texts is an available functionality which enables automatic processing and reduces transmission and processing overheads. Standard texts should be mutually defined among trading partners and can be used to cover legal and other requirements.

#### Example:

FTX+REG+++SUBJECT TO EUROPEAN CENTRAL BANK REGULATIONS'

Segment number: 50

SG4	- M	9999 - LIN-DTM-RFF-BUS-FCA-SG5-SG6-SG7-SG8-SG9-SG10-SG11
SG11	- M	99999 - SEQ-MOA-DTM-RFF-PAI-FCA-SG12-SG13-SG14-SG15-SG16
SG16	- C	1 - PRC-FTX-SG17-SG23
PRC	- M	1 - Process identification

Function:

To identify a process.

		EDIFACT	GS1	*	Description
C242	PROCESS TYPE AND DESCRIPTION	С	R		
7187	Process type description code	M an17	М	*	8 = Processing of structured information 9 = Processing of identical information in structured and unstructured form 10 = Processing of different information in structured and unstructured form 11 = Processing of unstructured information 8 - The information following this segment is presented in a structured format using segments such as the DOC and MOA in segment group 17. 9 - The information following this segment is presented in both an unstructured format, and has the same content and meaning, using the following FTX segment, and a structured format using segments such as the DOC and MOA in segment group 17. This code is required so as the receiving bank can decide which format (EDIFACT or SWIFT) to use when transmitting the information to the beneficiary's bank. 10 - The information following this segment is presented in both an unstructured format, using the following FTX segment, and in a structured format using segments such as the DOC and MOA in segment group 17. The information presented in the structured and unstructured format is not identical. This code is required to allow the receiving bank to decide which format to use when transmitting the information to the beneficiary's bank while understanding the risks of possible losses due to the difference in data content. 11 - The information following this segment is presented in an unstructured format using the following FTX segment.
1131	Code list identification code	C an17	0		
3055	Code list responsible agency code	C an3	О		
7186	Process type description	C an35	0		
7186	Process type description	C an35	0		
C830	PROCESS IDENTIFICATION DETAILS	С	N		
7191	Process description code	C an17			
1131	Code list identification code	C an17			
3055	Code list responsible agency code	C an3			

**PAYMUL** Multiple payment order message

## 5. Segments Layout

Segment number: 50

	EDIFACT	GS1	*	Description
7190 Process description	C an70			

# Segment Notes:

This segment is used to provide processing information related to the credit instruction.

It should be noted that information sent in groups 16 through 23 is generated by the ordering party and is simply forwarded to the beneficiary via the intermediary bank(s) without amendment.

Example:

PRC+8'

Segment number: 51

SG4	- M	9999 - LIN-DTM-RFF-BUS-FCA-SG5-SG6-SG7-SG8-SG9-SG10-SG11
SG11	- M	99999 - SEQ-MOA-DTM-RFF-PAI-FCA-SG12-SG13-SG14-SG15-SG16
SG16	- C	1 - PRC-FTX-SG17-SG23
FTX	- C	5 - Free text

#### Function:

To provide free form or coded text information.

		EDIFACT	GS1	*	Description
4451	Text subject code qualifier	M an3	M		PMD = Payment detail/remittance information
4453	Free text function code	C an3	N		
C107	TEXT REFERENCE	С	D		This composite is only used when trading partners have agreed to use mutually defined code values.
4441	Free text value code	M an17	M		A code identifying standard text agreed between trading partners.
1131	Code list identification code	C an17	O		
3055	Code list responsible agency code	C an3	D		
C108	TEXT LITERAL	С	D		This composite is only used if coded text can not be used.
4440	Free text value	M an512	M		
4440	Free text value	C an512	О		
4440	Free text value	C an512	0		
4440	Free text value	C an512	0		
4440	Free text value	C an512	0		
3453	Language name code	C an3	D		ISO 639 two alpha code. This data element is only used when non coded free text has been provided in data element C108.
4447	Free text format code	C an3	N		

# Segment Notes:

This segment is used to provide free or coded text information related to the processing of the payment. Use of this segment in free form is not recommended since in most cases it inhibits automatic processing of the multiple payment order. Coded references to standard texts is an available functionality which enables automatic processing and reduces transmission and processing overheads. Standard texts should be mutually defined among trading partners and can be used to cover legal and other requirements.

#### Example:

FTX+PMD+++PAYMENT RELATES TO ACCUMULATED INVOICES JAN 1995'

Segment number: 52

SG4	- M	9999 - LIN-DTM-RFF-BUS-FCA-SG5-SG6-SG7-SG8-SG9-SG10-SG11
SG11	- M	99999 - SEQ-MOA-DTM-RFF-PAI-FCA-SG12-SG13-SG14-SG15-SG16
SG16	- C	1 - PRC-FTX-SG17-SG23
SG17	- C	9999 - DOC-MOA-DTM-RFF-NAD-SG18-SG19-SG20
DOC	- M	1 - Document/message details

#### Function:

To identify documents and details directly related to it.

		EDIFACT	GS1	*	Description
C002	DOCUMENT/MESSAGE NAME	M	M		
1001	Document name code	C an3	R		82 = Metered services invoice 83 = Credit note related to financial adjustments 84 = Debit note related to financial adjustments 380 = Commercial invoice 381 = Credit note - goods and services 383 = Debit note - goods and services 385 = Consolidated invoice 386 = Prepayment invoice 389 = Self-billed invoice 390 = Delcredere invoice
1131	Code list identification code	C an17	N		
3055	Code list responsible agency code	C an3	D	*	9 = GS1  This data element is only used if the GS1 code values are used in data element 1001.
1000	Document name	C an35	0		
C503	DOCUMENT/MESSAGE DETAILS	С	R		
1004	Document identifier	C an35	R		
1373	Document status code	C an3	O		<ul> <li>2 = Accompanying goods</li> <li>4 = To arrive by separate EDI message</li> <li>6 = To arrive by manual means</li> </ul>
1366	Document source description	C an70	N		
3453	Language name code	C an3	0		ISO 639 two alpha code.
1056	Version identifier	C an9	N		
1060	Revision identifier	C an6	N		
3153	Communication medium type code	C an3	N		
1220	Document copies required quantity	C n2	N		
1218	Document originals required quantity	C n2	N		

## Segment Notes:

This segment is used to provide details of the documents, e.g. a group of invoices, to which the multiple payment order refers.

This information is generated by the party making the payment and must be included at least once in the Multiple Payment Order message. Individual document line item information is provided in the DLI segment.

**PAYMUL** Multiple payment order message

# **5. Segments Layout**

Segment number: 52

Example: DOC+380+43534'

Segment number: 53

SG4	- M	9999 - LIN-DTM-RFF-BUS-FCA-SG5-SG6-SG7-SG8-SG9-SG10-SG11
SG11	- M	99999 - SEQ-MOA-DTM-RFF-PAI-FCA-SG12-SG13-SG14-SG15-SG16
SG16	- C	1 - PRC-FTX-SG17-SG23
SG17	- C	9999 - DOC-MOA-DTM-RFF-NAD-SG18-SG19-SG20
MOA	- C	5 - Monetary amount

### Function:

To specify a monetary amount.

		EDIFACT	GS1	*	Description
C516	MONETARY AMOUNT	M	M		
5025	Monetary amount type code qualifier	M an3	M		11 = Amount paid 12 = Amount remitted 39 = Invoice total amount 52 = Discount amount 53 = Discount amount due 109 = Payment discount amount 126 = To collect 128 = Total amount 139 = Total payment amount 143 = Transfer amount When used in conjunction with code 481 in data element 1001 of the DOC segment only the amount remitted (code 12) should be used here. When used with all other codes in data element 1001 in the DOC segment it is recommended that the invoice total amount (code 39) and the amount remitted (code 12) be included in this data element.
5004	Monetary amount	C n35	R		
6345	Currency identification code	C an3	N		
6343	Currency type code qualifier	C an3	N		
4405	Status description code	C an3	N		

## Segment Notes:

This segment is used to specify monetary amounts related to the complete document identified in the previous DOC segment.

## Example:

MOA+12:15677'

# 5. Segments Layout

Segment number: 54

SG4	- M	9999 - LIN-DTM-RFF-BUS-FCA-SG5-SG6-SG7-SG8-SG9-SG10-SG11
SG11	- M	99999 - SEQ-MOA-DTM-RFF-PAI-FCA-SG12-SG13-SG14-SG15-SG16
SG16	- C	1 - PRC-FTX-SG17-SG23
SG17	- C	9999 - DOC-MOA-DTM-RFF-NAD-SG18-SG19-SG20
DTM	- C	5 - Date/time/period

## Function:

To specify date, and/or time, or period.

		EDIFACT	GS1	*	Description
C507	DATE/TIME/PERIOD	M	M		
2005	Date or time or period function code qualifier	M an3	M	*	137 = Document/message date/time 138 = Payment date 171 = Reference date/time 227 = Beneficiary's banks due date 265 = Due date
2380	Date or time or period value	C an35	R		
2379	Date or time or period format code	C an3	R		102 = CCYYMMDD 203 = CCYYMMDDHHMM

# Segment Notes:

This segment is used to specify dates related to the document identified in the DOC segment.

## Example:

DTM+137:20020510:102'

© Copyright GS1 - 85 - Edition 2014

# 5. Segments Layout

Segment number: 55

SG4	- M	9999 - LIN-DTM-RFF-BUS-FCA-SG5-SG6-SG7-SG8-SG9-SG10-SG11
SG11	- M	99999 - SEQ-MOA-DTM-RFF-PAI-FCA-SG12-SG13-SG14-SG15-SG16
SG16	- C	1 - PRC-FTX-SG17-SG23
SG17	- C	9999 - DOC-MOA-DTM-RFF-NAD-SG18-SG19-SG20
RFF	- C	5 - Reference

Function:

To specify a reference.

		EDIFACT	GS1	*	Description
C506	REFERENCE	M	M		
1153	Reference code qualifier	M an3	M		AAB = Proforma invoice number  AAJ = Delivery order number  AAK = Despatch advice number  CD = Credit note number  CR = Customer reference number  CT = Contract number  DL = Debit note number  DQ = Delivery note number  IV = Invoice number  ON = Order number (buyer)  PL = Price list number  POR = Purchase order response number  PP = Purchase order change number  VN = Order number (supplier)
1154	Reference identifier	C an70	R		VIV = Order number (supplier)
1156	Document line identifier	C an6	N		
4000	Reference version identifier	C an35	N		
1060	Revision identifier	C an6	N		

Segment Notes:

This segment is used to provide any additional references relevant to the currently identified DOC segment.

Example: RFF+ON:A-7664'

© Copyright GS1 **Edition 2014** - 86 -

Segment number: 56

SG4	- M	9999 - LIN-DTM-RFF-BUS-FCA-SG5-SG6-SG7-SG8-SG9-SG10-SG11
SG11	- M	99999 - SEQ-MOA-DTM-RFF-PAI-FCA-SG12-SG13-SG14-SG15-SG16
SG16	- C	1 - PRC-FTX-SG17-SG23
SG17	- C	9999 - DOC-MOA-DTM-RFF-NAD-SG18-SG19-SG20
NAD	- C	2 - Name and address

## Function:

To specify the name/address and their related function, either by C082 only and/or unstructured by C058 or structured by C080 thru 3207.

		EDIFACT	GS1	*	Description
3035	Party function code qualifier	M an3	M		BY = Buyer DP = Delivery party II = Issuer of invoice IV = Invoicee SU = Supplier UD = Ultimate customer
C082	PARTY IDENTIFICATION DETAILS	С	A		
3039	Party identifier	M an35	M		For identification of parties it is recommended to use GLN - Format n13.
1131	Code list identification code	C an17	O		
3055	Code list responsible agency code	C an3	R	*	9 = GS1
C058	NAME AND ADDRESS	С	О		This composite may only be used to fulfill the requirements of directive 2003/58/EC, article 4.
3124	Name and address description	M an35	M		
3124	Name and address description	C an35	O		
3124	Name and address description	C an35	O		
3124	Name and address description	C an35	O		
3124	Name and address description	C an35	O		
C080	PARTY NAME	С	D		
3036	Party name	M an35	M		Party name in clear text.
3036	Party name	C an35	0		
3036	Party name	C an35	O		
3036	Party name	C an35	O		
3036	Party name	C an35	0		
3045	Party name format code	C an3	0		
C059	STREET	С	D		
3042	Street and number or post office box identifier	M an35	M		Building name/number and street name.
3042	Street and number or post office box identifier	C an35	О		
3042	Street and number or post office box identifier	C an35	О		
3042	Street and number or post office box identifier	C an35	О		
3164	City name	C an35	D		City/town name, clear text.

## 5. Segments Layout

Segment number: 56

		EDIFACT	GS1	*	Description
C819	COUNTRY SUB-ENTITY DETAILS	С	D		
3229	Country sub-entity name code	C an9	0		
1131	Code list identification code	C an17	O		
3055	Code list responsible agency code	C an3	O		
3228	Country sub-entity name	C an70	0		County/State, clear text.
3251	Postal identification code	C an17	D		Postal code
3207	Country name code	C an3	D		ISO 3166 two alpha code

### Segment Notes:

This segment is used to identify any additional parties related to the currently identified document, e.g. delivery party.

### Example:

NAD+DP+507161511110::9'

#### Dependency Notes:

The following composites and data elements are only used when a coded name and address can not be used.

The affected composites and data elements are as follows;

C080 - C059 - 3164 - C819 - 3251 - 3207

Segment number: 57

SG4	- M	9999 - LIN-DTM-RFF-BUS-FCA-SG5-SG6-SG7-SG8-SG9-SG10-SG11
SG11	- M	99999 - SEQ-MOA-DTM-RFF-PAI-FCA-SG12-SG13-SG14-SG15-SG16
SG16	- C	1 - PRC-FTX-SG17-SG23
SG17	- C	9999 - DOC-MOA-DTM-RFF-NAD-SG18-SG19-SG20
SG18	- C	5 - CUX-DTM
CUX	- M	1 - Currencies

#### Function:

To specify currencies used in the transaction and relevant details for the rate of exchange.

		EDIFACT	GS1	*	Description
C504	CURRENCY DETAILS	С	R		
6347	Currency usage code qualifier	M an3	M	*	2 = Reference currency
6345	Currency identification code	C an3	R		ISO 4217 three alpha
6343	Currency type code qualifier	C an3	R	*	11 = Payment currency
6348	Currency rate value	C n4	N		
C504	CURRENCY DETAILS	С	D		The second occurrence of this composite is only used if a target currency is being specified.
6347	Currency usage code qualifier	M an3	M	*	3 = Target currency
6345	Currency identification code	C an3	R		ISO 4217 three alpha
6343	Currency type code qualifier	C an3	R		4 = Invoicing currency
6348	Currency rate value	C n4	N		
5402	Currency exchange rate	C n12	D		The rate of exchange is only used if a target currency has been identified in the second occurrence of C504.
6341	Exchange rate currency market identifier	C an3	N		

### Segment Notes:

This segment is used to provide currency rate of exchange information used to convert amounts specified in the MOA segment for the referenced document, to an amount expressed in terms of the remittance/payment currency. This CUX segment will only be used when the currency of its rate of exchange is different from the default global currency or its rate of exchange specified in the CUX segment at heading level. When specifying the Reference and Target currencies for international trade, one occurrence of CUX is all that is

When specifying the Reference and Target currencies for international trade, one occurrence of CUX is all that is required. The reference currency is identified in the first occurrence of composite C504, with the target currency specified in the second occurrence of C504. The rate of exchange between the two is detailed in DE 5402. The general rule for calculating the rate of exchange is as follows;

Reference Currency multiplied by Rate = Target Currency.

Example:

CUX+2:EUR:11+3:USD:4+51.25'

PAYMUL Multiple payment order message

# 5. Segments Layout

Segment number: 58

SG4	- M	9999 - LIN-DTM-RFF-BUS-FCA-SG5-SG6-SG7-SG8-SG9-SG10-SG11
SG11	- M	99999 - SEQ-MOA-DTM-RFF-PAI-FCA-SG12-SG13-SG14-SG15-SG16
SG16	- C	1 - PRC-FTX-SG17-SG23
SG17	- C	9999 - DOC-MOA-DTM-RFF-NAD-SG18-SG19-SG20
SG18	- C	5 - CUX-DTM
DTM	- C	1 - Date/time/period

#### Function:

To specify date, and/or time, or period.

		EDIFACT	GS1	*	Description
C507	DATE/TIME/PERIOD	M	M		
2005	Date or time or period function code qualifier	M an3	M	*	134 = Rate of exchange date/time 273 = Validity period
2380	Date or time or period value	C an35	R		
2379	Date or time or period format code	C an3	R		102 = CCYYMMDD 718 = CCYYMMDD-CCYYMMDD

### Segment Notes:

This segment is used to specify any dates related to the currency information specified in the previous CUX segment.

## Example:

DTM+134:19950401:102'

Segment number: 59

SG4	- M	9999 - LIN-DTM-RFF-BUS-FCA-SG5-SG6-SG7-SG8-SG9-SG10-SG11
SG11	- M	99999 - SEQ-MOA-DTM-RFF-PAI-FCA-SG12-SG13-SG14-SG15-SG16
SG16	- C	1 - PRC-FTX-SG17-SG23
SG17	- C	9999 - DOC-MOA-DTM-RFF-NAD-SG18-SG19-SG20
SG19	- C	100 - AJT-MOA-RFF
AJT	- M	1 - Adjustment details

#### Function:

To identify the reason for an adjustment.

		EDIFACT	GS1	*	Description
4465	Adjustment reason description code	M an3	M		1 = Agreed settlement 2 = Below specification goods 3 = Damaged goods 4 = Short delivery 5 = Price query 6 = Proof of delivery required 9 = Invoice error 14 = Wrong delivery 17 = Transport damage 20 = Discount for late delivery 32 = Goods not delivered 38 = Deducted bonus 52 = Wrong invoice 67 = Delcredere costs 68 = Early payment allowance adjustment 21 = Advertising costs If adjustments are made due to national tax practices then code values to identify these national practices may be allocated for use with this data element by individual Numbering Organisations.
1082	Line item identifier	C an6	N		

## Segment Notes:

This segment is used to indicate the reason for an adjustment to the current document.

Adjustments can be given for the whole referenced document identified in the DOC segment and additionally, can also be given per line item in the following DLI segment group.

## Example:

AJT+4'

## 5. Segments Layout

Segment number: 60

SG4	- M	9999 - LIN-DTM-RFF-BUS-FCA-SG5-SG6-SG7-SG8-SG9-SG10-SG11
SG11	- M	99999 - SEQ-MOA-DTM-RFF-PAI-FCA-SG12-SG13-SG14-SG15-SG16
SG16	- C	1 - PRC-FTX-SG17-SG23
SG17	- C	9999 - DOC-MOA-DTM-RFF-NAD-SG18-SG19-SG20
SG19	- C	100 - AJT-MOA-RFF
MOA	- M	1 - Monetary amount

#### Function:

To specify a monetary amount.

		EDIFACT	GS1	*	Description
C516	MONETARY AMOUNT	M	M		
5025	Monetary amount type code qualifier	M an3	M	*	5 = Adjusted amount 165 = Adjustment amount
5004	Monetary amount	C n35	R		
6345	Currency identification code	C an3	N		
6343	Currency type code qualifier	C an3	N		
4405	Status description code	C an3	N		

## Segment Notes:

This segment is used to indicate the value of the adjusted amount for the current document. Adjustment amounts may be given for information purposes only, i.e. not for calculation. The adjustment amount will not necessarily equal the difference between the amount due and the amount remitted.

## Example:

MOA+5:8700'

© Copyright GS1 - 92 - Edition 2014

Segment number: 61

SG4	- M	9999 - LIN-DTM-RFF-BUS-FCA-SG5-SG6-SG7-SG8-SG9-SG10-SG11
SG11	- M	99999 - SEQ-MOA-DTM-RFF-PAI-FCA-SG12-SG13-SG14-SG15-SG16
SG16	- C	1 - PRC-FTX-SG17-SG23
SG17	- C	9999 - DOC-MOA-DTM-RFF-NAD-SG18-SG19-SG20
SG19	- C	100 - AJT-MOA-RFF
RFF	- C	1 - Reference

#### Function:

To specify a reference.

		EDIFACT	GS1	*	Description
C506	REFERENCE	M	M		
1153	Reference code qualifier	M an3	M		AAK = Despatch advice number ON = Order number (buyer) PL = Price list number PP = Purchase order change number POR = Purchase order response number VN = Order number (supplier)
1154	Reference identifier	C an70	R		
1156	Document line identifier	C an6	N		
4000	Reference version identifier	C an35	N		
1060	Revision identifier	C an6	N		

### Segment Notes:

This segment is used to specify any references associated with the adjusted amounts.

If specific references or information related to a line item number in a document are required then this information is provided in the AJT segment group (group 11) at DLI level.

## Example:

RFF+PL:JAN-1995'

© Copyright GS1 - 93 - Edition 2014

PAYMUL Multiple payment order message

# 5. Segments Layout

Segment number: 62

SG4	- M	9999 - LIN-DTM-RFF-BUS-FCA-SG5-SG6-SG7-SG8-SG9-SG10-SG11
SG11	- M	99999 - SEQ-MOA-DTM-RFF-PAI-FCA-SG12-SG13-SG14-SG15-SG16
SG16	- C	1 - PRC-FTX-SG17-SG23
SG17	- C	9999 - DOC-MOA-DTM-RFF-NAD-SG18-SG19-SG20
SG20	- C	1000 - DLI-MOA-PIA-SG22
DLI	- M	1 - Document line identification

### Function:

To specify the processing mode of a specific line within a referenced document.

		EDIFACT	GS1	*	Description
1073	Document line action code	M an3	M		<ul><li>1 = Included in document/transaction</li><li>2 = Excluded from document/transaction</li></ul>
1082	Line item identifier	M an6	M		

## Segment Notes:

This segment is used to identify individual line items within the document identified in the DOC segment.

## Example:

DLI+2+55'

© Copyright GS1 - 94 - Edition 2014

# 5. Segments Layout

Segment number: 63

SG4	- M	9999 - LIN-DTM-RFF-BUS-FCA-SG5-SG6-SG7-SG8-SG9-SG10-SG11
SG11	- M	99999 - SEQ-MOA-DTM-RFF-PAI-FCA-SG12-SG13-SG14-SG15-SG16
SG16	- C	1 - PRC-FTX-SG17-SG23
SG17	- C	9999 - DOC-MOA-DTM-RFF-NAD-SG18-SG19-SG20
SG20	- C	1000 - DLI-MOA-PIA-SG22
MOA	- M	5 - Monetary amount

#### Function:

To specify a monetary amount.

		EDIFACT	GS1	*	Description
C516	MONETARY AMOUNT	M	M		
5025	Monetary amount type code qualifier	M an3	M		12 = Amount remitted 38 = Invoice item amount 52 = Discount amount 53 = Discount amount due 109 = Payment discount amount 143 = Transfer amount 203 = Line item amount
5004	Monetary amount	C n35	R		
6345	Currency identification code	C an3	О		
6343	Currency type code qualifier	C an3	N		
4405	Status description code	C an3	N		

## Segment Notes:

This segment is used to indicate the line item amount and the amount remitted for the line item identified in the DLI segment for the current document.

## Example:

MOA+12:4500'

MOA+38:52000'

© Copyright GS1 - 95 - Edition 2014

Segment number: 64

SG4	- M	9999 - LIN-DTM-RFF-BUS-FCA-SG5-SG6-SG7-SG8-SG9-SG10-SG11
SG11	- M	99999 - SEQ-MOA-DTM-RFF-PAI-FCA-SG12-SG13-SG14-SG15-SG16
SG16	- C	1 - PRC-FTX-SG17-SG23
SG17	- C	9999 - DOC-MOA-DTM-RFF-NAD-SG18-SG19-SG20
SG20	- C	1000 - DLI-MOA-PIA-SG22
PIA	- C	5 - Additional product id

#### Function:

To specify additional or substitutional item identification codes.

		EDIFACT	GS1	*	Description
4347	Product identifier code qualifier	M an3	M	*	5 = Product identification
C212	ITEM NUMBER IDENTIFICATION	M	M		
7140	Item identifier	C an35	R		Number of the article for which the adjustment details are provided.
7143	Item type identification code	C an3	R		AC = HIBC (Health Industry Bar Code) IB = ISBN (International Standard Book Number) IN = Buyer's item number SA = Supplier's article number SRV = GS1 Global Trade Item Number
1131	Code list identification code	C an17	О		
3055	Code list responsible agency code	C an3	D		9 = GS1 91 = Assigned by supplier or supplier's agent 92 = Assigned by buyer or buyer's agent
C212	ITEM NUMBER IDENTIFICATION	С	О		
7140	Item identifier	C an35	R		
7143	Item type identification code	C an3	R		
1131	Code list identification code	C an17	0		
3055	Code list responsible agency code	C an3	D		
C212	ITEM NUMBER IDENTIFICATION	С	O		
7140	Item identifier	C an35	R		
7143	Item type identification code	C an3	R		
1131	Code list identification code	C an17	О		
3055	Code list responsible agency code	C an3	D		
C212	ITEM NUMBER IDENTIFICATION	С	О		
7140	Item identifier	C an35	R		
7143	Item type identification code	C an3	R		
1131	Code list identification code	C an17	0		
3055	Code list responsible agency code	C an3	D		
	ITEM NUMBER				

PAYMUL Multiple payment order message

# 5. Segments Layout

Segment number: 64

		EDIFACT	GS1	*	Description
C212	IDENTIFICATION	С	О		
7140	Item identifier	C an35	R		
7143	Item type identification code	C an3	R		
1131	Code list identification code	C an17	O		
3055	Code list responsible agency code	C an3	D		

Segment Notes:

This segment is used to provide the product identification of the line item detailed in the DLI segment for the current document.

Example:

PIA+5+3323456007803:SRV'

© Copyright GS1 - 97 - Edition 2014

# 5. Segments Layout

Segment number: 65

SG4	- M	9999 - LIN-DTM-RFF-BUS-FCA-SG5-SG6-SG7-SG8-SG9-SG10-SG11
SG11	- M	99999 - SEQ-MOA-DTM-RFF-PAI-FCA-SG12-SG13-SG14-SG15-SG16
SG16	- C	1 - PRC-FTX-SG17-SG23
SG17	- C	9999 - DOC-MOA-DTM-RFF-NAD-SG18-SG19-SG20
SG20	- C	1000 - DLI-MOA-PIA-SG22
SG22	- C	10 - AJT-MOA-RFF
AJT	- M	1 - Adjustment details

#### Function:

To identify the reason for an adjustment.

		EDIFACT	GS1	*	Description
4465	Adjustment reason description code	M an3	M		1 = Agreed settlement 2 = Below specification goods 3 = Damaged goods 4 = Short delivery 5 = Price query 6 = Proof of delivery required 9 = Invoice error 14 = Wrong delivery 17 = Transport damage 20 = Discount for late delivery 32 = Goods not delivered If adjustments are made due to national tax practices then code values to identify these national practices may be allocated for use with this data element by individual Numbering Organisations.
1082	Line item identifier	C an6	N		

# Segment Notes:

This segment is used to indicate the reason for an adjustment to the current line identified in the DLI segment.

# Example:

AJT+3'

© Copyright GS1 - 98 - Edition 2014

Segment number: 66

SG4	- M	9999 - LIN-DTM-RFF-BUS-FCA-SG5-SG6-SG7-SG8-SG9-SG10-SG11
SG11	- M	99999 - SEQ-MOA-DTM-RFF-PAI-FCA-SG12-SG13-SG14-SG15-SG16
SG16	- C	1 - PRC-FTX-SG17-SG23
SG17	- C	9999 - DOC-MOA-DTM-RFF-NAD-SG18-SG19-SG20
SG20	- C	1000 - DLI-MOA-PIA-SG22
SG22	- C	10 - AJT-MOA-RFF
MOA	- M	1 - Monetary amount

#### Function:

To specify a monetary amount.

		EDIFACT	GS1	*	Description
C516	MONETARY AMOUNT	M	M		
5025	Monetary amount type code qualifier	M an3	M	*	5 = Adjusted amount 165 = Adjustment amount
5004	Monetary amount	C n35	R		
6345	Currency identification code	C an3	N		
6343	Currency type code qualifier	C an3	N		
4405	Status description code	C an3	N		

### Segment Notes:

This segment is used to indicate the value of the adjusted amount for the current line item. Adjustment amounts may be provided for information purposes only, e.g. not for calculation. The adjustment amount will not necessarily equal the difference between the amount due and the amount remitted.

The adjustment amount will always be expressed in terms of the remittance/payment currency.

### Example:

MOA+5:4920'

© Copyright GS1 - 99 - Edition 2014

# 5. Segments Layout

Segment number: 67

SG4	- M	9999 - LIN-DTM-RFF-BUS-FCA-SG5-SG6-SG7-SG8-SG9-SG10-SG11
SG11	- M	99999 - SEQ-MOA-DTM-RFF-PAI-FCA-SG12-SG13-SG14-SG15-SG16
SG16	- C	1 - PRC-FTX-SG17-SG23
SG17	- C	9999 - DOC-MOA-DTM-RFF-NAD-SG18-SG19-SG20
SG20	- C	1000 - DLI-MOA-PIA-SG22
SG22	- C	10 - AJT-MOA-RFF
RFF	- C	1 - Reference

Function:

To specify a reference.

		EDIFACT	GS1	*	Description
C506	REFERENCE	M	M		
1153	Reference code qualifier	M an3	M		ON = Order number (buyer) PL = Price list number PP = Purchase order change number POR = Purchase order response number VN = Order number (supplier)
1154	Reference identifier	C an70	R		
1156	Document line identifier	C an6	О		
4000	Reference version identifier	C an35	N		
1060	Revision identifier	C an6	N		

Segment Notes:

This segment is used to specify any references associated with the adjustment amounts for the current line item.

Example:

RFF+PP:6522'

© Copyright GS1 - 100 - Edition 2014

## 5. Segments Layout

Segment number: 68

SG4	- M	9999 - LIN-DTM-RFF-BUS-FCA-SG5-SG6-SG7-SG8-SG9-SG10-SG11
SG11	- M	99999 - SEQ-MOA-DTM-RFF-PAI-FCA-SG12-SG13-SG14-SG15-SG16
SG16	- C	1 - PRC-FTX-SG17-SG23
SG23	- C	1 - GIS-MOA
GIS	- M	1 - General indicator

### Function:

To transmit a processing indicator.

#### Notes:

1. This segment will be removed effective with directory D.02B.

		EDIFACT	GS1	*	Description
C529	PROCESSING INDICATOR	M	M		
7365	Processing indicator description code	M an3	M	*	37 = Complete information
1131	Code list identification code	C an17	N		
3055	Code list responsible agency code	C an3	N		
7187	Process type description code	C an17	N		

## Segment Notes:

This segment is used to indicate the end of the detail of payment.

It is recommended that this segment always be included in order to explicitly indicate the end of the payment details.

Example:

GIS+37'

© Copyright GS1 - 101 - Edition 2014

## 5. Segments Layout

Segment number: 69

SG4	- M	9999 - LIN-DTM-RFF-BUS-FCA-SG5-SG6-SG7-SG8-SG9-SG10-SG11
SG11	- M	99999 - SEQ-MOA-DTM-RFF-PAI-FCA-SG12-SG13-SG14-SG15-SG16
SG16	- C	1 - PRC-FTX-SG17-SG23
SG23	- C	1 - GIS-MOA
MOA	- C	5 - Monetary amount

### Function:

To specify a monetary amount.

		EDIFACT	GS1	*	Description
C516	MONETARY AMOUNT	M	M		
5025	Monetary amount type code qualifier	M an3	M		128 = Total amount
5004	Monetary amount	C n35	R		
6345	Currency identification code	C an3	N		
6343	Currency type code qualifier	C an3	N		
4405	Status description code	C an3	N		

### Segment Notes:

This segment is used to indicate the total value level C for control purposes. The figure detailed here is simply an accumulation of the values specified in all MOA segments in level C regardless of the qualifiers used in DE 5025.

## Example:

MOA+128:25601'

© Copyright GS1 - 102 - Edition 2014

PAYMUL Multiple payment order message

# 5. Segments Layout

Segment number: 70

CNT	- C	5 - Control total	
Function:			

To provide control total.

		EDIFACT	GS1	*	Description
C270	CONTROL	M	M		
6069	Control total type code qualifier	M an3	M		<ul> <li>2 = Number of line items in message</li> <li>40 = Total number of sequence details in message</li> </ul>
6066	Control total value	Mn18	M		
6411	Measurement unit code	C an3	O		

Segment Notes:

This segment is used to provide application data for message control purposes.

Example: CNT+2:26'

© Copyright GS1 - 103 - Edition 2014

PAYMUL Multiple payment order message

## 5. Segments Layout

Segment number: 71

SG24	- C	5 - AUT-DTM
AUT	- M	1 - Authentication result

### Function:

To specify results of the application of an authentication procedure.

		EDIFACT	GS1	*	Description
9280	Validation result value	M an35	M		
9282	Validation key identifier	C an35	0		This data element is used to identify the key which has been/is used to validate the contents of the message.

## Segment Notes:

This segment is used to provide details of any authentication procedures which have been applied to the multiple payment order. The use of this segment is, including any algorithms and calculation procedures, dependent on bilaterally agreed conditions between the message sender and receiver.

### Example:

AUT+7761'

© Copyright GS1 - 104 - Edition 2014

PAYMUL Multiple payment order message

## 5. Segments Layout

Segment number: 72

 SG24
 - C
 5 - AUT-DTM

 DTM
 - C
 1 - Date/time/period

Function:

To specify date, and/or time, or period.

		EDIFACT	GS1	*	Description
C507	DATE/TIME/PERIOD	M	M		
2005	Date or time or period function code qualifier	M an3	M	*	218 = Authentication/validation date/time
2380	Date or time or period value	C an35	R		
2379	Date or time or period format code	C an3	R		102 = CCYYMMDD

### Segment Notes:

This segment is used to provide details related to the date and where necessary, the time, of the multiple payment order validation.

### Example:

DTM+218:200206011200:203'

The multiple payment order was validated at 12 noon on the 1st of June 2002.

© Copyright GS1 - 105 - Edition 2014

PAYMUL Multiple payment order message

# 5. Segments Layout

Segment number: 73

**UNT** - M 1 - Message trailer

Function:

To end and check the completeness of a message.

Notes:

1. 0062, the value shall be identical to the value in 0062 in the corresponding UNH segment.

		EDIFACT	GS1	*	Description
0074	Number of segments in a message	M n10	M		The total number of segments in the message.
0062	Message reference number	M an14	M		Die hier angegebene Nachrichten-Referenznummer sollte gleich der Angabe im UNH-Segment sein.

Segment Notes:

The UNT segment is a mandatory UN/EDIFACT segment. It must always be the last segment in the message.

Example:

UNT+74+ME0000001'

© Copyright GS1 - 106 - Edition 2014

### 6. Examples

MOA+9:20000:EUR'

RFF+CR:6844-X'

RFF+PQ:76632-1288-33'

#### **Example 1 - Simple Payment Order**

The following is an example of a simple payment order message sent by an ordering party identified by GLN 5422331123459 providing details of a simple payment being made to the beneficiary, Mr. J. Holmes.

The message, identified by the number 538851, which was generated on the 1st of August 2002, provides details of payments totalling 50000 Euros (EUR). The banks of the ordering party and beneficiary are identified using the ISO bank identification codes. The message provides details related to three invoices identified by the numbers 43534, 52000, and 52447.

52000, and 52447.	
UNH+ME0000001+PAYMUL:D:01B:UN:EAN003'	Message header
BGM+452+538851+9'	Multiple payment order number 538851
DTM+137:20020801:102'	Date of message 1st of August 2002
FII+MR++KREDBEBB:25:5'	Message recipient identified by ISO bank identification code KREDBEBB
NAD+MS+5422331123459::9'	Message sender identified by GLN 5422331123459
LIN+1'	Start of level B
DTM+203:20020828:102'	Requested execution date 28th of August 2002
RFF+AEK:AX-12232'	Payment order reference number identifying B level is AX-12232
MOA+9:50000:EUR'	Amount due/payable equals 50000 EUR
FII+OR+994-9876511:ABC EXPRESS+KREDBEBB:25:5'	Ordered bank and account number identification
NAD+OY+5422331123459::9'	Ordering customer identified by GLN 5422331123459
SEQ++1'	Start of level C, number 1
MOA+9:15000:EUR'	Amount due/payable equals 15000 EUR
RFF+PQ:76632-1223-21'	Reference provided to payment order number 76632-1223-21
RFF+CR:6812-X'	Customer reference number identifying C level is 6812-X
RFF+RA:43534'	reference to remittance advice number 43534
FII+BF+994-3277711:J HOLMES+KREDBEBB:25:5'	Beneficiary's bank and account number identification
NAD+BE+++MR J HOLMES'	Structured name identification of the beneficiary
SEQ++2'	Start of level C, number 2

76632-1288-33

Amount due/payable equals 20000 EUR

Reference provided to payment order number

Customer reference number identifying C level

### 6. Examples

RFF+RA:52000' Reference to remittance advice number 52000

FII+BF+994-3277711:J HOLMES+KREDBEBB:25:5' Beneficiary's bank and account number

identification

is 6844-X

NAD+BE+++MR J HOLMES' Structured name identification of the beneficiary

SEQ++3' Start of level C, number 3

Amount due/payable equals 15000 EUR MOA+9:15000:EUR'

RFF+PQ:76632-1221-20' Reference provided to payment order number

76632-1221-20

RFF+CR:6914-X' Customer reference number identifying C level

is 6914-X

Reference to remittance advice number 52447 RFF+RA:52447'

FII+BF+994-3277711:J HOLMES+KREDBEBB:25:5' Beneficiary's bank and account number

identification

NAD+BE+++MR J HOLMES' Structured name identification of the beneficiary

UNT+33+ME00000011 Total number of segments in the message

equals 33

#### **Example 2 - Extended Payment Order**

The following is an example of a multiple payment order message sent by the ordering party ACE Express Couriers providing details of extended payments being made to the beneficiary identified by GLN 5312345123456.

The message, identified by the number 4021, which was generated on the 21st of June 2002, provides details of payments totalling 8500 Euros (EUR) The banks of the ordering party and beneficiary are identified using the ISO bank identification codes.

Invoice Number	Invoice Value	Invoice Date	Amount Remitted	Adjustment Value	References
434	120	2002/05/10	120		Order No: 664
520	160	2002/05/13	160		Order No: 357
447	6420	2002/05/13	6000	420	Order No: 734 Delivery Note No: 187-A1
466	1800	2002/05/13	1800	1800	

UNH+ME0000001+PAYMUL:D:01B:UN:EAN003' Message header

BGM+452+4021+9' Multiple payment advice number 4021

DTM+137:20020621:102' Date of message 21st of June 2002

FII+MR++DRESDEFF:25:5' Message recipient identified by ISO bank

identification code DRESDEFF

NAD+MS+++ACE EXPRESS COURIERS' Message sender identified as Ace Express

6. Examples

Couriers

LIN+1' Start of B level

DTM+203:20020728:102' Requested execution date 28th of July 2002

RFF+AEK:7632' Payment order reference number identifying B

level is 7632

MOA+9:8500:EUR' Amount due/payable equals 8500 EUR

FII+OR+123-9876511:ABC Ordered bank and account number identification

EXPRESS+DRESDEFF:25:5'

NAD+OY+++ACE EXPRESS COURIERS' Identification of the ordering customer

SEQ++1' Start of C level

MOA+9:8500:EUR' Amount due/payable equals 8500 EUR

RFF+PQ:632-23-21' Payment reference number 632-23-21

RFF+CR:65532' Customers reference number identifying C level

is 65532

FII+BF+994-32366211+KREDBEBB:25:5' Beneficiary's bank and account number

identification

NAD+BE+5312345123456::9' Beneficiary identified by GLN 5312345123456

PRC+8' Structured information follows

DOC+380+434' Identification of invoice number 434

MOA+38:120' Invoice item amount 120

MOA+11:120' Amount paid 120

DTM+137:20020510:102' Remittance advice date 10th of June 2002

RFF+ON:664' Identification of order number 664

DOC+380+520' Identification of invoice number 520

MOA+38:160' Invoice item amount 160

MOA+11:160' Amount paid 160

DTM+137:20020613:102' Remittance advice date 13th of June 2002

RFF+ON:357' Identification of order number 357

DOC+380+447' Identification of invoice number 447

MOA+38:6420' Invoice item amount 6420

MOA+12:6000' Amount paid 6000

DTM+137:20020613:102' Remittance advice date 13th of June 2002

RFF+ON:734' Identification of order number 734

AJT+3' Adjustments due to damaged goods

MOA+5:420' Adjusted amount equals 420

### 6. Examples

RFF+DQ:187-A1' Reference to Delivery Note number 187-A1

DOC+380+466' Identification of invoice number 447

MOA+38:1800' Invoice item amount 1800

MOA+12:1800' Amount paid 1800

DTM+137:20020613:102' Remittance advice date 13th of June 2002

GIS+37' End of remittance data

MOA+139:8500:EUR' Total payment amount 8500 EUR

UNT+43+ME0000001' Total number of segments in the message

equals 43

#### **Example 3 - Multiple Payment Order**

The following is an example of a multiple payment order message sent by the ordering party ABBSA Hyper Markets providing details of multiple payments being made to its suppliers.

The message, identified by the number 6871, which was generated on the 21st of June 2002, provides details of payments totalling 200000 Euros (EUR) The banks of the ordering party and beneficiary are identified using the ISO bank identification codes No remittance data is included in the message but references to EANCOM® remittance advice messages are provided.

Beneficiary	Beneficiary's Bank	Remittance Advice No
5087654111110	KEDBEBB	4018
		4160
5480011222229	UBSCHZHA	3988
		4022
		4089
5312888111118	GENBBEBB	3051
		4029
4021212111113	DRESDEFF	4180
		4199

UNH+ME0000001+PAYMUL:D:01B:UN:EAN003' Message header

BGM+452+6871+9' Multiple payment order number 6871

DTM+137:20020621:102' Message date 21st of June 2002

FII+MR++DRESDEFF:25:5' Message recipient identified by ISO bank

identification code DRESDEFF

NAD+MS+++ABSAA HYPER MARKETS' Message sender identified as ABSAA Hyper

Markets

LIN+1' Start of B level

DTM+203:20020728:102' Requested execution date 28th of July 2002

RFF+AEK:UCB6931' Payment order reference number identifying level B

is UCB6931

MOA+9:200000:EUR' Amount due/payable equals 200000 EUR

### 6. Examples

FII+OR+123-0032219:ABSAA+DRESDEFF:25:5' Ordered bank and account number identification

NAD+OY+++ABSAA HYPER MARKETS' Identification of the ordering customer

SEQ++1' Start of C level number 1

MOA+9:68000' Amount due/payable equals 68000 EUR

RFF+PQ:517662' Payment reference number 517662

RFF+CR:8462' Customer reference number identifying C level is

8462

RFF+RA:4018' Remittance advice number 4018

FII+BF+994-32366211+KREDBEBB:25:5' Beneficiary's bank and account number

identification

NAD+BE+5087654111110::9' Beneficiary identified by GLN 5087654111110

SEQ++2' Start of C level number 2

MOA+9:5400' Amount due/payable equals 5400 EUR

RFF+PQ:522662' Payment reference number 522662

RFF+CR:8802' Customer reference number identifying C level is

8802

RFF+RA:4160' Remittance advice number 4160

FII+BF+994-32366211+KREDBEBB:25:5' Beneficiary's bank and account number

identification

NAD+BE+5087654111110::9' Beneficiary identified by GLN 5087654111110

SEQ++3' Start of C level number 3

MOA+9:12680' Amount due/payable equals 12680 EUR

RFF+PQ:651662' Payment reference number 651662

RFF+CR:8868' Customer reference number identifying C level is

8868

RFF+RA:3988' Remittance advice number 3988

FII+BF+650-52217711+UBSCHZHA:25:5' Beneficiary's bank and account number

identification

NAD+BE+5480011222229::9' Beneficiary identified by GLN 5480011222229

SEQ++4' Start of C level number 3

MOA+9:11000' Amount due/payable equals 11000 EUR

RFF+PQ:63362' Payment reference number 63362

RFF+CR:8928' Customer reference number identifying C level is

8928

RFF+RA:4022' Remittance advice number 4022

FII+BF+650-52217711+UBSCHZHA:25:5' Beneficiary's bank and account number

© Copyright GS1 - 111 - Edition 2016

### 6. Examples

identification

NAD+BE+5480011222229::9' Beneficiary identified by GLN 5480011222229

SEQ++5' Start of C level number 5

MOA+9:4000' Amount due/payable equals 4000 EUR

RFF+PQ:82882' Payment reference number 82882

RFF+CR:9068' Customer reference number identifying C level is

9068

RFF+RA:4089' Remittance advice number 4089

FII+BF+650-52217711+UBSCHZHA:25:5' Beneficiary's bank and account number

identification

NAD+BE+5480011222229::9' Beneficiary identified by GLN 5480011222229

SEQ++6' Start of C level number 6

MOA+9:42000' Amount due/payable equals 42000 EUR

RFF+PQ:441740' Payment reference number 441740

RFF+CR:6208' Customer reference number identifying C level is

6208

RFF+RA:3051' Remittance advice number 3051

FII+BF+520-87552250+GENBBEBB:25:5' Beneficiary's bank and account number

identification

NAD+BE+5312888111118::9' Beneficiary identified by GLN 5312888111118

SEQ++7' Start of C level number 7

MOA+9:25000' Amount due/payable equals 25000 EUR

RFF+PQ:462150' Payment reference number 462150

RFF+CR:7140' Customer reference number identifying C level is

7140

RFF+RA:4029' Remittance advice number 4029

FII+BF+520-87552250+GENBBEBB:25:5' Beneficiary's bank and account number

identification

NAD+BE+5312888111118::9' Beneficiary identified by GLN 5312888111118

SEQ++8' Start of C level number 8

MOA+9:14000' Amount due/payable equals 14000 EUR

RFF+PQ:504401' Payment reference number 504401

RFF+CR:8001' Customer reference number identifying C level is

8001

RFF+RA:4180' Remittance advice number 4180

FII+BF+988-53324781+DRESDEFF:25:5' Beneficiary's bank and account number

identification

© Copyright GS1 - 112 - Edition 2016

EANCOM® 2002 S4 Part II The Messages

PAYMUL Multiple payment order message

### 6. Examples

NAD+BE+4021212111113::9' Beneficiary identified by GLN 4021212111113

SEQ++9' Start of C level number 9

MOA+9:17920' Amount due/payable equals 17920 EUR

RFF+PQ:841401' Payment reference number 841401

RFF+CR:8552' Customer reference number identifying C level is

8552

RFF+RA:4199' Remittance advice number 4199

FII+BF+988-53324781+DRESDEFF:25:5' Beneficiary's bank and account number

identification

NAD+BE+4021212111113::9' Beneficiary identified by GLN 4021212111113

UNT+75+ME0000001' Total number of segments in the message equals

75

#### Note:

The EDI interchange will include the UNB..UNZ segments and, if applicable, the UNG..UNE segments. (See part 1 section 5.7).

© Copyright GS1 - 113 - Edition 2016