# **EANCOM® 2002 S4**

# **DEBMUL**

# Multiple debit advice message

# **Edition 2016**

4
6
15
21
92

EANCOM® 2002 S4 Part II The Messages

**DEBMUL** Multiple debit advice message

#### 1. Introduction

#### **Status**

MESSAGE TYPE : DEBMUL

REFERENCE DIRECTORY : D.01B

EANCOM® SUBSET VERSION : 003

#### **Definition**

A Multiple Debit Advice message is sent by an Account Servicing Financial Institution to the Account Owner or to a third party, which has agreed bilaterally in advance, that its account(s) has been or will be debited for specified amount(s) on the date(s) indicated, in settlement of the referenced business transaction(s).

#### **Principles**

A Multiple Debit Advice message may cover the financial settlement of one or more commercial trade transactions, such as invoices, credit notes, debit notes, etc.

Several debit accounts, value dates, entry dates and currencies may be specified.

#### **Notes**

This section should be read in conjunction with the Branching Diagram and the Segment Table which indicate mandatory, conditional and repeating requirements.

The following semantic principles which apply to the message are intended to facilitate a better understanding of the message:

The Multiple Debit Advice message is structured in three levels, A, B, and C.

- Level A contains data related to routing criteria for the whole message and is contained in the heading section, segment group 1 through 3, the CNT segment, group 28, and the UNT segment.
- Level B contains data from the debit side (one debit account, one currency, one execution date) and data which applies to all further details of C level(s) and is contained in segment group 4 through 9.
- Level C contains detailed data related to the transactions which make up the debit side and is contained in segment group 10 through 27.

The structure of the message is designed to allow several B levels, each B level being followed by its related C levels.

#### Using the message for simple, extended, or multiple transactions

The multiple debit advice message may be used by an ordering party's bank to transmit single, extended, or multiple debit advices to an ordering customer.

A **debit advice** is a message from a bank to its customer providing notification that funds have been debited from its account(s) and identifying the party receiving the associated credit.

© Copyright GS1 - 2 - Edition 2016

#### 1. Introduction

A simple debit advice always relates to **one debit from one ordering party's account** in favour of **one beneficiary**. To use the DEBMUL message as a simple debit advice the following data must be provided;

Data	Where
Ordering Customer Data / Beneficiary data	FII - Group 6 FII - Group 10 / NAD - Group 14
Credit Values	MOA - Group 4 (Total CREDIT value) MOA - Group 13 (Individual CREDIT transaction values)
Payment Order Number	RFF - Group 5 (CREDIT side) RFF - Group 11 (Individual CREDIT transactions)

An extended debit advice always relates to **many debits from one ordering party's account** in favour of **one beneficiary**. To use the DEBMUL message as an extended debit advice the following data must be provided;

Data	Where
Ordering Customer Data / Beneficiary data	FII - Group 6 FII - Group 10 / NAD - Group 14
Credit Values	MOA - Group 4 (Total CREDIT value) MOA - Group 13 (Individual CREDIT transaction values)
Payment Order Number	RFF - Group 5 (CREDIT side) RFF - Group 11 (Individual CREDIT transactions)

A multiple debit advice always relates to **many debits from one ordering party's account** in favour of **one (or many) beneficiary(ies)**. The complete structure of the DEBMUL message may be transmitted in order to provide multiple debit advices.

© Copyright GS1 - 3 - Edition 2016

# 2. Message Structure Chart

UNH	1	M	1	<ul> <li>Message header</li> </ul>
BGM	2	M	1	<ul> <li>Beginning of message</li> </ul>
DTM	3	M	1	<ul> <li>Date/time/period</li> </ul>
BUS	4	С	1	- Business function
SG2		С	5	- FII
FII	5	M	1	- Financial institution information
SG3		С	3	- NAD
LNAD	6	M	1	<ul> <li>Name and address</li> </ul>

#### Multiple Debit Advice Detail Section - Level B

	<u>Multiple De</u>	טונ ו	HUVIL	III - Level D	
_	_SG4		M	9999	- LIN-DTM-BUS-MOA-SG5-SG6-SG7-SG10
	LIN	7	M	1	- Line item
	DTM	8	С	3	- Date/time/period
	BUS	9	С	1	- Business function
	MOA	10	M	2	- Monetary amount
I	_SG5		M	3	- RFF
	<b>_</b> RFF	11	M	1	- Reference
	_SG6		M	1	- FII
1	FII	12	M	1	- Financial institution information
I	_SG7		С	5	- FCA-MOA-SG8
	FCA	13	M	1	- Financial charges allocation
	MOA	14	С	2	- Monetary amount
11-	_SG8		С	6	- ALC-PCD-MOA-CUX-DTM-SG9
Ш	ALC	15	M	1	- Allowance or charge
Ш	PCD	16	С	1	- Percentage details
	MOA	17	С	2	- Monetary amount
	CUX	18	С	1	- Currencies
Ш	DTM	19	С	1	- Date/time/period
Ш	_SG9		С	5	- TAX-MOA
Ш	TAX	20	M	1	- Duty/tax/fee details
Ш	_MOA	21	С	2	- Monetary amount

# **Multiple Debit Advice Detail Section - Level C**

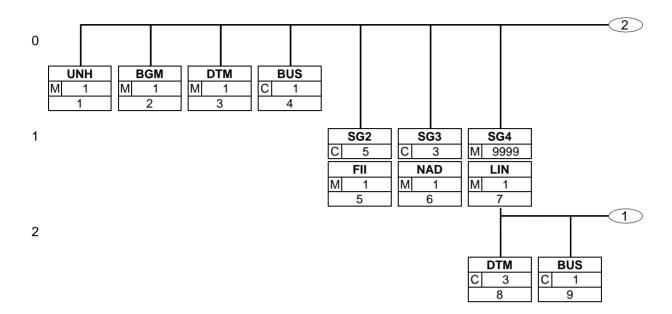
SG10		С	99999	- SEQ-DTM-BUS-FII-SG11-SG12-SG13-SG14-SG15-SG16-SG17-SG
SEQ		22 M	1	- Sequence details
DTM		23 C	3	- Date/time/period
BUS		24 C	1	- Business function
FII		25 M	2	- Financial institution information
SG11		С	5	- RFF-DTM
RFF		26 M	1	- Reference
LDTM		27 C	1	- Date/time/period
SG12		С	1	- PAI
LPAI		28 M	1	- Payment instructions
SG13		M	4	- MOA-DTM-RFF
MOA		29 M	1	- Monetary amount
DTM		30 C	2	- Date/time/period
LRFF		31 C	1	- Reference
SG14		С	3	- NAD-CTA-COM
NAD		32 M	1	- Name and address
CTA		33 C	1	- Contact information
СОМ		34 C	5	- Communication contact
SG15		С	3	- INP-FTX-DTM
INP		35 M	1	- Parties and instruction
FTX		36 C	1	- Free text
LDTM		37 C	2	- Date/time/period
SG16		С	10	- GIS-MOA-LOC-NAD-RCS-FTX
GIS	Χ	38 M	1	- General indicator
MOA		39 C	1	- Monetary amount

# 2. Message Structure Chart

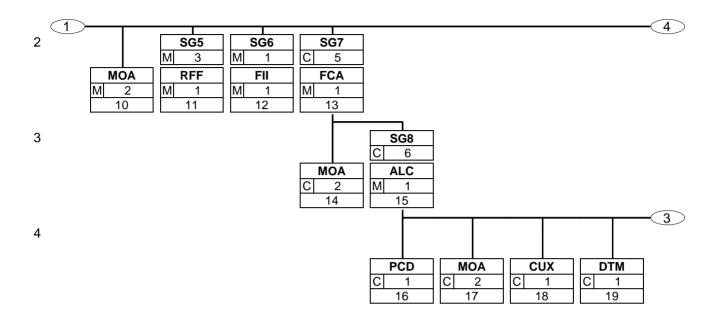
	LOC NAD RCS FTX SG17 FCA MOA SG18		40 C 41 C 42 C 43 C C 44 M 45 C	2 1 1 10 5 1 2	<ul> <li>Place/location identification</li> <li>Name and address</li> <li>Requirements and conditions</li> <li>Free text</li> <li>FCA-MOA-SG18</li> <li>Financial charges allocation</li> <li>Monetary amount</li> <li>ALC-PCD-MOA-CUX-DTM-SG19</li> </ul>
	ALC		46 M	1	<ul> <li>Allowance or charge</li> </ul>
	PCD		47 C	1	<ul> <li>Percentage details</li> </ul>
Ш	MOA		48 C	2	<ul> <li>Monetary amount</li> </ul>
Ш	CUX		49 C	1	- Currencies
	DTM		50 C	1	<ul> <li>Date/time/period</li> </ul>
	SG19		С	5	- TAX-MOA
	TAX		51 M	1	<ul> <li>Duty/tax/fee details</li> </ul>
	Ш_моа		52 C	2	<ul> <li>Monetary amount</li> </ul>
	SG20		С	1	- PRC-FTX-SG21-SG27
	PRC		53 M	1	<ul> <li>Process identification</li> </ul>
	FTX		54 C	5	- Free text
Ш	SG21		С	9999	- DOC-MOA-RFF
	DOC		55 M	1	<ul> <li>Document/message details</li> </ul>
	MOA		56 C	5	<ul> <li>Monetary amount</li> </ul>
	L_RFF		57 C	5	- Reference
	SG27		С	1	- GIS-MOA
	GIS	Χ	58 M	1	<ul> <li>General indicator</li> </ul>
Ш	MOA_		59 C	5	<ul> <li>Monetary amount</li> </ul>

# **Multiple Debit Advice Summary Section**

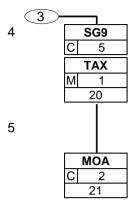
CNT	60 C	5	<ul> <li>Control total</li> </ul>
SG28	С	5	- AUT-DTM
AUT	61 M	1	- Authentication result
DTM	62 C	1	<ul> <li>Date/time/period</li> </ul>
UNT	63 M	1	<ul> <li>Message trailer</li> </ul>

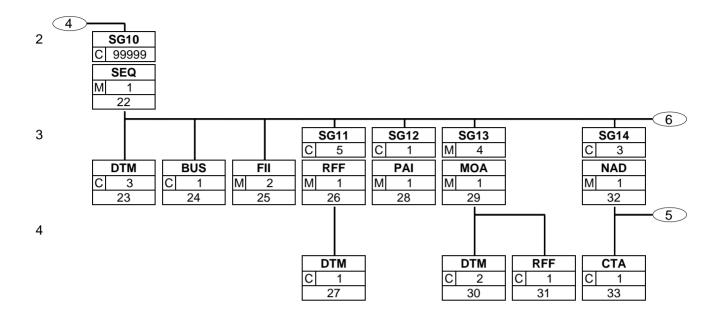


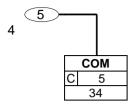
© Copyright GS1 - 6 - Edition 2014

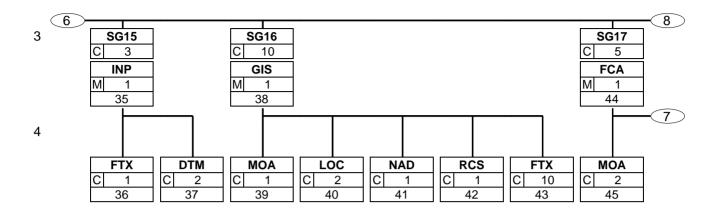


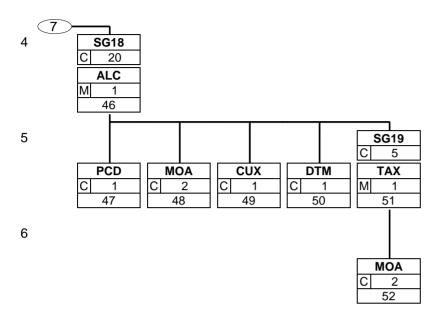
© Copyright GS1 - 7 - Edition 2014



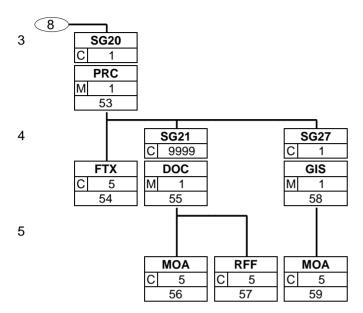


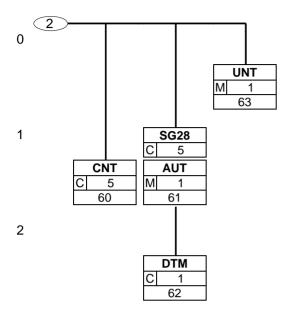






© Copyright GS1 - 12 - Edition 2014





#### 4. Segments Description

# **Multiple Debit Advice Heading Section**

UNH - M 1	- Message header
	This segment is used to head, identify and specify a message.

# BGM - M 1 - Beginning of message

# This segment is used to indicate the type and function of a message and to transmit

the identifying number.

#### DTM - M 1 - Date/time/period

This segment is used to specify the date on which the Multiple Debit Advice message was created.

#### BUS - C 1 - Business function

This segment is used to indicate whether all of the payments contained in the message are Domestic, European, or International.

#### **SG2** - C 5 - FII

A group of segments identifying the financial institutions involved in the multiple debit advice.

#### FII - M 1 - Financial institution information

This segment is used to identify the financial institution sending the multiple debit advice.

#### **SG3** - C 3 - **NAD**

A group of segments identifying the name(s) and address(es) of non-financial parties involved in the transaction.

#### NAD - M 1 - Name and address

This segment is used to identify the recipient of the multiple debit advice message.

#### **Multiple Debit Advice Detail Section - Level B**

#### SG4 - M 9999 - LIN-DTM-BUS-MOA-SG5-SG6-SG7-SG10

A group of segments containing information details which are relevant to all transactions specified.

LIN - M 1 - Line item

This segment is used to identify a line within the multiple debit advice by means of a unique line number.

DTM - C 3 - Date/time/period

This segment is used to specify the posting and value dates for the debit instruction.

BUS - C 1 - Business function

This segment is used to identify the characteristics of the payment detailed in level C of the message.

MOA - M 2 - Monetary amount

This segment is used to specify the total debit amount, and/or information amount, and if necessary the relevant currency.

**SG5** - M 3 - **RFF** 

A segment group containing references related to the payments

RFF - M 1 - Reference

This segment is used to provide reference numbers related to the transactions contained in the message.

**SG6** - M 1 - **FII** 

A group of segments identifying the account that has been or will be debited.

#### 4. Segments Description

FII - M 1	- Financial institution information
	This segment is used to identify the financial institution and account information related to the ordered bank for the debit instruction.
<b>SG7</b> - C 5	- FCA-MOA-SG8
	A group of segments providing full details of all charges or allowances, and associated taxes, that apply to the total amount, together with information as to who bears the charges and to which account they have been directed. Where charges are subject to taxation this may also be specified.
FCA - M 1	- Financial charges allocation
	This segment is used to identify the method for allocating charges and allowances, to a Beneficiary or Payee account. It may also identify an account where charges/allowances should be directed when different to the primary account.
MOA - C 2	- Monetary amount
	This segment is used to specify the value of any charges or allowances associated with the transaction.
<b>SG8</b> - C 6	- ALC-PCD-MOA-CUX-DTM-SG9
ALC: M.4	A group of segments providing a detailed breakdown of all charges (or allowances) and associated charges (or allowances).
ALC - M 1	- Allowance or charge
	This segment is used to provide a breakdown of all allowances and charges associated with the transaction.
PCD - C 1	- Percentage details
	This segment is used to specify the percentage to be used when calculating the allowance or charge.
MOA - C 2	- Monetary amount
	This segment is used to specify the amount and if necessary the basis amount to be used when calculating the allowances or charges.

CUX - C 1 - Currencies

> This segment is used to provide the exchange rate related to the allowances or charges.

DTM - C 1 - Date/time/period

This segment is used to specify the date on which a rate of exchange was quoted.

SG9 - C 5 - TAX-MOA

> A group of segments describing any taxes associated with charges and their amount.

TAX - M 1 - Duty/tax/fee details

> This segment is used to specify any taxes associated with the allowances and charges.

MOA - C 2 - Monetary amount

> This segment is used to indicate the tax or duty amount for the tax rates specified in the previous TAX segment.

#### Multiple Debit Advice Detail Section - Level C

#### SG10 - C 99999 - SEQ-DTM-BUS-FII-SG11-SG12-SG13-SG14-SG15-SG16-SG17-SG20

A segment group providing details regarding the individual transactions, such as dates, financial institutions, account numbers.

# **4. Segments Description**

SEQ - M 1	- Sequence details
	This segment is used to identify the start of the specification of individual transactions (level C) by means of a sequence number within the current line number. The sequence number should be reset to one for each occurrence of a new line number (in LIN segment).
DTM - C 3	- Date/time/period
	This segment is used to specify dates relevant to the debit side of the transaction.
BUS - C 1	- Business function
	This segment is used to provide information related to the type of payment represented by the debit transaction and the underlying reason for payment.
FII - M 2	- Financial institution information
	This segment is used to identify the financial institution and account number of the beneficiary.
<b>SG11</b> - C 5	- RFF-DTM
	A group of segments containing references of other messages and transactions, with relevant date(s)/time(s).
RFF - M 1	- Reference
	This segment is used to identify any references related to the debit advice.
DTM - C 1	- Date/time/period
	This segment is used to specify dates relevant to the references provided in the previous RFF segment.
<b>SG12</b> - C 1	- PAI
	A group of segments specifying conditions, guarantees, method and channel of payment used.
PAI - M 1	- Payment instructions
	This segment is used to specify the method of payment and the payment channel to be used. It is recommended that this segment is only used if no previous agreements are in place between trading partners.
<b>SG13</b> - M 4	- MOA-DTM-RFF
MOA M 4	A group of segments identifying the monetary amounts and, if necessary, the date for the amount of the transaction.
MOA - M 1	- Monetary amount
D.T. 1. 0. 0.	This segment is used to specify the amount which has been credited to the beneficiary's account or an amount for information purposes.
DTM - C 2	- Date/time/period
	This segment is used to specify dates relevant to the preceding monetary amount or the following reference.
RFF - C 1	- Reference
	This segment is used to identify a transaction negotiated between the beneficiary (or payee) and the beneficiary's bank for use by the multiple debit advice message.
<b>SG14</b> - C 3	- NAD-CTA-COM
	A group of segments identifying the name and address of non-financial parties involved in the message, their function and their contacts.
NAD - M 1	<ul> <li>Name and address</li> <li>This segment is used to identify the beneficiary(ies) of the transaction.</li> </ul>
CTA - C 1	- Contact information
	This segment is used to provide contact details relevant for the party identified in the previous NAD segment.

#### 4. Segments Description

#### COM - C 5 - Communication contact

This segment is used to provide communications details relevant to the contact identified in the CTA segment.

#### SG15 - C 3 - INP-FTX-DTM

A group of segments containing instructions relating to parties identified in the NAD and FII segments in Segment Group 2 and/or Segment Group 3. It specifies action taken or to be taken by the identified parties, and the date (and optionally time) by which such action was taken or needs to be taken.

#### INP - M 1 - Parties and instruction

This segment is used to identify the party who must carry out an instruction from the ordering customer, and the party to whom the instruction is intended.

#### FTX - C 1 - Free text

This segment is used to provide additional coded or free text instructions to those provided in the INP segment.

#### DTM - C 2 - Date/time/period

This segment is used to specify the earliest and latest dates by which the instructions must be carried out.

#### SG16 - C 10 - GIS-MOA-LOC-NAD-RCS-FTX

A group of segments providing information for subsequent use by regulatory authorities requiring statistical and other types of data. It also identifies the regulatory authority for which the information is intended followed by the information itself.

#### GIS - M 1 - General indicator

This segment is used to indicate that the information contained in the following segments will be passed on to and processed by the central and regulatory party identified in the NAD segment.

#### MOA - C 1 - Monetary amount

This segment is used to specify monetary amounts which must be reported to the regulatory party identified in the NAD segment.

#### LOC - C 2 - Place/location identification

This segment is used to indicate any locations relevant to the regulatory party identified in the NAD segment.

#### NAD - C 1 - Name and address

This segment is used to identify the central and regulatory authority specifying the regulatory information detailed in the GIS and FTX segments.

#### RCS - C 1 - Requirements and conditions

This segment is used to indicate any requirements and conditions related to the transaction which is being reported to the regulatory authorities.

#### FTX - C 10 - Free text

This segment is used to provide free or coded text information required by the regulatory authorities. The form and content of this segment is dependent upon the central bank or regulatory authority's requirements.

#### **SG17** - C 5 - **FCA-MOA-SG18**

A group of segments providing full details of all charges or allowances, and associated taxes, that apply to a particular transaction, together with information as to who bears the charges and to which account they have been directed. A total value of all charges plus allowances may be given for every account to which charges may be directed.

# 4. Segments Description

beginerits Descrip	puon
FCA - M 1	- Financial charges allocation
	This segment is used to identify the method for allocating charges and allowances, to a Beneficiary or Payee account. It may also identify an account where charges/allowances should be directed when different to the primary account.
MOA - C 2	- Monetary amount
	This segment is used to specify the value of any charges or allowances associated with the transaction.
<b>SG18</b> - C 20	- ALC-PCD-MOA-CUX-DTM-SG19
ALC - M 1	A group of segments providing a detailed breakdown of all charges (or allowances) and associated charges (or allowances).  - Allowance or charge
	This segment is used to provide a breakdown of all allowances and charges associated with the transaction.
PCD - C 1	- Percentage details
	This segment is used to specify the percentage to be used when calculating the allowance or charge.
MOA - C 2	- Monetary amount
	This segment is used to specify the amount and if necessary the basis amount to be used when calculating the allowances or charges.
CUX - C 1	- Currencies
	This segment is used to provide the exchange rate related to the allowances or charges.
DTM - C 1	- Date/time/period
	This segment is used to specify the date on which a rate of exchange was quoted.
<b>SG19</b> - C 5	- TAX-MOA
TAY M 4	A group of segments describing any taxes associated with charges and their amount.
TAX - M 1	- Duty/tax/fee details
	This segment is used to specify any taxes associated with the allowances and charges.
MOA - C 2	- Monetary amount
	This segment is used to indicate the tax or duty amount for the tax rates specified in the previous TAX segment.
<b>SG20</b> - C 1	- PRC-FTX-SG21-SG27
DDC M 4	A group of segments containing the details of payment. The content of these segments is passed through the banking chain from the Ordering Customer to the Beneficiary.
PRC - M 1	- Process identification
FTX - C 5	This segment is used to provide processing information related to the debit advice.  - Free text
117 -0 9	This segment is used to provide free or coded text information related to the
	processing of the payment.
<b>SG21</b> - C 9999	- DOC-MOA-RFF
	A group of segments providing details of all documents, e.g. invoices, statements,

© Copyright GS1 - 19 - Edition 2014

despatch advices, etc., to which the Multiple Debit Advice refers. It includes information on the monetary amounts for each document and on any adjustments

(with an indication of the reason for adjustments) and discounts.

#### 4. Segments Description

DOC - M 1	<ul> <li>Document/message details</li> </ul>

This segment is used to provide details of the documents, e.g. a group of invoices, to which the multiple debit advice refers.

MOA - C 5 - Monetary amount

This segment is used to specify monetary amounts related to the complete document identified in the previous DOC segment.

RFF - C 5 - Reference

This segment is used to provide any additional references relevant to the currently identified DOC segment.

**SG27** - C 1 - **GIS-MOA** 

A group of segments indicating the end of the details of payment and specifying hash total amounts for control purposes.

GIS - M 1 - General indicator

This segment is used to indicate the end of the detail of payment.

MOA - C 5 - Monetary amount

This segment is used to indicate the total amount for level C for control purposes. The figure detailed here is simply an accumulation of the values specified in all MOA segments in level C regardless of the qualifiers used in DE 5025.

#### **Multiple Debit Advice Summary Section**

CNT - C 5 - Control total

This segment is used to provide application data for message control purposes.

**SG28** - C 5 - **AUT-DTM** 

A group of segments specifying the details of any authentication (validation) procedures applied to the DEBMUL message.

AUT - M 1 - Authentication result

This segment is used to provide details of any authentication procedures which have been applied to the multiple debit order. The use of this segment is, including any algorithms and calculation procedures, dependent on bilaterally agreed conditions between the message sender and receiver.

DTM - C 1 - Date/time/period

This segment is used to provide details related to the date and where necessary, the time, of the authentification procedure.

UNT - M 1 - Message trailer

The UNT segment is a mandatory UN/EDIFACT segment. It must always be the last segment in the message.

The Messages

#### 5. Segments Layout

This section describes each segment used in the EANCOM® Multiple Debit Advice message. The original EDIFACT segment layout is listed. The appropriate comments relevant to the EANCOM® subset are indicated.

#### Notes:

- The segments are presented in the seguence in which they appear in the message. The segment or segment 1. group tag is followed by the (M)andatory / (C)onditional indicator, the maximum number of occurrences and the segment description.
- Reading from left to right, in column one, the data element tags and descriptions are shown, followed by in 2. the second column the EDIFACT status (M or C), the field format, and the picture of the data elements. These first pieces of information constitute the original EDIFACT segment layout.

Following the EDIFACT information, EANCOM® specific information is provided in the third, fourth, and fifth columns. In the third column a status indicator for the use of (C)onditional EDIFACT data elements (see 2.1 through 2.3 below), in the fourth column the restricted indicator (see point 3 on the following page), and in the fifth column notes and code values used for specific data elements in the message.

- 2.1 (M)andatory data elements in EDIFACT segments retain their status in EANCOM®.
- 2.2 Additionally, there are five types of status for data elements with a (C)onditional EDIFACT status, whether for simple, component or composite data elements. These are listed below and can be identified when relevant by the following abbreviations:
- REQUIRED R Indicates that the entity is required and must be sent. - ADVISED Indicates that the entity is advised or recommended. Α - DEPENDENT D Indicates that the entity must be sent in certain conditions, as defined by the relevant explanatory note. - OPTIONAL 0 Indicates that the entity is optional and may be sent at the
  - discretion of the user.
  - NOT USED Indicates that the entity is not used and should be omitted. Ν
- 2.3 If a composite is flagged as N, NOT USED, all data elements within that composite will have blank status indicators assigned to them.
- 3. Status indicators detailed in the fourth column which directly relate to the code values detailed in the fifth column may have two values:
  - RESTRICTED A data element marked with an asterisk (\*) in the fourth column indicates that the listed codes in column five are the only codes available for use with this data element, in this segment, in this message.
  - OPEN All data elements where coded representation of data is possible and a restricted set of code values is not indicated are open (no asterisk in fourth column). The available codes are listed in the EANCOM® Data Elements and Code Sets Directory. Code values may be given as examples or there may be a note on the format or type of code to be used.
- Different colours are used for the code values in the segment details: restricted codes are in red and open codes in blue.

© Copyright GS1 - 21 -Edition 20161

#### 5. Segments Layout

Segment number: 1

UNH - M 1 - Message header

Function:

To head, identify and specify a message.

#### Notes

- $1.\ Data\ element\ S009/0057$  is retained for upward compatibility. The use of S016 and/or S017 is encouraged in preference.
- 2. The combination of the values carried in data elements 0062 and S009 shall be used to identify uniquely the message within its group (if used) or if not used, within its interchange, for the purpose of acknowledgement.

	within its group (it discu) of it not t				
		EDIFACT	GS1	*	Description
0062	Message reference number	M an14	M		Sequence number of message in the interchange. DE 0062 in the UNT will have the same value. Sender generated.
S009	MESSAGE IDENTIFIER	M	M		
0065	Message type	M an6	M	*	DEBMUL = Multiple debit advice message
0052	Message version number	M an3	M	*	D = Draft version/UN/EDIFACT Directory
0054	Message release number	M an3	M	*	01B = Release 2001 - B
0051	Controlling agency, coded	M an3	M	*	UN = UN/CEFACT
0057	Association assigned code	C an6	R	*	EAN003 = GS1 version control number (GS1 Permanent Code) Indicates that the message is the EANCOM version 003 of the UNSM Multiple Debit Advice. EAN003 = GS1 version control number (GS1 Permanent Code)
0110	Code list directory version number	C an6	O		This data element can be used to identify the codelist agreed by the interchange partners, e.g. EAN001 = EANCOM 2002 S4 codelist released on 01.12.2002 by GS1.
0113	Message type sub-function identification	C an6	N		
0068	Common access reference	C an35	N		
S010	STATUS OF THE TRANSFER	С	N		
0070	Sequence of transfers	M n2			
0073	First and last transfer	C a1			
S016	MESSAGE SUBSET IDENTIFICATION	С	N		
0115	Message subset identification	M an14			
0116	Message subset version number	C an3			
0118	Message subset release number	C an3			
0051	Controlling agency, coded	C an3			
S017	MESSAGE IMPLEMENTATION GUIDELINE IDENTIFICATION	С	N		
0121	Message implementation guideline identification	M an14			

© Copyright GS1 - 22 - Edition 2014

**DEBMUL** Multiple debit advice message

# 5. Segments Layout

|--|--|

© Copyright GS1 - 23 - Edition 2014

**DEBMUL** Multiple debit advice message

#### 5. Segments Layout

Segment number: 1

		EDIFACT	GS1	*	Description
0124	Message implementation guideline release number	C an3			
0051	Controlling agency, coded	C an3			
S018	SCENARIO IDENTIFICATION	С	N		
0127	Scenario identification	M an14			
0128	Scenario version number	C an3			
0130	Scenario release number	C an3			
0051	Controlling agency, coded	C an3			

#### Segment Notes:

This segment is used to head, identify and specify a message.

DE's 0065, 0052, 0054 and 0051: Indicate that the message is a UNSM Multiple Debit Advice message based on the D.01B directory under control of the UN.

#### Example:

UNH+ME0000001+DEBMUL:D:01B:UN:EAN003'

© Copyright GS1 - 24 - Edition 2014

# 5. Segments Layout

Segment number: 2

BGM - M 1 - Beginning of message

Function:

To indicate the type and function of a message and to transmit the identifying number.

		EDIFACT	GS1	*	Description
C002	DOCUMENT/MESSAGE NAME	С	R		
1001	Document name code	C an3	R	*	338 = Items booked to a financial account report  141 = Advising items to be booked to a financial account  Note 1: Code value '338' in data element 1001 is used to inform the ordering customer of the fact that the items contained in this message have been booked.  Note 2: Code value '141' in data element 1001 is used to inform the ordering customer of items which will be booked according to dates provided in the B or C level (depending on national practices).
1131	Code list identification code	C an17	N		
3055	Code list responsible agency code	C an3	N		
1000	Document name	C an35	N		
C106	DOCUMENT/MESSAGE IDENTIFICATION	С	R		
1004	Document identifier	C an35	R		Multiple debit advice number assigned by the document sender.  For global unique identification of documents Global Document Type Identifier (GDTI) is available.
1056	Version identifier	C an9	N		
1060	Revision identifier	C an6	N		
1225	Message function code	C an3	R	*	7 = Duplicate 9 = Original 31 = Copy The message function, coded is a critical data element in this segment. It applies to all data indicated in the message. The following definitions apply for the restricted codes: 7 = Duplicate - A re-transmission involving the same parties, on the specific request of the receiver. 9 = Original - An original transmission of a Multiple Debit Advise Message.
	Response type code	C an3	N	$\vdash$	2 7011 114 1100 1110004501

Segment Notes:

This segment is used to indicate the type and function of a message and to transmit the identifying number.

Example:

BGM+338+8544+9'

© Copyright GS1 - 25 - Edition 2014

**DEBMUL** Multiple debit advice message

#### 5. Segments Layout

Segment number: 3

DTM	- M	1 - Date/time/period
Function:		

Function:

To specify date, and/or time, or period.

		EDIFACT	GS1	*	Description
C507	DATE/TIME/PERIOD	M	M		
2005	Date or time or period function code qualifier	M an3	M	*	137 = Document/message date/time
2380	Date or time or period value	C an35	R		
2379	Date or time or period format code	C an3	R		102 = CCYYMMDD

Segment Notes:

This segment is used to specify the date on which the Multiple Debit Advice message was created. DE 2005: Identification of the 'Document/message date/time' (code value 137) is mandatory in an EANCOM message.

Example:

DTM+137:20020112:102'

© Copyright GS1 - 26 - Edition 2014

# **5. Segments Layout**

Segment number: 4

BUS	BUS - C 1 - Business function						
Function	Function:						
To prov	To provide information related to the processing and purpose of a financial message.						
		EDIFACT	GS1	*	Description		
C521	BUSINESS FUNCTION	С	N				
4027	Business function type code qualifier	M an3					
4025	Business function code	M an3					
1131	Code list identification code	C an17					
3055	Code list responsible agency code	C an3					
4022	Business description	C an70					
3279	Geographic area code	C an3	R	*	DO = Domestic IN = International YC4 = European (SWIFT Code)		
4487	Financial transaction type code	C an3	N				
C551	BANK OPERATION	С	N				
4383	Bank operation code	Man3					
1131	Code list identification code	C an17					

#### Segment Notes:

code

Code list responsible agency

Intra-company payment

indicator code

This segment is used to indicate whether all of the payments contained in the message are Domestic, European, or International.

N

C an..3

C an..3

Example:

3055

4463

BUS++DO'

© Copyright GS1 - 27 - Edition 2014

#### 5. Segments Layout

Segment number: 5

**SG2** - C 5 - FII

FII - M 1 - Financial institution information

Function:

To identify an account and a related financial institution.

		EDIFACT	GS1	*	Description
3035	Party function code qualifier	M an3	M	*	MS = Document/message issuer/sender
C078	ACCOUNT HOLDER IDENTIFICATION	С	N		
3194	Account holder identifier	C an35			
3192	Account holder name	C an35			
3192	Account holder name	C an35			
6345	Currency identification code	C an3			
C088	INSTITUTION IDENTIFICATION	С	R		
3433	Institution name code	C an11	A		
1131	Code list identification code	C an17	0		25 = Bank identification
3055	Code list responsible agency code	C an3	D		5 = ISO (International Organization for Standardization)
3434	Institution branch identifier	C an17	0		
1131	Code list identification code	C an17	0		
3055	Code list responsible agency code	C an3	D		
3432	Institution name	C an70	0		
3436	Institution branch location name	C an70	O		
3207	Country name code	C an3	0		ISO 3166 two alpha code

#### Segment Notes:

This segment is used to identify the financial institution sending the multiple debit advice.

The preferred way to identify a bank and its branch is in machine readable format using data elements 3433 and 3434. When using C088 it is recommended that if data element 3433 is not used that 3432 be used, and that when data element 3434 is not used that data element 3436 be used.

Example:

FII+MS++KREDBEBB:25:5'

# **5. Segments Layout**

Segment number: 6

**SG3** - C 3 - NAD

**NAD** - M 1 - Name and address

Function:

To specify the name/address and their related function, either by C082 only and/or unstructured by C058 or structured by C080 thru 3207.

		EDIFACT	GS1	*	Description
3035	Party function code qualifier	M an3	M	*	MR = Message recipient
C082	PARTY IDENTIFICATION DETAILS	С	A		
3039	Party identifier	M an35	M		For identification of parties it is recommended to use GLN - Format n13.
1131	Code list identification code	C an17	0		
3055	Code list responsible agency code	C an3	R	*	9 = GS1
C058	NAME AND ADDRESS	С	О		This composite may only be used to fulfill the requirements of directive 2003/58/EC, article 4.
3124	Name and address description	M an35	M		
3124	Name and address description	C an35	0		
3124	Name and address description	C an35	0		
3124	Name and address description	C an35	0		
3124	Name and address description	C an35	0		
C080	PARTY NAME	С	D		
3036	Party name	M an35	M		Party name in clear text.
3036	Party name	C an35	0		
3036	Party name	C an35	0		
3036	Party name	C an35	0		
3036	Party name	C an35	0		
3045	Party name format code	C an3	0		
C059	STREET	С	D		
3042	Street and number or post office box identifier	M an35	M		Building Name/Number and Street Name
3042	Street and number or post office box identifier	C an35	O		
3042	Street and number or post office box identifier	C an35	О		
3042	Street and number or post office box identifier	C an35	O		
3164	City name	C an35	D		City/Town name, clear text
C819	COUNTRY SUB-ENTITY DETAILS	С	D		
3229	Country sub-entity name code	C an9	0		
1131	Code list identification code	C an17	0		
3055	Code list responsible agency code	C an3	O		

**DEBMUL** Multiple debit advice message

#### 5. Segments Layout

Segment number:

		EDIFACT	GS1	*	Description
3228	Country sub-entity name	C an70	O		County/State, clear text.
3251	Postal identification code	C an17	D		Postal code
3207	Country name code	C an3	D		ISO 3166 two alpha code

#### Segment Notes:

This segment is used to identify the recipient of the multiple debit advice message.

Example:

NAD+MR+5422331123459::9'

Dependency Notes:

The following composites and data elements are only used when a coded name and address can not be used.

The affected composites and data elements are as follows;

C080 - C059 - 3164 - C819 - 3251 - 3207

**DEBMUL** Multiple debit advice message

#### 5. Segments Layout

Segment number: 7

**SG4** - M 9999 - LIN-DTM-BUS-MOA-SG5-SG6-SG7-SG10

LIN - M 1 - Line item

Function:

To identify a line item and configuration.

		EDIFACT	GS1	*	Description
1082	Line item identifier	C an6	R		Application generated number of the count of the lines in the multiple debit advice.
1229	Action request/notification description code	C an3	N		
C212	ITEM NUMBER IDENTIFICATION	С	N		
7140	Item identifier	C an35			
7143	Item type identification code	C an3			
1131	Code list identification code	C an17			
3055	Code list responsible agency code	C an3			
C829	SUB-LINE INFORMATION	С	N		
5495	Sub-line indicator code	C an3			
1082	Line item identifier	C an6			
1222	Configuration level number	C n2	N		
7083	Configuration operation code	C an3	N		

#### Segment Notes:

This segment is used to identify a line within the multiple debit advice by means of a unique line number. If Global Trade Item Numbers are available it is mandatory to use GTIN within the LIN segment.

Example:

LIN+1'

© Copyright GS1 - 31 - Edition 2014

**DEBMUL** Multiple debit advice message

# **5. Segments Layout**

Segment number: 8

**SG4** - M 9999 - LIN-DTM-BUS-MOA-SG5-SG6-SG7-SG10

**DTM** - C 3 - Date/time/period

Function:

To specify date, and/or time, or period.

		EDIFACT	GS1	*	Description
C507	DATE/TIME/PERIOD	M	M		
2005	Date or time or period function code qualifier	M an3	M	*	202 = Posting date 209 = Value date
2380	Date or time or period value	C an35	R		
2379	Date or time or period format code	C an3	R		102 = CCYYMMDD

Segment Notes:

This segment is used to specify the posting and value dates for the debit instruction.

Example:

DTM+209:20020112:102'

© Copyright GS1 - 32 - Edition 2014

#### 5. Segments Layout

Segment number: 9

SG4 - M 9999 - LIN-DTM-BUS-MOA-SG5-SG6-SG7-SG10
BUS - C 1 - Business function

Function:

To provide information related to the processing and purpose of a financial message.

		EDIFACT	GS1	*	Description
C521	BUSINESS FUNCTION	С	0		
4027	Business function type code qualifier	M an3	M	*	1 = Underlying business function
4025	Business function code	M an3	M		COM = Commission COS = Costs GDS = Purchase and sale of goods INT = Interest NET = Netting PEN = Pension TAX = Tax payment AAN = Business expenses
1131	Code list identification code	C an17	O		
3055	Code list responsible agency code	C an3	D		9 = GS1
4022	Business description	C an70	O		
3279	Geographic area code	C an3	R	*	DO = Domestic IN = International YC4 = European (SWIFT Code)
4487	Financial transaction type code	C an3	0	*	<ul> <li>1 = Clean payment</li> <li>4 = Documentary payment</li> <li>5 = Irrevocable documentary credit</li> <li>6 = Revocable documentary credit</li> <li>7 = Irrevocable and transferable documentary credit</li> <li>8 = Revocable and transferable documentary credit</li> </ul>
C551	BANK OPERATION	С	N		
4383	Bank operation code	M an3			
1131	Code list identification code	C an17			
3055	Code list responsible agency code	C an3			
4463	Intra-company payment indicator code	C an3	N		

#### Segment Notes:

This segment is used to identify the characteristics of the payment detailed in level C of the message.

When this segment is not used the message defaults to a non-intra company clean payment national payment.

Example:

BUS+1:GDS+DO'

© Copyright GS1 - 33 - Edition 2014

#### 5. Segments Layout

Segment number: 10

**SG4** - M 9999 - LIN-DTM-BUS-MOA-SG5-SG6-SG7-SG10

MOA - M 2 - Monetary amount

Function:

To specify a monetary amount.

		EDIFACT	GS1	*	Description
C516	MONETARY AMOUNT	M	M		
5025	Monetary amount type code qualifier	M an3	М	*	60 = Final (posted) amount 349 = Pending amount to be booked on account (SWIFT Code) XB5 = Information amount (SWIFT Code)
5004	Monetary amount	C n35	R		
6345	Currency identification code	C an3	0		ISO 4217 three alpha code
6343	Currency type code qualifier	C an3	N		
4405	Status description code	C an3	0		4 = Final 5 = Subject to final payment

#### Segment Notes:

This segment is used to specify the total debit amount, and/or information amount, and if necessary the relevant currency.

Example:

MOA+349:50000'

© Copyright GS1 - 34 - Edition 2014

# 5. Segments Layout

Segment number: 11

SG4	- M	9999 - LIN-DTM-BUS-MOA-SG5-SG6-SG7-SG10
SG5	- M	3 - RFF
RFF	- M	1 - Reference

Function:

To specify a reference.

		EDIFACT	GS1	*	Description
C506	REFERENCE	M	M		
1153	Reference code qualifier	M an3	M		ACK = Bank reference The code value 'ACK' is generated by the ordering customer's bank to identify the debit entry.
1154	Reference identifier	C an70	R		
1156	Document line identifier	C an6	N		
4000	Reference version identifier	C an35	N		
1060	Revision identifier	C an6	N		

Segment Notes:

This segment is used to provide reference numbers related to the transactions contained in the message.

Example:

RFF+ACK:77212'

© Copyright GS1 - 35 - Edition 2014

#### 5. Segments Layout

Segment number: 12

SG4	- M	9999 - LIN-DTM-BUS-MOA-SG5-SG6-SG7-SG10
SG6	- M	1 - FII
FII	- M	1 - Financial institution information

#### Function:

To identify an account and a related financial institution.

		EDIFACT	GS1	*	Description
3035	Party function code qualifier	M an3	M	*	OR = Ordered bank
C078	ACCOUNT HOLDER IDENTIFICATION	С	R		
3194	Account holder identifier	C an35	R		Account number being debited.
3192	Account holder name	C an35	0		
3192	Account holder name	C an35	O		
6345	Currency identification code	C an3	O		ISO 4217 three alpha
C088	INSTITUTION IDENTIFICATION	С	D		In some countries it is possible to identify within the account number the institution name and branch.  Where this is possible the composite C088 will not be required. For international transactions it is recommended that the need for composite C088 should be checked before sending the message.
3433	Institution name code	C an11	0		
1131	Code list identification code	C an17	0		25 = Bank identification
3055	Code list responsible agency code	C an3	D		5 = ISO (International Organization for Standardization)
3434	Institution branch identifier	C an17	O		
1131	Code list identification code	C an17	O		
3055	Code list responsible agency code	C an3	D		
3432	Institution name	C an70	O		
3436	Institution branch location name	C an70	О		
3207	Country name code	C an3	О		ISO 3166 two alpha code

# Segment Notes:

This segment is used to identify the financial institution and account information related to the ordered bank for the debit instruction.

The preferred way to identify a bank and its branch is in machine readable format using data elements 3433 and 3434. When using C088 it is recommended that if data element 3433 is not used that 3432 be used, and that when data element 3434 is not used that data element 3436 be used.

#### Example:

FII+OR+994-3277711:N GEISS+KREDBEBB:25:5'

Segment number: 13

SG4	- M	9999 - LIN-DTM-BUS-MOA-SG5-SG6-SG7-SG10
SG7	- C	5 - FCA-MOA-SG8
FCA	- M	1 - Financial charges allocation

#### Function:

Description of allocation of charges.

		EDIFACT	GS1	*	Description
4471	Settlement means code	M an3	M	*	13 = All charges borne by payee 14 = Each pay own cost 15 = All charges borne by payor
C878	CHARGE/ALLOWANCE ACCOUNT	С	O		
3434	Institution branch identifier	M an17	M		
1131	Code list identification code	C an17	O		25 = Bank identification 154 = Bank branch sorting identification
3055	Code list responsible agency code	C an3	D		5 = ISO (International Organization for Standardization)
3194	Account holder identifier	C an35	О		If this data element is not used the primary account (i.e. the ordered bank account) specified in the FII segment should be used.
6345	Currency identification code	C an3	0		ISO 4217 three alpha

## Segment Notes:

This segment is used to identify the method for allocating charges and allowances, to a Beneficiary or Payee account. It may also identify an account where charges/allowances should be directed when different to the primary account.

#### Example:

FCA+15+DRESDEFF666:25:5'

© Copyright GS1 - 37 - Edition 2014

**DEBMUL** Multiple debit advice message

# 5. Segments Layout

Segment number: 14

SG4	- M	9999 - LIN-DTM-BUS-MOA-SG5-SG6-SG7-SG10
SG7	- C	5 - FCA-MOA-SG8
MOA	- C	2 - Monetary amount

## Function:

To specify a monetary amount.

		EDIFACT	GS1	*	Description
C516	MONETARY AMOUNT	M	M		
5025	Monetary amount type code qualifier	M an3	M		259 = Total charges 260 = Total allowances
5004	Monetary amount	C n35	R		
6345	Currency identification code	C an3	O		ISO 4217 three alpha code
6343	Currency type code qualifier	C an3	N		
4405	Status description code	C an3	N		

## Segment Notes:

This segment is used to specify the value of any charges or allowances associated with the transaction.

Example: MOA+259:150'

© Copyright GS1 **Edition 2014** - 38 -

Segment number: 15

SG4	- M	9999 - LIN-DTM-BUS-MOA-SG5-SG6-SG7-SG10
SG7	- C	5 - FCA-MOA-SG8
SG8	- C	6 - ALC-PCD-MOA-CUX-DTM-SG9
ALC	- M	1 - Allowance or charge

## Function:

To identify allowance or charge details.

		EDIFACT	GS1	*	Description
5463	Allowance or charge code qualifier	M an3	M		A = Allowance C = Charge
C552	ALLOWANCE/CHARGE INFORMATION	С	О		
1230	Allowance or charge identifier	C an35	D		If code '69' is used in DE 5189, the agreement number must be specified in DE 1230.
5189	Allowance or charge identification code	C an3	O		<ul> <li>1 = Handling commission</li> <li>13 = Domicilation commission</li> <li>30 = Bank charges</li> <li>69 = Charge for a customer specific finish</li> </ul>
4471	Settlement means code	C an3	N		
1227	Calculation sequence code	C an3	D		If the allowance or charge is not to be applied against a fixed price then the calculation sequence indicator must be included.
C214	SPECIAL SERVICES IDENTIFICATION	С	O		
7161	Special service description code	C an3	A		
1131	Code list identification code	C an17	0		
3055	Code list responsible agency code	C an3	D		
7160	Special service description	C an35	0		
7160	Special service description	C an35	0		

# Segment Notes:

This segment is used to provide a breakdown of all allowances and charges associated with the transaction.

Example:

ALC+C+:1'

© Copyright GS1 - 39 - Edition 2014

**DEBMUL** Multiple debit advice message

# 5. Segments Layout

Segment number: 16

SG4	- M	9999 - LIN-DTM-BUS-MOA-SG5-SG6-SG7-SG10
SG7	- C	5 - FCA-MOA-SG8
SG8	- C	6 - ALC-PCD-MOA-CUX-DTM-SG9
PCD	- C	1 - Percentage details

Function:

To specify percentage information.

		EDIFACT	GS1	*	Description
C501	PERCENTAGE DETAILS	M	M		
5245	Percentage type code qualifier	M an3	M		3 = Allowance or charge
5482	Percentage	C n10	R		
5249	Percentage basis identification code	C an3	О		
1131	Code list identification code	C an17	О		
3055	Code list responsible agency code	C an3	D		
4405	Status description code	C an3	N		

Segment Notes:

This segment is used to specify the percentage to be used when calculating the allowance or charge.

Example:

PCD+3:4.23'

Segment number: 17

SG4	- M	9999 - LIN-DTM-BUS-MOA-SG5-SG6-SG7-SG10
SG7	- C	5 - FCA-MOA-SG8
SG8	- C	6 - ALC-PCD-MOA-CUX-DTM-SG9
MOA	- C	2 - Monetary amount

## Function:

To specify a monetary amount.

		EDIFACT	GS1	*	Description
C516	MONETARY AMOUNT	M	M		
5025	Monetary amount type code qualifier	M an3	M		8 = Allowance or charge amount 25 = Charge/allowance basis
5004	Monetary amount	C n35	R		
6345	Currency identification code	C an3	O		
6343	Currency type code qualifier	C an3	N		
4405	Status description code	C an3	N		

# Segment Notes:

This segment is used to specify the amount and if necessary the basis amount to be used when calculating the allowances or charges.

## Example:

MOA+8:1400'

© Copyright GS1 - 41 - Edition 2014

Segment number: 18

SG4	- M	9999 - LIN-DTM-BUS-MOA-SG5-SG6-SG7-SG10
SG7	- C	5 - FCA-MOA-SG8
SG8	- C	6 - ALC-PCD-MOA-CUX-DTM-SG9
CUX	- C	1 - Currencies

#### Function:

To specify currencies used in the transaction and relevant details for the rate of exchange.

		EDIFACT	GS1	*	Description
C504	CURRENCY DETAILS	С	R		
6347	Currency usage code qualifier	M an3	M	*	2 = Reference currency
6345	Currency identification code	C an3	R		ISO 4217 three alpha
6343	Currency type code qualifier	C an3	R	*	11 = Payment currency
6348	Currency rate value	C n4	D		
C504	CURRENCY DETAILS	С	D		The second occurrence of this composite is only used if a target currency is being specified.
6347	Currency usage code qualifier	M an3	M	*	3 = Target currency
6345	Currency identification code	C an3	R		ISO 4217 three alpha
6343	Currency type code qualifier	C an3	R	*	4 = Invoicing currency 17 = Charge calculation currency
6348	Currency rate value	C n4	D		
5402	Currency exchange rate	C n12	D		The rate of exchange which applies to the currency. The rate of exchange is only used if a target currency has been identified in the second occurrence of C504.
6341	Exchange rate currency market identifier	C an3	N		

#### Segment Notes:

This segment is used to provide the exchange rate related to the allowances or charges.

The CUX segment is mandatory for international exchanges.

When specifying Reference and Target Currencies for international trade, one occurrence of CUX is all that is required. The reference currency is identified in the first occurrence of composite C504, with the target currency specified in the second occurrence of C504. The rate of exchange between the two is detailed in DE 5402.

The general rule for calculating rate of exchange is as follows;

Reference Currency multiplied by Rate = Target Currency.

#### Example:

CUX+2:EUR:11+3:USD:4+0.90243'

For an international transaction, the payment currency is identified as being Euro with the Invoicing currency as US Dollar. The rate of exchange between the two is 0.90243 Euro to 1 US Dollar.

## Dependency Notes:

6348: This data element are only used when a rate of exchange is provided in data element 5402. When a rate of exchange is provided then at least one currency rate base must be specified.

© Copyright GS1 - 42 - Edition 2014

Segment number: 19

SG4	- M	9999 - LIN-DTM-BUS-MOA-SG5-SG6-SG7-SG10
SG7	- C	5 - FCA-MOA-SG8
SG8	- C	6 - ALC-PCD-MOA-CUX-DTM-SG9
DTM	- C	1 - Date/time/period

Function:

To specify date, and/or time, or period.

		EDIFACT	GS1	*	Description
C507	DATE/TIME/PERIOD	M	M		
2005	Date or time or period function code qualifier	M an3	M	*	134 = Rate of exchange date/time 211 = 360/30 212 = 360/28-31 213 = 365-6/30 214 = 365-6/28-31 215 = 365/28-31 216 = 365/30 273 = Validity period  Code 211 - Calculation is based on year of 360 days, month of 30 days.  Code 212 - Calculation is based on year of 360 days, month of 28-31 days.  Code 213 - Calculation is based on year of 365-6 days, month of 30 days.  Code 214 - Calculation is based on year of 365-6 days, month of 28-31 days.  Code 215 - Calculation is based on year of 365 days, month of 28-31 days.  Code 216 - Calculation is based on year of 365 days, month of 28-31 days.  Code 216 - Calculation is based on year of 365 days, month of 30 days.
2380	Date or time or period value	C an35	R		
2379	Date or time or period format code	C an3	R		102 = CCYYMMDD 107 = DDD 718 = CCYYMMDD-CCYYMMDD

Segment Notes:

This segment is used to specify the date on which a rate of exchange was quoted.

Example: DTM+134:19950601:102'

© Copyright GS1 **Edition 2014** - 43 -

Segment number: 20

SG4	- M	9999 - LIN-DTM-BUS-MOA-SG5-SG6-SG7-SG10
SG7	- C	5 - FCA-MOA-SG8
SG8	- C	6 - ALC-PCD-MOA-CUX-DTM-SG9
SG9	- C	5 - TAX-MOA
TAX	- M	1 - Duty/tax/fee details

Function:

To specify relevant duty/tax/fee information.

		EDIFACT	GS1	*	Description
5283	Duty or tax or fee function code qualifier	M an3	M		5 = Customs duty 6 = Fee 7 = Tax
C241	DUTY/TAX/FEE TYPE	С	D		
5153	Duty or tax or fee type name code	C an3	0		GST = Goods and services tax OTH = Other taxes VAT = Value added tax
1131	Code list identification code	C an17	O		
3055	Code list responsible agency code	C an3	D		
5152	Duty or tax or fee type name	C an35	O		
C533	DUTY/TAX/FEE ACCOUNT DETAIL	С	0		
5289	Duty or tax or fee account code	M an6	M		
1131	Code list identification code	C an17	O		
3055	Code list responsible agency code	C an3	D		
5286	Duty or tax or fee assessment basis value	C an15	0		
C243	DUTY/TAX/FEE DETAIL	С	A		
5279	Duty or tax or fee rate code	C an7	O		
1131	Code list identification code	C an17	O		
3055	Code list responsible agency code	C an3	D		
5278	Duty or tax or fee rate	C an17	R		The actual rate of tax/duty.
5273	Duty or tax or fee rate basis code	C an12	0		
1131	Code list identification code	C an17	O		
3055	Code list responsible agency code	C an3	D		
5305	Duty or tax or fee category code	C an3	D		<ul><li>A = Mixed tax rate</li><li>E = Exempt from tax</li><li>S = Standard rate</li></ul>
3446	Party tax identifier	C an20	O		
1227	Calculation sequence code	C an3	N		

Segment Notes:

This segment is used to specify any taxes associated with the allowances and charges.

**DEBMUL** Multiple debit advice message

# **5. Segments Layout**

Segment number: 20

Example:

TAX+7+VAT+++:::18.5+S'

Dependency Notes:

DE C241 and 5305: Tax types and categories will vary from country to country. They should be defined by

national guidelines.

© Copyright GS1 - 45 - Edition 2014

**DEBMUL** Multiple debit advice message

# 5. Segments Layout

Segment number: 21

SG4	- M	9999 - LIN-DTM-BUS-MOA-SG5-SG6-SG7-SG10
SG7	- C	5 - FCA-MOA-SG8
SG8	- C	6 - ALC-PCD-MOA-CUX-DTM-SG9
SG9	- C	5 - TAX-MOA
MOA	- C	2 - Monetary amount

## Function:

To specify a monetary amount.

		EDIFACT	GS1	*	Description
C516	MONETARY AMOUNT	M	M		
5025	Monetary amount type code qualifier	M an3	M		55 = Duty amount 56 = Duty/tax/fee basis amount 161 = Duty, tax or fee amount
5004	Monetary amount	C n35	R		
6345	Currency identification code	C an3	О		
6343	Currency type code qualifier	C an3	N		
4405	Status description code	C an3	N		

# Segment Notes:

This segment is used to indicate the tax or duty amount for the tax rates specified in the previous TAX segment.

## Example:

MOA+55:6500'

© Copyright GS1 - 46 - Edition 2014

**DEBMUL** Multiple debit advice message

## 5. Segments Layout

Segment number: 22

SG4	- M	9999 - LIN-DTM-BUS-MOA-SG5-SG6-SG7-SG10
SG10	- C	99999 - SEQ-DTM-BUS-FII-SG11-SG12-SG13-SG14-SG15-SG16-SG17-SG20
SEQ	- M	1 - Sequence details

#### Function:

To provide details relating to the sequence.

		EDIFACT	GS1	*	Description
1229	Action request/notification description code	C an3	N		
C286	SEQUENCE INFORMATION	С	R		
1050	Sequence position identifier	M an10	M		
1159	Sequence identifier source code	C an3	N		
1131	Code list identification code	C an17	N		
3055	Code list responsible agency code	C an3	N		

#### Segment Notes:

This segment is used to identify the start of the specification of individual transactions (level C) by means of a sequence number within the current line number. The sequence number should be reset to one for each occurrence of a new line number (in LIN segment).

## Example:

SEQ++1'

© Copyright GS1 - 47 - Edition 2014

**DEBMUL** Multiple debit advice message

# 5. Segments Layout

Segment number: 23

SG4	- M	9999 - LIN-DTM-BUS-MOA-SG5-SG6-SG7-SG10
SG10	- C	99999 - SEQ-DTM-BUS-FII-SG11-SG12-SG13-SG14-SG15-SG16-SG17-SG20
DTM	- C	3 - Date/time/period

#### Function:

To specify date, and/or time, or period.

		EDIFACT	GS1	*	Description
C507	DATE/TIME/PERIOD	M	M		
2005	Date or time or period function code qualifier	M an3	M	*	193 = Execution date 202 = Posting date 209 = Value date
2380	Date or time or period value	C an35	R		
2379	Date or time or period format code	C an3	R		102 = CCYYMMDD

## Segment Notes:

This segment is used to specify dates relevant to the debit side of the transaction.

Example: DTM+202:20020115:102'

© Copyright GS1 - 48 -**Edition 2014** 

Segment number: 24

SG4	- M	9999 - LIN-DTM-BUS-MOA-SG5-SG6-SG7-SG10
SG10	- C	99999 - SEQ-DTM-BUS-FII-SG11-SG12-SG13-SG14-SG15-SG16-SG17-SG20
BUS	- C	1 - Business function

#### Function:

To provide information related to the processing and purpose of a financial message.

		EDIFACT	GS1	*	Description
C521	BUSINESS FUNCTION	С	0		
4027	Business function type code qualifier	M an3	M	*	1 = Underlying business function
4025	Business function code	M an3	M		COM = Commission COS = Costs GDS = Purchase and sale of goods INT = Interest TAX = Tax payment
1131	Code list identification code	C an17	0		
3055	Code list responsible agency code	C an3	D		
4022	Business description	C an70	N		
3279	Geographic area code	C an3	R	*	DO = Domestic IN = International YC4 = European (SWIFT Code)
4487	Financial transaction type code	C an3	0	*	<ul> <li>1 = Clean payment</li> <li>4 = Documentary payment</li> <li>5 = Irrevocable documentary credit</li> <li>6 = Revocable documentary credit</li> <li>7 = Irrevocable and transferable documentary credit</li> <li>8 = Revocable and transferable documentary credit</li> </ul>
C551	BANK OPERATION	C	N		
4383	Bank operation code	M an3			
1131	Code list identification code	C an17			
3055	Code list responsible agency code	C an3			
4463	Intra-company payment indicator code	C an3	N		

## Segment Notes:

This segment is used to provide information related to the type of payment represented by the debit transaction and the underlying reason for payment.

## Example:

BUS+1:GDS+IN+1'

Segment number: 25

SG4	- M	9999 - LIN-DTM-BUS-MOA-SG5-SG6-SG7-SG10
SG10	- C	99999 - SEQ-DTM-BUS-FII-SG11-SG12-SG13-SG14-SG15-SG16-SG17-SG20
FII	- M	2 - Financial institution information

#### Function:

To identify an account and a related financial institution.

		EDIFACT	GS1	*	Description
3035	Party function code qualifier	M an3	M	*	BF = Beneficiary's bank BQ = Cheque drawn bank I1 = Intermediary bank 1
C078	ACCOUNT HOLDER IDENTIFICATION	С	D		When payment is being made by cheque the account details for the beneficiary are not required.
3194	Account holder identifier	C an35	R		Beneficiary account number.
3192	Account holder name	C an35	0		
3192	Account holder name	C an35	0		
6345	Currency identification code	C an3	0		ISO 4217 three alpha
C088	INSTITUTION IDENTIFICATION	С	D		In some countries it is possible to identify within the account number the institution name and branch. Where this is possible the composite C088 will not be required. For international transactions it is recommended that the need for composite C088 should be checked before sending the message. When using C088 it is recommended that if data element 3433 is not used that 3432 be used, and that when data element 3434 is not used that data element 3436 be used.
3433	Institution name code	C an11	A		
1131	Code list identification code	C an17	0		25 = Bank identification
3055	Code list responsible agency code	C an3	D		5 = ISO (International Organization for Standardization)
3434	Institution branch identifier	C an17	0		
1131	Code list identification code	C an17	0		
3055	Code list responsible agency code	C an3	D		
3432	Institution name	C an70	0		
3436	Institution branch location name	C an70	O		
3207	Country name code	C an3	О		ISO 3166 two alpha code

# Segment Notes:

This segment is used to identify the financial institution and account number of the beneficiary.

## Example:

FII+BF+994-3277711:N GEISS+KREDBEBB:25:5'

**DEBMUL** Multiple debit advice message

# 5. Segments Layout

Segment number: 26

SG4	- M	9999 - LIN-DTM-BUS-MOA-SG5-SG6-SG7-SG10
SG10	- C	99999 - SEQ-DTM-BUS-FII-SG11-SG12-SG13-SG14-SG15-SG16-SG17-SG20
SG11	- C	5 - RFF-DTM
RFF	- M	1 - Reference

Function:

To specify a reference.

		EDIFACT	GS1	*	Description
C506	REFERENCE	M	M		
1153	Reference code qualifier	M an3	M		AEK = Payment order number  AIK = Bank's individual transaction reference number  CR = Customer reference number  The code value 'AEK' is used by the ordering customer to uniquely identify each level B of the ordering message (Payment Order). The value put in here should the same as that put in the RFF segment at level B of the ordering message.  The code value 'AIK' is used by the sending bank to uniquely identify each individual debit entry.  The code value 'CR' is used by the ordering customer to uniquely identify each level C of the ordering message (Payment Order). The value put in here should the same as that put in the RFF segment at level C of the ordering message.
1154	Reference identifier	C an70	R		
1156	Document line identifier	C an6	N		
4000	Reference version identifier	C an35	N		
1060	Revision identifier	C an6	N		

Segment Notes:

This segment is used to identify any references related to the debit advice.

Example:

RFF+CR:855144'

© Copyright GS1 - 51 - Edition 2014

**DEBMUL** Multiple debit advice message

# 5. Segments Layout

Segment number: 27

SG4	- M	9999 - LIN-DTM-BUS-MOA-SG5-SG6-SG7-SG10
SG10	- C	99999 - SEQ-DTM-BUS-FII-SG11-SG12-SG13-SG14-SG15-SG16-SG17-SG20
SG11	- C	5 - RFF-DTM
DTM	- C	1 - Date/time/period

## Function:

To specify date, and/or time, or period.

		EDIFACT	GS1	*	Description
C507	DATE/TIME/PERIOD	M	M		
2005	Date or time or period function code qualifier	M an3	M	*	171 = Reference date/time
2380	Date or time or period value	C an35	R		
2379	Date or time or period format code	C an3	R		102 = CCYYMMDD

# Segment Notes:

This segment is used to specify dates relevant to the references provided in the previous RFF segment.

## Example:

DTM+171:20020115:102'

© Copyright GS1 - 52 - Edition 2014

Segment number: 28

SG4	- M	9999 - LIN-DTM-BUS-MOA-SG5-SG6-SG7-SG10
SG10	- C	99999 - SEQ-DTM-BUS-FII-SG11-SG12-SG13-SG14-SG15-SG16-SG17-SG20
SG12	- C	1 - PAI
PAI	- M	1 - Payment instructions

#### Function:

To specify the instructions for payment.

		EDIFACT	GS1	*	Description
C534	PAYMENT INSTRUCTION DETAILS	M	M		
4439	Payment conditions code	C an3	N		
4431	Payment guarantee means code	C an3	N		
4461	Payment means code	C an3	R		10 = In cash 21 = Banker's draft 23 = Bank cheque (issued by a banking or similar establishment) 26 = Local cheque 30 = Credit transfer 50 = Payment by postgiro
1131	Code list identification code	C an17	0		
3055	Code list responsible agency code	C an3	D		
4435	Payment channel code	C an3	R		2 = Air mail 4 = Telex 5 = S.W.I.F.T. 8 = Fedwire 9 = Personal (face-to-face) 11 = Registered mail

# Segment Notes:

This segment is used to specify the method of payment and the payment channel to be used. It is recommended that this segment is only used if no previous agreements are in place between trading partners.

Example:

PAI+::30:::5'

© Copyright GS1 - 53 - Edition 2014

Segment number: 29

SG4	- M	9999 - LIN-DTM-BUS-MOA-SG5-SG6-SG7-SG10
SG10	- C	99999 - SEQ-DTM-BUS-FII-SG11-SG12-SG13-SG14-SG15-SG16-SG17-SG20
SG13	- M	4 - MOA-DTM-RFF
MOA	- M	1 - Monetary amount

## Function:

To specify a monetary amount.

		EDIFACT	GS1	*	Description
C516	MONETARY AMOUNT	M	M		
5025	Monetary amount type code qualifier	M an3	M	*	60 = Final (posted) amount 349 = Pending amount to be booked on account (SWIFT Code) XB5 = Information amount (SWIFT Code)
5004	Monetary amount	C n35	R		
6345	Currency identification code	C an3	O		ISO 4217 three alpha code
6343	Currency type code qualifier	C an3	N		
4405	Status description code	C an3	O		4 = Final 5 = Subject to final payment

# Segment Notes:

This segment is used to specify the amount which has been credited to the beneficiary's account or an amount for information purposes.

## Example:

MOA+349:8000'

© Copyright GS1 - 54 - Edition 2014

**DEBMUL** Multiple debit advice message

# 5. Segments Layout

Segment number: 30

SG4	- M	9999 - LIN-DTM-BUS-MOA-SG5-SG6-SG7-SG10
SG10	- C	99999 - SEQ-DTM-BUS-FII-SG11-SG12-SG13-SG14-SG15-SG16-SG17-SG20
SG13	- M	4 - MOA-DTM-RFF
DTM	- C	2 - Date/time/period

## Function:

To specify date, and/or time, or period.

		EDIFACT	GS1	*	Description
C507	DATE/TIME/PERIOD	M	M		
2005	Date or time or period function code qualifier	M an3	M	*	134 = Rate of exchange date/time 171 = Reference date/time
2380	Date or time or period value	C an35	R		
2379	Date or time or period format code	C an3	R		102 = CCYYMMDD

# Segment Notes:

This segment is used to specify dates relevant to the preceding monetary amount or the following reference.

## Example:

DTM+171:20020115:102'

© Copyright GS1 - 55 - Edition 2014

Segment number: 31

SG4	- M	9999 - LIN-DTM-BUS-MOA-SG5-SG6-SG7-SG10
SG10	- C	99999 - SEQ-DTM-BUS-FII-SG11-SG12-SG13-SG14-SG15-SG16-SG17-SG20
SG13	- M	4 - MOA-DTM-RFF
RFF	- C	1 - Reference

#### Function:

To specify a reference.

		EDIFACT	GS1	*	Description
C506	REFERENCE	M	M		
1153	Reference code qualifier	M an3	M	*	ACX = Banker's acceptance ADB = Matured certificate of deposit ADC = Loan FX = Foreign exchange contract number
1154	Reference identifier	C an70	R		
1156	Document line identifier	C an6	N		
4000	Reference version identifier	C an35	N		
1060	Revision identifier	C an6	N		

## Segment Notes:

This segment is used to identify a transaction negotiated between the beneficiary (or payee) and the beneficiary's bank for use by the multiple debit advice message.

## Example:

RFF+FX:855144'

© Copyright GS1 - 56 - Edition 2014

Segment number: 32

SG4	- M	9999 - LIN-DTM-BUS-MOA-SG5-SG6-SG7-SG10
SG10	- C	99999 - SEQ-DTM-BUS-FII-SG11-SG12-SG13-SG14-SG15-SG16-SG17-SG20
SG14	- C	3 - NAD-CTA-COM
NAD	- M	1 - Name and address

## Function:

To specify the name/address and their related function, either by C082 only and/or unstructured by C058 or structured by C080 thru 3207.

		EDIFACT	GS1	*	Description
3035	Party function code qualifier	M an3	M		BE = Beneficiary P1 = Contact party 1
C082	PARTY IDENTIFICATION DETAILS	С	A		
3039	Party identifier	M an35	M		For identification of parties it is recommended to use GLN - Format n13.
1131	Code list identification code	C an17	0		
3055	Code list responsible agency code	C an3	R	*	9 = GS1
C058	NAME AND ADDRESS	С	0		This composite may only be used to fulfill the requirements of directive 2003/58/EC, article 4.
3124	Name and address description	M an35	M		
3124	Name and address description	C an35	0		
3124	Name and address description	C an35	0		
3124	Name and address description	C an35	0		
3124	Name and address description	C an35	0		
C080	PARTY NAME	С	D		
3036	Party name	M an35	M		Party name in clear text.
3036	Party name	C an35	0		
3036	Party name	C an35	0		
3036	Party name	C an35	0		
3036	Party name	C an35	0		
3045	Party name format code	C an3	0		
C059	STREET	С	D		
3042	Street and number or post office box identifier	M an35	M		Building Name/Number and Street Name
3042	Street and number or post office box identifier	C an35	0		
3042	Street and number or post office box identifier	C an35	О		
3042	Street and number or post office box identifier	C an35	О		
3164	City name	C an35	D		City/Town name, clear text
C819	COUNTRY SUB-ENTITY DETAILS	С	D		
3229	Country sub-entity name code	C an9	0		
1131	Code list identification code	C an17	0		

**DEBMUL** Multiple debit advice message

## 5. Segments Layout

Segment number: 32

		EDIFACT	GS1	*	Description
3055	Code list responsible agency code	C an3	O		
3228	Country sub-entity name	C an70	O		County/State, clear text.
3251	Postal identification code	C an17	D		Postal code
3207	Country name code	C an3	D		ISO two alpha code

## Segment Notes:

This segment is used to identify the beneficiary(ies) of the transaction.

## Example:

NAD+BE+++TOWER PACKAGING LTD'

#### Dependency Notes:

The following composites and data elements are only used when a coded name and address can not be used.

The affected composites and data elements are as follows;

C080 - C059 - 3164 - C819 - 3251 - 3207

© Copyright GS1 - 58 - Edition 2014

**DEBMUL** Multiple debit advice message

# 5. Segments Layout

Segment number: 33

SG4	- M	9999 - LIN-DTM-BUS-MOA-SG5-SG6-SG7-SG10
SG10	- C	99999 - SEQ-DTM-BUS-FII-SG11-SG12-SG13-SG14-SG15-SG16-SG17-SG20
SG14	- C	3 - NAD-CTA-COM
CTA	- C	1 - Contact information

## Function:

To identify a person or a department to whom communication should be directed.

		EDIFACT	GS1	*	Description
3139	Contact function code	C an3	R		IC = Information contact
C056	DEPARTMENT OR EMPLOYEE DETAILS	С	O		
3413	Department or employee name code	C an17	O		
3412	Department or employee name	C an35	O		

## Segment Notes:

This segment is used to provide contact details relevant for the party identified in the previous NAD segment.

## Example:

CTA+IC+:T. WRIGHT'

© Copyright GS1 - 59 - Edition 2014

**DEBMUL** Multiple debit advice message

# 5. Segments Layout

Segment number: 34

SG4	- M	9999 - LIN-DTM-BUS-MOA-SG5-SG6-SG7-SG10
SG10	- C	99999 - SEQ-DTM-BUS-FII-SG11-SG12-SG13-SG14-SG15-SG16-SG17-SG20
SG14	- C	3 - NAD-CTA-COM
COM	- C	5 - Communication contact

## Function:

To identify a communication number of a department or a person to whom communication should be directed.

		EDIFACT	GS1	*	Description
C076	COMMUNICATION CONTACT	M	M		
3148	Communication address identifier	M an512	M		
3155	Communication address code qualifier	M an3	M		CA = Cable address EI = EDI EM = Electronic mail TE = Telephone AO = Uniform Resource Location (URL)

# Segment Notes:

This segment is used to provide communications details relevant to the contact identified in the CTA segment.

## Example:

COM+003212187674:FX'

Segment number: 35

SG4	- M	9999 - LIN-DTM-BUS-MOA-SG5-SG6-SG7-SG10
SG10	- C	99999 - SEQ-DTM-BUS-FII-SG11-SG12-SG13-SG14-SG15-SG16-SG17-SG20
SG15	- C	3 - INP-FTX-DTM
INP	- M	1 - Parties and instruction

#### Function:

To specify parties to an instruction, the instruction, or both.

		EDIFACT	GS1	*	Description
C849	PARTIES TO INSTRUCTION	С	A		
3301	Enacting party identifier	M an35	M		3 = Beneficiary's bank
3285	Instruction receiving party identifier	C an35	O		4 = Beneficiary 5 = Contact party 1
C522	INSTRUCTION	С	О		
4403	Instruction type code qualifier	M an3	M		1 = Action required
4401	Instruction description code	C an3	O		AD = Advise AP = Advise by phone AJ = Advise by fax (SWIFT Code) EX = Expedite
1131	Code list identification code	C an17	O		
3055	Code list responsible agency code	C an3	D		
4400	Instruction description	C an35	N		
C850	STATUS OF INSTRUCTION	С	N		
4405	Status description code	M an3			
3036	Party name	C an35			
1229	Action request/notification description code	C an3	N		

## Segment Notes:

This segment is used to identify the party who must carry out an instruction from the ordering customer, and the party to whom the instruction is intended.

DE's 3301 and 3285: As these data elements are being used to provide coded information it is recommended that their format and length be restricted to an..3.

Example:

INP+3:4+1:AP'

Segment number: 36

SG4	- M	9999 - LIN-DTM-BUS-MOA-SG5-SG6-SG7-SG10
SG10	- C	99999 - SEQ-DTM-BUS-FII-SG11-SG12-SG13-SG14-SG15-SG16-SG17-SG20
SG15	- C	3 - INP-FTX-DTM
FTX	- C	1 - Free text

#### Function:

To provide free form or coded text information.

		EDIFACT	GS1	*	Description
4451	Text subject code qualifier	M an3	M		AAG = Party instructions
4453	Free text function code	C an3	N		
C107	TEXT REFERENCE	С	D		This composite is only used when trading partners have agreed to use mutually defined code values.
4441	Free text value code	M an17	M		Coded reference to standard text between partners.
1131	Code list identification code	C an17	О		
3055	Code list responsible agency code	C an3	D		86 = Assigned by party originating the message
C108	TEXT LITERAL	С	D		This composite is only used if coded text can not be used.
4440	Free text value	Man512	M		
4440	Free text value	C an512	0		
4440	Free text value	C an512	0		
4440	Free text value	C an512	0		
4440	Free text value	C an512	0		
3453	Language name code	C an3	D		ISO 639 two alpha code. This data element is only used when non coded free text has been provided in data element C108.
4447	Free text format code	C an3	N		

## Segment Notes:

This segment is used to provide additional coded or free text instructions to those provided in the INP segment. Use of this segment in free form is not recommended since in most cases it inhibits automatic processing of the multiple debit advice. Coded references to standard texts is an available functionality which enables automatic processing and reduces transmission and processing overheads. Standard texts should be mutually defined among trading partners and can be used to cover legal and other requirements.

#### Example:

FTX+AAG+++FUNDS TRANSFERRED TO NUMBER 1 ACCOUNT'

Segment number: 37

SG4	- M	9999 - LIN-DTM-BUS-MOA-SG5-SG6-SG7-SG10
SG10	- C	99999 - SEQ-DTM-BUS-FII-SG11-SG12-SG13-SG14-SG15-SG16-SG17-SG20
SG15	- C	3 - INP-FTX-DTM
DTM	- C	2 - Date/time/period

#### Function:

To specify date, and/or time, or period.

		EDIFACT	GS1	*	Description
C507	DATE/TIME/PERIOD	M	M		
2005	Date or time or period function code qualifier	M an3	М		174 = Advise after date/time 175 = Advise before date/time 176 = Advise completed date/time 177 = Advise on date/time
2380	Date or time or period value	C an35	R		
2379	Date or time or period format code	C an3	R		102 = CCYYMMDD 203 = CCYYMMDDHHMM

# Segment Notes:

This segment is used to specify the earliest and latest dates by which the instructions must be carried out.

## Example:

DTM+175:200206171000:203'

Advise before 10am on the 17th of June 2002.

© Copyright GS1 - 63 - Edition 2014

Segment number: 38

SG4	- M	9999 - LIN-DTM-BUS-MOA-SG5-SG6-SG7-SG10
SG10	- C	99999 - SEQ-DTM-BUS-FII-SG11-SG12-SG13-SG14-SG15-SG16-SG17-SG20
SG16	- C	10 - GIS-MOA-LOC-NAD-RCS-FTX
GIS	- M	1 - General indicator

#### Function:

To transmit a processing indicator.

#### Notes

1. This segment will be removed effective with directory D.02B.

		EDIFACT	GS1	*	Description
C529	PROCESSING INDICATOR	M	M		
7365	Processing indicator description code	M an3	M	*	<ul><li>10 = Declaration requested</li><li>37 = Complete information</li></ul>
1131	Code list identification code	C an17	N		
3055	Code list responsible agency code	C an3	N		
7187	Process type description code	C an17	N		

## Segment Notes:

This segment is used to indicate that the information contained in the following segments will be passed on to and processed by the central and regulatory party identified in the NAD segment.

Note: The use of this segment group is subject to regulations stipulated by regulatory authorities, e.g. Central Bank.

Example:

GIS+10'

© Copyright GS1 - 64 - Edition 2014

**DEBMUL** Multiple debit advice message

# 5. Segments Layout

Segment number: 39

SG4	- M	9999 - LIN-DTM-BUS-MOA-SG5-SG6-SG7-SG10
SG10	- C	99999 - SEQ-DTM-BUS-FII-SG11-SG12-SG13-SG14-SG15-SG16-SG17-SG20
SG16	- C	10 - GIS-MOA-LOC-NAD-RCS-FTX
MOA	- C	1 - Monetary amount

#### Function:

To specify a monetary amount.

		EDIFACT	GS1	*	Description
C516	MONETARY AMOUNT	M	M		
5025	Monetary amount type code qualifier	M an3	M		139 = Total payment amount
5004	Monetary amount	C n35	R		
6345	Currency identification code	C an3	0		ISO 4217 three alpha code
6343	Currency type code qualifier	C an3	0		11 = Payment currency
4405	Status description code	C an3	N		

# Segment Notes:

This segment is used to specify monetary amounts which must be reported to the regulatory party identified in the NAD segment.

## Example:

MOA+139:125000:EUR:11'

© Copyright GS1 - 65 - Edition 2014

**DEBMUL** Multiple debit advice message

## 5. Segments Layout

Segment number: 40

SG4	- M	9999 - LIN-DTM-BUS-MOA-SG5-SG6-SG7-SG10
SG10	- C	99999 - SEQ-DTM-BUS-FII-SG11-SG12-SG13-SG14-SG15-SG16-SG17-SG20
SG16	- C	10 - GIS-MOA-LOC-NAD-RCS-FTX
LOC	- C	2 - Place/location identification

Function:

To identify a place or a location and/or related locations.

		EDIFACT	GS1	*	Description
3227	Location function code qualifier	M an3	M		27 = Country of origin 28 = Country of destination of goods 39 = Country of production 40 = Country of trading
C517	LOCATION IDENTIFICATION	С	A		
3225	Location name code	C an25	A		For country identification see ISO 3166 two alpha code, DE 3207
1131	Code list identification code	C an17	O		
3055	Code list responsible agency code	C an3	D		5 = ISO (International Organization for Standardization) 9 = GS1 DE 3055 must be used if DE 3225 is used and does not contain an UN/LOCODE.
3224	Location name	C an256	o		
C519	RELATED LOCATION ONE IDENTIFICATION	С	N		
3223	First related location name code	C an25			
1131	Code list identification code	C an17			
3055	Code list responsible agency code	C an3			
3222	First related location name	C an70			
C553	RELATED LOCATION TWO IDENTIFICATION	С	N		
3233	Second related location name code	C an25			
1131	Code list identification code	C an17			
3055	Code list responsible agency code	C an3			
3232	Second related location name	C an70			
5479	Relation code	C an3	N		

Segment Notes:

This segment is used to indicate any locations relevant to the regulatory party identified in the NAD segment.

Example:

LOC+39+BE::5'

Goods were produced in Belgium.

Segment number: 41

SG4	- M	9999 - LIN-DTM-BUS-MOA-SG5-SG6-SG7-SG10
SG10	- C	99999 - SEQ-DTM-BUS-FII-SG11-SG12-SG13-SG14-SG15-SG16-SG17-SG20
SG16	- C	10 - GIS-MOA-LOC-NAD-RCS-FTX
NAD	- C	1 - Name and address

## Function:

To specify the name/address and their related function, either by C082 only and/or unstructured by C058 or structured by C080 thru 3207.

		EDIFACT	GS1	*	Description
3035	Party function code qualifier	M an3	M	*	RA = Central bank or regulatory authority
C082	PARTY IDENTIFICATION DETAILS	С	A		
3039	Party identifier	M an35	M		For identification of parties it is recommended to use GLN - Format n13.
1131	Code list identification code	C an17	0		
3055	Code list responsible agency code	C an3	R	*	9 = GS1
C058	NAME AND ADDRESS	С	О		This composite may only be used to fulfill the requirements of directive 2003/58/EC, article 4.
3124	Name and address description	M an35	M		
3124	Name and address description	C an35	0		
3124	Name and address description	C an35	0		
3124	Name and address description	C an35	0		
3124	Name and address description	C an35	0		
C080	PARTY NAME	C	D		
3036	Party name	M an35	M		Party name in clear text.
3036	Party name	C an35	О		
3036	Party name	C an35	O		
3036	Party name	C an35	O		
3036	Party name	C an35	O		
3045	Party name format code	C an3	O		
C059	STREET	С	D		
3042	Street and number or post office box identifier	M an35	M		Building Name/Number and Street
3042	Street and number or post office box identifier	C an35	О		Name and/or P.O. Box.
3042	Street and number or post office box identifier	C an35	О		
3042	Street and number or post office box identifier	C an35	О		
3164	City name	C an35	D		City/town name, clear text
C819	COUNTRY SUB-ENTITY DETAILS	С	D		
3229	Country sub-entity name code	C an9	0		
1131	Code list identification code	C an17	0		

Segment number: 41

		EDIFACT	GS1	*	Description
3055	Code list responsible agency code	C an3	О		
3228	Country sub-entity name	C an70	0		County/State, clear text.
3251	Postal identification code	C an17	D		Postal code
3207	Country name code	C an3	D		ISO 3166 two alpha code

## Segment Notes:

This segment is used to identify the central and regulatory authority specifying the regulatory information detailed in the GIS and FTX segments.

## Example:

NAD+RA+5422331123459::9'

## Dependency Notes:

The following composites and data elements are only used when a coded name and address can not be used.

The affected composites and data elements are as follows;

C080 - C059 - 3164 - 3228 - 3251 - 3207

Segment number: 42

SG4	- M	9999 - LIN-DTM-BUS-MOA-SG5-SG6-SG7-SG10
SG10	- C	99999 - SEQ-DTM-BUS-FII-SG11-SG12-SG13-SG14-SG15-SG16-SG17-SG20
SG16	- C	10 - GIS-MOA-LOC-NAD-RCS-FTX
RCS	- C	1 - Requirements and conditions

#### Function:

To specify sector/subject requirements and conditions.

		EDIFACT	GS1	*	Description
7293	Sector area identification code qualifier	M an3	M	*	25 = Banking sector
C550	REQUIREMENT/CONDITION IDENTIFICATION	С	A		
7295	Requirement or condition description identifier	M an17	M		As no EDIFACT code values exist for this data element it is recommended that nationally agreed codes be formulated to identify the requirements and conditions possible due to regulatory requirements.
1131	Code list identification code	C an17	О		
3055	Code list responsible agency code	C an3	D		86 = Assigned by party originating the message
7294	Requirement or condition description	C an35	O		
1229	Action request/notification description code	C an3	N		
3207	Country name code	C an3	N		

## Segment Notes:

This segment is used to indicate any requirements and conditions related to the transaction which is being reported to the regulatory authorities.

#### Example:

RCS+25+AB1::86'

Code assigned by the message sender indicating that the requirements and conditions relate to regulatory requirements to report the payment of amount in excess of a certain amount.

**DEBMUL** Multiple debit advice message

## 5. Segments Layout

Segment number: 43

SG4	- M	9999 - LIN-DTM-BUS-MOA-SG5-SG6-SG7-SG10
SG10	- C	99999 - SEQ-DTM-BUS-FII-SG11-SG12-SG13-SG14-SG15-SG16-SG17-SG20
SG16	- C	10 - GIS-MOA-LOC-NAD-RCS-FTX
FTX	- C	10 - Free text

#### Function:

To provide free form or coded text information.

		EDIFACT	GS1	*	Description
4451	Text subject code qualifier	M an3	M	*	REG = Regulatory information
4453	Free text function code	C an3	N		
C107	TEXT REFERENCE	С	D		This composite is only used when trading partners have agreed to use mutually defined code values.
4441	Free text value code	M an17	M		A code identifying standard text agreed between partners.
1131	Code list identification code	C an17	O		
3055	Code list responsible agency code	C an3	D		
C108	TEXT LITERAL	С	D		This composite is only used if coded text can not be used.
4440	Free text value	M an512	M		
4440	Free text value	C an512	0		
4440	Free text value	C an512	0		
4440	Free text value	C an512	0		
4440	Free text value	C an512	0		
3453	Language name code	C an3	D		ISO 639 two alpha code. This data element is only used when non coded free text has been provided in data element C108.
4447	Free text format code	C an3	N		

# Segment Notes:

This segment is used to provide free or coded text information required by the regulatory authorities. The form and content of this segment is dependent upon the central bank or regulatory authority's requirements. Use of this segment in free form is not recommended since in most cases it inhibits automatic processing of the multiple debit advice. Coded references to standard texts is an available functionality which enables automatic processing and reduces transmission and processing overheads. Standard texts should be mutually defined among trading partners and can be used to cover legal and other requirements.

### Example:

FTX+REG+++SUBJECT TO EUROPEAN CENTRAL BANK REGULATIONS'

Segment number: 44

SG4	- M	9999 - LIN-DTM-BUS-MOA-SG5-SG6-SG7-SG10
SG10	- C	99999 - SEQ-DTM-BUS-FII-SG11-SG12-SG13-SG14-SG15-SG16-SG17-SG20
SG17	- C	5 - FCA-MOA-SG18
FCA	- M	1 - Financial charges allocation

#### Function:

Description of allocation of charges.

		EDIFACT	GS1	*	Description
4471	Settlement means code	M an3	M	*	<ul> <li>13 = All charges borne by payee</li> <li>14 = Each pay own cost</li> <li>15 = All charges borne by payor</li> </ul>
C878	CHARGE/ALLOWANCE ACCOUNT	С	O		
3434	Institution branch identifier	M an17	M		
1131	Code list identification code	C an17	R	*	25 = Bank identification 154 = Bank branch sorting identification
3055	Code list responsible agency code	C an3	R		5 = ISO (International Organization for Standardization)
3194	Account holder identifier	C an35	0		If this data element is not used the primary account (i.e. the ordered bank account) specified in the FII segment should be used.
6345	Currency identification code	C an3	О		ISO 4217 three alpha

# Segment Notes:

This segment is used to identify the method for allocating charges and allowances, to a Beneficiary or Payee account. It may also identify an account where charges/allowances should be directed when different to the primary account.

## Example:

FCA+15+DRESDEFF666:25:5'

© Copyright GS1 - 71 - Edition 2014

**DEBMUL** Multiple debit advice message

# 5. Segments Layout

Segment number: 45

SG4	- M	9999 - LIN-DTM-BUS-MOA-SG5-SG6-SG7-SG10
SG10	- C	99999 - SEQ-DTM-BUS-FII-SG11-SG12-SG13-SG14-SG15-SG16-SG17-SG20
SG17	- C	5 - FCA-MOA-SG18
MOA	- C	2 - Monetary amount

## Function:

To specify a monetary amount.

		EDIFACT	GS1	*	Description
C516	MONETARY AMOUNT	M	M		
5025	Monetary amount type code qualifier	M an3	M	*	259 = Total charges 260 = Total allowances
5004	Monetary amount	C n35	R		
6345	Currency identification code	C an3	0		ISO 4217 three alpha code
6343	Currency type code qualifier	C an3	N		
4405	Status description code	C an3	N		

# Segment Notes:

This segment is used to specify the value of any charges or allowances associated with the transaction.

## Example:

MOA+259:150'

© Copyright GS1 - 72 - Edition 2014

**DEBMUL** Multiple debit advice message

# 5. Segments Layout

Segment number: 46

SG4	- M	9999 - LIN-DTM-BUS-MOA-SG5-SG6-SG7-SG10
SG10	- C	99999 - SEQ-DTM-BUS-FII-SG11-SG12-SG13-SG14-SG15-SG16-SG17-SG20
SG17	- C	5 - FCA-MOA-SG18
SG18	- C	20 - ALC-PCD-MOA-CUX-DTM-SG19
ALC	- M	1 - Allowance or charge

Function:

To identify allowance or charge details.

		EDIFACT	GS1	*	Description
5463	Allowance or charge code qualifier	M an3	M		A = Allowance C = Charge
C552	ALLOWANCE/CHARGE INFORMATION	С	0		
1230	Allowance or charge identifier	C an35	D		If code '69' is used in DE 5189, the agreement number must be specified in DE 1230.
5189	Allowance or charge identification code	C an3	O		1 = Handling commission 13 = Domicilation commission 30 = Bank charges 69 = Charge for a customer specific finish
4471	Settlement means code	C an3	N		
1227	Calculation sequence code	C an3	D		If the allowance or charge is not to be applied against a fixed price then the calculation sequence indicator must be included.
C214	SPECIAL SERVICES IDENTIFICATION	С	O		
7161	Special service description code	C an3	A		
1131	Code list identification code	C an17	0		
3055	Code list responsible agency code	C an3	D		
7160	Special service description	C an35	0		
7160	Special service description	C an35	0		

Segment Notes:

This segment is used to provide a breakdown of all allowances and charges associated with the transaction.

Example:

ALC+C+:1'

© Copyright GS1 - 73 - Edition 2014

**DEBMUL** Multiple debit advice message

# 5. Segments Layout

Segment number: 47

SG4	- M	9999 - LIN-DTM-BUS-MOA-SG5-SG6-SG7-SG10
SG10	- C	99999 - SEQ-DTM-BUS-FII-SG11-SG12-SG13-SG14-SG15-SG16-SG17-SG20
SG17	- C	5 - FCA-MOA-SG18
SG18	- C	20 - ALC-PCD-MOA-CUX-DTM-SG19
PCD	- C	1 - Percentage details

# Function:

To specify percentage information.

		EDIFACT	GS1	*	Description
C501	PERCENTAGE DETAILS	M	M		
5245	Percentage type code qualifier	M an3	M		3 = Allowance or charge
5482	Percentage	C n10	R		
5249	Percentage basis identification code	C an3	O		
1131	Code list identification code	C an17	O		
3055	Code list responsible agency code	C an3	D		
4405	Status description code	C an3	N		

# Segment Notes:

This segment is used to specify the percentage to be used when calculating the allowance or charge.

Example: PCD+3:4.23'

© Copyright GS1 - 74 -**Edition 2014** 

Segment number: 48

SG4	- M	9999 - LIN-DTM-BUS-MOA-SG5-SG6-SG7-SG10
SG10	- C	99999 - SEQ-DTM-BUS-FII-SG11-SG12-SG13-SG14-SG15-SG16-SG17-SG20
SG17	- C	5 - FCA-MOA-SG18
SG18	- C	20 - ALC-PCD-MOA-CUX-DTM-SG19
MOA	- C	2 - Monetary amount

# Function:

To specify a monetary amount.

		EDIFACT	GS1	*	Description
C516	MONETARY AMOUNT	M	M		
5025	Monetary amount type code qualifier	M an3	M		8 = Allowance or charge amount 25 = Charge/allowance basis
5004	Monetary amount	C n35	R		
6345	Currency identification code	C an3	О		
6343	Currency type code qualifier	C an3	N		
4405	Status description code	C an3	N		

## Segment Notes:

This segment is used to specify the amount and if necessary the basis amount to be used when calculating the allowances or charges.

# Example:

MOA+8:1400'

© Copyright GS1 - 75 - Edition 2014

Segment number: 49

SG4	- M	9999 - LIN-DTM-BUS-MOA-SG5-SG6-SG7-SG10
SG10	- C	99999 - SEQ-DTM-BUS-FII-SG11-SG12-SG13-SG14-SG15-SG16-SG17-SG20
SG17	- C	5 - FCA-MOA-SG18
SG18	- C	20 - ALC-PCD-MOA-CUX-DTM-SG19
CUX	- C	1 - Currencies

#### Function:

To specify currencies used in the transaction and relevant details for the rate of exchange.

		EDIFACT	GS1	*	Description
C504	CURRENCY DETAILS	С	R		
6347	Currency usage code qualifier	M an3	M	*	2 = Reference currency
6345	Currency identification code	C an3	R		ISO 4217 three alpha
6343	Currency type code qualifier	C an3	R	*	11 = Payment currency
6348	Currency rate value	C n4	D		
C504	CURRENCY DETAILS	С	D		The second occurrence of this composite is only used if a target currency is being specified.
6347	Currency usage code qualifier	M an3	M	*	3 = Target currency
6345	Currency identification code	C an3	R		ISO 4217 three alpha
6343	Currency type code qualifier	C an3	R	*	4 = Invoicing currency 17 = Charge calculation currency
6348	Currency rate value	C n4	D		
5402	Currency exchange rate	C n12	D		The rate of exchange which applies to the currency. The rate of exchange is only used if a target currency has been identified in the second occurrence of C504.
6341	Exchange rate currency market identifier	C an3	N		

#### Segment Notes:

This segment is used to provide the exchange rate related to the allowances or charges.

The CUX segment is mandatory for international exchanges.

This segment is used to provide the exchange rate related to the allowances or charges.

When specifying Reference and Target Currencies for international trade, one occurrence of CUX is all that is required. The reference currency is identified in the first occurrence of composite C504, with the target currency specified in the second occurrence of C504. The rate of exchange between the two is detailed in DE 5402.

The general rule for calculating rate of exchange is as follows;

Reference Currency multiplied by Rate = Target Currency.

## Example:

CUX+2:EUR:11+3:USD:4+0.90243'

For an international transaction, the payment currency is identified as being Euro with the Invoicing currency as US Dollar. The rate of exchange between the two is 0.90243 Euro to 1 US Dollar.

#### Dependency Notes:

6348: This data element are only used when a rate of exchange is provided in data element 5402. When a rate of exchange is provided then at least one currency rate base must be specified.

Segment number: 50

SG4	- M	9999 - LIN-DTM-BUS-MOA-SG5-SG6-SG7-SG10	
SG10	- C	99999 - SEQ-DTM-BUS-FII-SG11-SG12-SG13-SG14-SG15-SG16-SG17-SG20	
SG17	- C	5 - FCA-MOA-SG18	
SG18	- C	20 - ALC-PCD-MOA-CUX-DTM-SG19	
DTM	- C	1 - Date/time/period	

# Function:

To specify date, and/or time, or period.

		EDIFACT	GS1	*	Description
C507	DATE/TIME/PERIOD	M	M		
2005	Date or time or period function code qualifier	M an3	M	*	134 = Rate of exchange date/time 211 = 360/30 212 = 360/28-31 213 = 365-6/30 214 = 365-6/28-31 215 = 365/28-31 216 = 365/30 273 = Validity period Code 211 - Calculation is based on year of 360 days, month of 30 days. Code 212 - Calculation is based on year of 360 days, month of 28-31 days. Code 213 - Calculation is based on year of 365-6 days, month of 30 days. Code 214 - Calculation is based on year of 365-6 days, month of 28-31 days. Code 215 - Calculation is based on year of 365 days, month of 28-31 days. Code 216 - Calculation is based on year of 365 days, month of 28-31 days. Code 216 - Calculation is based on year of 365 days, month of 30 days.
2380	Date or time or period value	C an35	R		
2379	Date or time or period format code	C an3	R		102 = CCYYMMDD 107 = DDD 718 = CCYYMMDD-CCYYMMDD

# Segment Notes:

This segment is used to specify the date on which a rate of exchange was quoted.

# Example:

DTM+134:19950601:102'

© Copyright GS1 - 77 - Edition 2014

Segment number: 51

SG4	- M	9999 - LIN-DTM-BUS-MOA-SG5-SG6-SG7-SG10
SG10	- C	99999 - SEQ-DTM-BUS-FII-SG11-SG12-SG13-SG14-SG15-SG16-SG17-SG20
SG17	- C	5 - FCA-MOA-SG18
SG18	- C	20 - ALC-PCD-MOA-CUX-DTM-SG19
SG19	- C	5 - TAX-MOA
TAX	- M	1 - Duty/tax/fee details

## Function:

To specify relevant duty/tax/fee information.

		EDIFACT	GS1	*	Description
5283	Duty or tax or fee function code qualifier	M an3	M		5 = Customs duty 6 = Fee 7 = Tax
C241	DUTY/TAX/FEE TYPE	С	D		
5153	Duty or tax or fee type name code	C an3	O		GST = Goods and services tax OTH = Other taxes VAT = Value added tax
1131	Code list identification code	C an17	О		
3055	Code list responsible agency code	C an3	D		
5152	Duty or tax or fee type name	C an35	О		
C533	DUTY/TAX/FEE ACCOUNT DETAIL	С	О		
5289	Duty or tax or fee account code	M an6	M		
1131	Code list identification code	C an17	O		
3055	Code list responsible agency code	C an3	D		
5286	Duty or tax or fee assessment basis value	C an15	O		
C243	DUTY/TAX/FEE DETAIL	С	A		
5279	Duty or tax or fee rate code	C an7	0		
1131	Code list identification code	C an17	0		
3055	Code list responsible agency code	C an3	D		
5278	Duty or tax or fee rate	C an17	R		The actual rate of tax/duty.
5273	Duty or tax or fee rate basis code	C an12	O		
1131	Code list identification code	C an17	0		
3055	Code list responsible agency code	C an3	D		
5305	Duty or tax or fee category code	C an3	D		<ul><li>A = Mixed tax rate</li><li>E = Exempt from tax</li><li>S = Standard rate</li></ul>
3446	Party tax identifier	C an20	0		
1227	Calculation sequence code	C an3	N		

**DEBMUL** Multiple debit advice message

# **5. Segments Layout**

Segment number: 51

This segment is used to specify any taxes associated with the allowances and charges.

Example:

TAX+7+VAT+++:::18.5+S'

Dependency Notes:

DE C241 and 5305: Tax types and categories will vary from country to country. They should be defined by national guidelines.

© Copyright GS1 - 79 - Edition 2014

Segment number: 52

SG4	- M	9999 - LIN-DTM-BUS-MOA-SG5-SG6-SG7-SG10
SG10	- C	99999 - SEQ-DTM-BUS-FII-SG11-SG12-SG13-SG14-SG15-SG16-SG17-SG20
SG17	- C	5 - FCA-MOA-SG18
SG18	- C	20 - ALC-PCD-MOA-CUX-DTM-SG19
SG19	- C	5 - TAX-MOA
MOA	- C	2 - Monetary amount

#### Function:

To specify a monetary amount.

		EDIFACT	GS1	*	Description
C516	MONETARY AMOUNT	M	M		
5025	Monetary amount type code qualifier	M an3	M		55 = Duty amount 56 = Duty/tax/fee basis amount 161 = Duty, tax or fee amount
5004	Monetary amount	C n35	R		
6345	Currency identification code	C an3	O		
6343	Currency type code qualifier	C an3	N		
4405	Status description code	C an3	N		

## Segment Notes:

This segment is used to indicate the tax or duty amount for the tax rates specified in the previous TAX segment.

# Example:

MOA+55:6500'

© Copyright GS1 - 80 - Edition 2014

Segment number: 53

SG4	- M	9999 - LIN-DTM-BUS-MOA-SG5-SG6-SG7-SG10
SG10	- C	99999 - SEQ-DTM-BUS-FII-SG11-SG12-SG13-SG14-SG15-SG16-SG17-SG20
SG20	- C	1 - PRC-FTX-SG21-SG27
PRC	- M	1 - Process identification

Function:

To identify a process.

		EDIFACT	GS1	*	Description
C242	PROCESS TYPE AND DESCRIPTION	С	R		
7187	Process type description code	M an17	M	*	8 = Processing of structured information 9 = Processing of identical information in structured and unstructured form 11 = Processing of unstructured information 8 - The information following this segment is presented in a structured format using segments such as the DOC and MOA in segment group 21. 9 - The information following this segment is presented in both an unstructured format, and has the same content and meaning, using the following FTX segment, and a structured format using segments such as the DOC and MOA in segment group 21. This code is required so as the receiving bank can decide which format (EDIFACT or SWIFT) to use when transmitting the information to the beneficiary's bank. 11 - The information following this segment is presented in an unstructured format using the following FTX segment.
1131	Code list identification code	C an17	O		
3055	Code list responsible agency code	C an3	О		
7186	Process type description	C an35	0		
7186	Process type description	C an35	0		
C830	PROCESS IDENTIFICATION DETAILS	С	N		
7191	Process description code	C an17			
1131	Code list identification code	C an17			
3055	Code list responsible agency code	C an3			
7190	Process description	C an70			

# Segment Notes:

This segment is used to provide processing information related to the debit advice.

It should be noted that information sent in groups 21 through 27 is generated by the ordering party and is simply forwarded to the beneficiary via the intermediary bank(s) without amendment.

Example:

PRC+8'

**DEBMUL** Multiple debit advice message

## 5. Segments Layout

Segment number: 54

SG4	- M	9999 - LIN-DTM-BUS-MOA-SG5-SG6-SG7-SG10
SG10	- C	99999 - SEQ-DTM-BUS-FII-SG11-SG12-SG13-SG14-SG15-SG16-SG17-SG20
SG20	- C	1 - PRC-FTX-SG21-SG27
FTX	- C	5 - Free text

#### Function:

To provide free form or coded text information.

		EDIFACT	GS1	*	Description
4451	Text subject code qualifier	M an3	M		PMT = Payment information
4453	Free text function code	C an3	N		
C107	TEXT REFERENCE	С	D		This composite is only used when trading partners have agreed to use mutually defined code values.
4441	Free text value code	M an17	M		A code identifying standard text agreed between trading partners.
1131	Code list identification code	C an17	0		
3055	Code list responsible agency code	C an3	D		
C108	TEXT LITERAL	С	D		This composite is only used if coded text can not be used.
4440	Free text value	Man512	M		
4440	Free text value	C an512	0		
4440	Free text value	C an512	0		
4440	Free text value	C an512	0		
4440	Free text value	C an512	0		
3453	Language name code	C an3	D		ISO 639 two alpha code. This data element is only used when non coded free text has been provided in data element C108.
4447	Free text format code	C an3	N		

# Segment Notes:

This segment is used to provide free or coded text information related to the processing of the payment. Use of this segment in free form is not recommended since in most cases it inhibits automatic processing of the multiple debit advice. Coded references to standard texts is an available functionality which enables automatic processing and reduces transmission and processing overheads. Standard texts should be mutually defined among trading partners and can be used to cover legal and other requirements.

#### Example:

FTX+PMT+++PAYMENT RELATES TO ACCUMULATED INVOICES JAN 1995'

© Copyright GS1 - 82 - Edition 2014

Segment number: 55

SG4	- M	9999 - LIN-DTM-BUS-MOA-SG5-SG6-SG7-SG10
SG10	- C	99999 - SEQ-DTM-BUS-FII-SG11-SG12-SG13-SG14-SG15-SG16-SG17-SG20
SG20	- C	1 - PRC-FTX-SG21-SG27
SG21	- C	9999 - DOC-MOA-RFF
DOC	- M	1 - Document/message details

Function:

To identify documents and details directly related to it.

		EDIFACT	GS1	*	Description
C002	DOCUMENT/MESSAGE NAME	M	M		
1001	Document name code	C an3	R		82 = Metered services invoice
					83 = Credit note related to financial
					adjustments
					84 = Debit note related to financial
					adjustments 380 = Commercial invoice
					381 = Credit note - goods and services
					383 = Debit note - goods and services
					385 = Consolidated invoice
					386 = Prepayment invoice
					389 = Self-billed invoice
			_		390 = Delcredere invoice
1131	Code list identification code	C an17	О		
3055	Code list responsible agency code	C an3	D		
1000	Document name	C an35	N		
C503	DOCUMENT/MESSAGE DETAILS	С	R		
1004	Document identifier	C an35	R		
1373	Document status code	C an3	O		2 = Accompanying goods
					4 = To arrive by separate EDI message
					6 = To arrive by manual means
1366	Document source description	C an70	N		
3453	Language name code	C an3	О		ISO 639 two alpha code.
1056	Version identifier	C an9	N		
1060	Revision identifier	C an6	N		
3153	Communication medium type code	C an3	N		
1220	Document copies required quantity	C n2	N		
1218	Document originals required quantity	C n2	N		

# Segment Notes:

This segment is used to provide details of the documents, e.g. a group of invoices, to which the multiple debit advice refers.

Example:

DOC+380+43534'

**DEBMUL** Multiple debit advice message

# **5. Segments Layout**

Segment number: 56

SG4	- M	9999 - LIN-DTM-BUS-MOA-SG5-SG6-SG7-SG10
SG10	- C	99999 - SEQ-DTM-BUS-FII-SG11-SG12-SG13-SG14-SG15-SG16-SG17-SG20
SG20	- C	1 - PRC-FTX-SG21-SG27
SG21	- C	9999 - DOC-MOA-RFF
MOA	- C	5 - Monetary amount

Function:

To specify a monetary amount.

		EDIFACT	GS1	*	Description
C516	MONETARY AMOUNT	M	M		
5025	Monetary amount type code qualifier	M an3	M		9 = Amount due/amount payable 11 = Amount paid 12 = Amount remitted 52 = Discount amount 53 = Discount amount due 109 = Payment discount amount 126 = To collect 128 = Total amount 139 = Total payment amount 143 = Transfer amount When used in conjunction with code 481 in data element 1001 of the DOC segment only the amount remitted (code 12) should be used here. When used with all other codes in data element 1001 in the DOC segment it is recommended that the amount due (code 9) and the amount remitted (code 12) be included in this data element.
5004	Monetary amount	C n35	R		
6345	Currency identification code	C an3	N		
6343	Currency type code qualifier	C an3	N		
4405	Status description code	C an3	N		

# Segment Notes:

This segment is used to specify monetary amounts related to the complete document identified in the previous DOC segment.

Example:

MOA+12:15677'

© Copyright GS1 - 84 - Edition 2014

**DEBMUL** Multiple debit advice message

# 5. Segments Layout

Segment number: 57

SG4	- M	9999 - LIN-DTM-BUS-MOA-SG5-SG6-SG7-SG10
SG10	- C	99999 - SEQ-DTM-BUS-FII-SG11-SG12-SG13-SG14-SG15-SG16-SG17-SG20
SG20	- C	1 - PRC-FTX-SG21-SG27
SG21	- C	9999 - DOC-MOA-RFF
RFF	- C	5 - Reference

Function:

To specify a reference.

		EDIFACT	GS1	*	Description
C506	REFERENCE	M	M		
1153	Reference code qualifier	M an3	M		AAB = Proforma invoice number  AAJ = Delivery order number  AAK = Despatch advice number  CD = Credit note number  CR = Customer reference number  CT = Contract number  DL = Debit note number  DQ = Delivery note number  IV = Invoice number  ON = Order number (buyer)  PL = Price list number  POR = Purchase order response number  PP = Purchase order change number  VN = Order number (supplier)
1154	Reference identifier	C an70	R		VIV = Order number (supplier)
1156	Document line identifier	C an6	N		
4000	Reference version identifier	C an35	N		
1060	Revision identifier	C an6	N		

Segment Notes:

This segment is used to provide any additional references relevant to the currently identified DOC segment.

Example: RFF+ON:A-7664'

© Copyright GS1 **Edition 2014** - 85 -

**DEBMUL** Multiple debit advice message

# 5. Segments Layout

Segment number: 58

SG4	- M	9999 - LIN-DTM-BUS-MOA-SG5-SG6-SG7-SG10
SG10	- C	99999 - SEQ-DTM-BUS-FII-SG11-SG12-SG13-SG14-SG15-SG16-SG17-SG20
SG20	- C	1 - PRC-FTX-SG21-SG27
SG27	- C	1 - GIS-MOA
GIS	- M	1 - General indicator

Function:

To transmit a processing indicator.

Notes:

1. This segment will be removed effective with directory D.02B.

		EDIFACT	GS1	*	Description
C529	PROCESSING INDICATOR	M	M		
7365	Processing indicator description code	M an3	M	*	37 = Complete information
1131	Code list identification code	C an17	N		
3055	Code list responsible agency code	C an3	N		
7187	Process type description code	C an17	N		

Segment Notes:

This segment is used to indicate the end of the detail of payment.

Example:

GIS+37'

Segment number: 59

SG4	- M	9999 - LIN-DTM-BUS-MOA-SG5-SG6-SG7-SG10
SG10	- C	99999 - SEQ-DTM-BUS-FII-SG11-SG12-SG13-SG14-SG15-SG16-SG17-SG20
SG20	- C	1 - PRC-FTX-SG21-SG27
SG27	- C	1 - GIS-MOA
MOA	- C	5 - Monetary amount

#### Function:

To specify a monetary amount.

		EDIFACT	GS1	*	Description
C516	MONETARY AMOUNT	M	M		
5025	Monetary amount type code qualifier	M an3	M		128 = Total amount
5004	Monetary amount	C n35	R		
6345	Currency identification code	C an3	N		
6343	Currency type code qualifier	C an3	N		
4405	Status description code	C an3	N		

## Segment Notes:

This segment is used to indicate the total amount for level C for control purposes. The figure detailed here is simply an accumulation of the values specified in all MOA segments in level C regardless of the qualifiers used in DE 5025.

## Example:

MOA+128:25601'

© Copyright GS1 - 87 - Edition 2014

**DEBMUL** Multiple debit advice message

# 5. Segments Layout

Segment number: 60

CNT	- C	5 - Control total
Function:		

To provide control total.

		EDIFACT	GS1	*	Description
C270	CONTROL	M	M		
6069	Control total type code qualifier	M an3	M		<ul> <li>2 = Number of line items in message</li> <li>40 = Total number of sequence details in message</li> </ul>
6066	Control total value	Mn18	M		
6411	Measurement unit code	C an3	O		

Segment Notes:

This segment is used to provide application data for message control purposes.

Example: CNT+2:26'

**DEBMUL** Multiple debit advice message

# 5. Segments Layout

Segment number: 61

SG28	- C	5 - AUT-DTM
AUT	- M	1 - Authentication result

## Function:

To specify results of the application of an authentication procedure.

		EDIFACT	GS1	*	Description
9280	Validation result value	M an35	M		
9282	Validation key identifier	C an35	0		This data element is used to identify the key which has been/is used to validate the contents of the message.

# Segment Notes:

This segment is used to provide details of any authentication procedures which have been applied to the multiple debit order. The use of this segment is, including any algorithms and calculation procedures, dependent on bilaterally agreed conditions between the message sender and receiver.

Example:

AUT+7761'

**DEBMUL** Multiple debit advice message

# 5. Segments Layout

Segment number: 62

SG28	- C	5 - AUT-DTM
DTM	- C	1 - Date/time/period

## Function:

To specify date, and/or time, or period.

		EDIFACT	GS1	*	Description
C507	DATE/TIME/PERIOD	M	M		
2005	Date or time or period function code qualifier	M an3	M	*	218 = Authentication/validation date/time
2380	Date or time or period value	C an35	R		
2379	Date or time or period format code	C an3	R		102 = CCYYMMDD 203 = CCYYMMDDHHMM

## Segment Notes:

This segment is used to provide details related to the date and where necessary, the time, of the authentification procedure.

## Example:

DTM+218:200206011200:203'

The multiple payment order was validated at 12 noon on the 1st of June 2002.

**DEBMUL** Multiple debit advice message

# 5. Segments Layout

Segment number: 63

UNT - M 1 - Message trailer

Function:

To end and check the completeness of a message.

Notes:

1. 0062, the value shall be identical to the value in 0062 in the corresponding UNH segment.

		EDIFACT	GS1	*	Description
0074	Number of segments in a message	M n10	M		The total number of segments in the message.
0062	Message reference number	M an14	M		The message reference numbered detailed here should equal the one specified in the UNH segment.

Segment Notes:

The UNT segment is a mandatory UN/EDIFACT segment. It must always be the last segment in the message.

Example:

UNT+63+ME0000001'

**DEBMUL** Multiple debit advice message

#### 6. Examples

The following is an example of a multiple debit advice message sent to an ordering party identified by GLN 5422331123459 providing details of payments made to a beneficiary identified by GLN 5432154111113.

The message, identified by the number 6851, was generated on the 10th of August 2002 and provides details of debits totalling 50000 Euros (EUR). The debit is made against the payment order number 42611 raised on the 1st of August 2002. The banks of the ordering party and beneficiary are identified using the ISO bank identification codes.

UNH+ME00000001+DEBMUL:D:01B:UN:EAN003' Message header

BGM+338+6851+9' Multiple debit advice number 6851

DTM+137:20020810:102' Message date 10th August 2002

FII+MS++GENBBELG:25:5' Messages sender identified by bank identification

code

NAD+MR+5422331123459::9' Message recipient identified by GLN

5422331123459

LIN+1' Start of level B

MOA+60:50000:EUR' Posted amount equals 50000 EUR

RFF+ACK:42611' Bank reference number 42611

FII+OR+123-9876511:GBE SA:LGE+123:25:5:12' Identification of ordering customer financial details

SEQ++1' Start of level C

FII+BF+994-3277711:KBE SA:BXL+994:25:5:438' Identification of beneficiary financial details

NAD+BE+5432154111113::9' Beneficiary identified using GLN 5432154111113

UNT+13+ME00000001' Total number of segments in the message equals

13

#### Note:

The EDI interchange will include the UNB..UNZ segments and, if applicable, the UNG..UNE segments. (See part 1 section 5.7).

© Copyright GS1 - 92 - Edition 2016