EANCOM® 2002 S3

SLSFCT Sales forecast message Edition 2016

1. Introduction	
2. Message Structure Chart	3
3. Branching Diagram	4
4. Segments Description	7
5. Segments Layout	9
6. Example(s)	

EANCOM® 2002 S3 Part II The Messages

SLSFCT Sales forecast message

1. Introduction

Status

MESSAGE TYPE : SLSFCT

REFERENCE DIRECTORY : D.01B

EANCOM® SUBSET VERSION : 006

Definition

A message enabling companies to exchange or report electronically, basic sales forecast data related to products or services, including the corresponding location, time period, product identification, pricing and quantity information. It enables the recipient to process the information automatically and use it for production, planning, marketing or statistical purposes.

Principles

The message relates either to a seller (with one or more outlets) and a supplier, headquarters, co-ordination or distribution centre, or from a headquarters, co-ordination or distribution centre compiling information on its forecasted sales by outlet and providing the data for statistical analysis to a third party, such as a marketing institute.

It allows the recipient to know for a specific product the:

- Location of the forecasted sale
- Period of the forecast
- Product identification
- Forecasted product selling price, quantity and value of the sales
- Additional identification of the products such as promotional flags and internal identification numbers
- Periodical turnover of a specified location
- Global specified product sales, i.e. total forecasted sales of a product in all locations

Though the message is location driven, it is conceivable that the recipient could process the data to derive information based on other variables such as a specific product and all its related sales locations or weekly turnover category and all the related locations.

Due to the high volume of data that will be usually transmitted in the Sales Forecast Report message, it is highly recommended to only use codes for products and locations.

Irrespective of the sophistication of the forecasted sales data processing and trade partner agreements, the message should never be used to replace business transactions such as Purchase Orders, Delivery Schedules or Inventory Reports.

© Copyright GS1 - 2 - Edition 2016

2. Message Structure Chart

	UNH	1	M	1	- Message header
	BGM	2	M	1	- Beginning of message
	DTM	3	M	5	 Date/time/period
ı	SG1		M	5	- NAD-SG2
	NAD	4	M	1	 Name and address
	SG2		С	5	- CTA-COM
	CTA	5	M	1	 Contact information
	COM	6	С	5	- Communication contact
ı	SG3		С	5	- RFF-DTM
	RFF	7	M	1	- Reference
	DTM	8	С	5	 Date/time/period
ı	SG4		С	5	- CUX-DTM
	CUX	9	M	1	- Currencies
	DTM	10	С	5	 Date/time/period

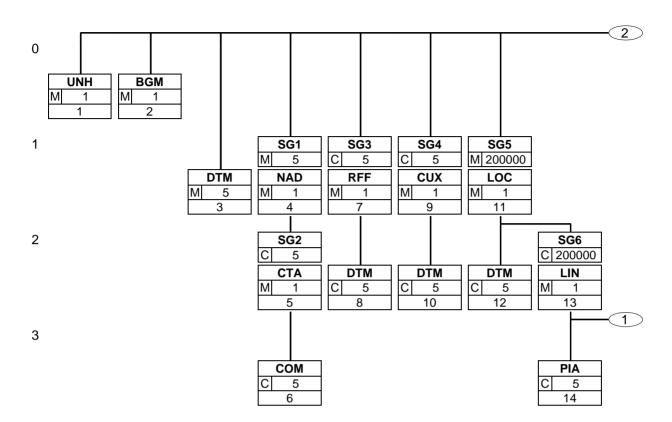
Sales Forecast Report Detail Section

ſ	SG5	M	200000	- LOC-DTM-SG6
	LOC	11 M	1	 Place/location identification
	DTM	12 C	5	 Date/time/period
	SG6	С	200000	- LIN-PIA-IMD-RFF-ALI-MOA-PRI-SG7
	LIN	13 M	1	- Line item
	PIA	14 C	5	 Additional product id
	IMD	15 C	5	- Item description
	RFF	16 C	5	- Reference
	ALI	17 C	5	 Additional information
	MOA	18 C	5	 Monetary amount
	PRI	19 C	5	- Price details
	SG7	С	999	- QTY
Į	Ш <u>Q</u> ТҮ	20 M	1	- Quantity

Sales Forecast Report Summary Section

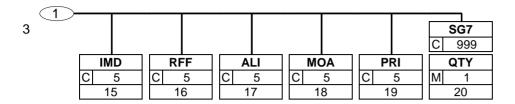
UNT 21 M 1 - Message trailer

3. Branching Diagram



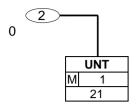
© Copyright GS1 - 4 - Edition 2014

3. Branching Diagram



© Copyright GS1 - 5 - Edition 2014

3. Branching Diagram



© Copyright GS1 - 6 - Edition 2014

Sales Forecast Report Heading Section

4. Segments Description

UNH - M 1	- Message header
	This segment is used to head, identify and specify a message.
BGM - M 1	- Beginning of message
	This segment is used to indicate the type and function of a message and to transmit the identifying number.
DTM - M 5	- Date/time/period
	This segment is used to specify the date or period of the Sales Forecast.
SG1 - M 5	- NAD-SG2
	A group of segments identifying the parties with associated information.
NAD - M 1	- Name and address
	This segment is used to identify the trading parties involved in the Sales Data forecasting process. Identification of the sender and receiver of the report is mandatory. These parties may be different from those specified in UNB.
SG2 - C 5	- CTA-COM
	A group of segments giving contact details of the specific person or department within the party identified in the NAD segment.
CTA - M 1	- Contact information
	This segment is used to identify the department and person within the party specified in the NAD segment.
COM - C 5	- Communication contact

SG3 - C 5 - **RFF-DTM**

A group of segments giving references and, where necessary, their dates, relating to the whole message, e.g. contract number.

This segment is used to identify the communications number and the type of communications used for the person or department identified in the CTA segment.

RFF - M 1 - Reference

This segment is used to specify references which relates to the complete sales forecast report message.

DTM - C 5 - Date/time/period

This segment is used to specify dates relating to the references given in the preceding RFF segment.

SG4 - C 5 - **CUX-DTM**

A group of segments specifying the currencies and related dates/periods valid for the whole sales forecast message.

CUX - M 1 - Currencies

This segment is used to specify the currency in which the prices in the Sales Forecast are quoted.

DTM - C 5 - Date/time/period

This segment is used to specify the date on which the rate of exchange was quoted.

Sales Forecast Report Detail Section

SG5 - M 200000 - LOC-DTM-SG6

A group of segments providing details of the location for which forecasted sales are being reported and the period or sub-period during which the sales will take place. There must be at least one occurrence of Segment group 5 within a sales forecast message.

© Copyright GS1 - 7 - Edition 2014

4. Segments Description

LOC - M 1	 Place/location identification

This segment is used to identify the location where the sales are forecasted to take place. The LOC segment is the trigger segment for the Sales Forecast Report detail section. There must always be at least one occurrence of the LOC segment in the sales forecast report.

DTM - C 5 - Date/time/period

This segment is used to indicate the date or period of forecasted sales for the items which follow in the LIN sub-group (Group 6). The DTM segment can be used to specify sub-periods such as weekly sales within a monthly sales forecast report.

SG6 - C 200000 - LIN-PIA-IMD-RFF-ALI-MOA-PRI-SG7

A group of segments providing details per location and period of the individual products to be sold in terms of product family or group, planned promotional flags, total forecast sale monetary amount and planned sale price.

LIN - M 1 - Line item

This segment is used to identify the product whose sales are being forecasted.

PIA - C 5 - Additional product id

This segment is used to specify additional item identification codes such as a buyers, or sellers, item number.

IMD - C 5 - Item description

This segment is used to describe the current line item.

RFF - C 5 - Reference

This segment is used to specify any references which are applicable to the line item only.

ALI - C 5 - Additional information

This segment is used to specify any special conditions related to the current line item. Any promotions planned to be in effect when the product is to be sold can be specified in this segment.

MOA - C 5 - Monetary amount

This segment is used to indicate the value of the forecasted sales for the current line item for the period being forecasted.

PRI - C 5 - Price details

This segment is used to indicate the price at which the current line item will be sold.

SG7 - C 999 - **QTY**

A group of segments identifying the quantity to be sold.

QTY - M 1 - Quantity

This segment is used to specify quantities related to the current line item.

Sales Forecast Report Summary Section

UNT - M 1 - Message trailer

This segment is a mandatory UN/EDIFACT segment. It must always be the last segment in the message.

© Copyright GS1 - 8 - Edition 2014

The Messages

5. Segments Layout

This section describes each segment used in the EANCOM® Sales forecast message. The original EDIFACT segment layout is listed. The appropriate comments relevant to the EANCOM® subset are indicated.

Notes:

- The segments are presented in the seguence in which they appear in the message. The segment or segment 1. group tag is followed by the (M)andatory / (C)onditional indicator, the maximum number of occurrences and the segment description.
- Reading from left to right, in column one, the data element tags and descriptions are shown, followed by in 2. the second column the EDIFACT status (M or C), the field format, and the picture of the data elements. These first pieces of information constitute the original EDIFACT segment layout.

Following the EDIFACT information, EANCOM® specific information is provided in the third, fourth, and fifth columns. In the third column a status indicator for the use of (C)onditional EDIFACT data elements (see 2.1 through 2.3 below), in the fourth column the restricted indicator (see point 3 on the following page), and in the fifth column notes and code values used for specific data elements in the message.

- 2.1 (M)andatory data elements in EDIFACT segments retain their status in EANCOM®.
- Additionally, there are five types of status for data elements with a (C)onditional EDIFACT status, whether for 2.2 simple, component or composite data elements. These are listed below and can be identified when relevant by the following abbreviations:
 - REQUIRED R Indicates that the entity is required and must be sent. - ADVISED Indicates that the entity is advised or recommended. Α - DEPENDENT D Indicates that the entity must be sent in certain conditions, as defined by the relevant explanatory note.
 - OPTIONAL 0 Indicates that the entity is optional and may be sent at the discretion of the user.
 - NOT USED Indicates that the entity is not used and should be omitted. Ν
- 2.3 If a composite is flagged as N, NOT USED, all data elements within that composite will have blank status indicators assigned to them.
- 3. Status indicators detailed in the fourth column which directly relate to the code values detailed in the fifth column may have two values:
 - RESTRICTED A data element marked with an asterisk (*) in the fourth column indicates that the listed codes in column five are the only codes available for use with this data element, in this segment, in this message.
 - OPEN All data elements where coded representation of data is possible and a restricted set of code values is not indicated are open (no asterisk in fourth column). The available codes are listed in the EANCOM® Data Elements and Code Sets Directory. Code values may be given as examples or there may be a note on the format or type of code to be used.
- Different colours are used for the code values in the segment details: restricted codes are in red and open codes in blue.

© Copyright GS1 9 Edition 2016

Segment number: 1

UNH - M 1 - Message header

Function:

To head, identify and specify a message.

		EDIFACT	GS1	*	Description
0062	Message reference number	M an14	М		Senders unique message reference. Sequence numbers of messages in the interchange, DE 0062 in the UNT will have the same value. Generated by the sender.
S009	MESSAGE IDENTIFIER	M	M		
0065	Message type	M an6	M	*	SLSFCT = Sales forecast message
0052	Message version number	M an3	M	*	D = Draft version/UN/EDIFACT Directory
0054	Message release number	M an3	M	*	01B = Release 2001 - B
0051	Controlling agency	M an2	M	*	UN = UN/CEFACT
0057	Association assigned code	C an6	R	*	EAN006 = GS1 version control number (GS1 Permanent Code) Indicates that the message is an EANCOM version 006 of the Sales Forecast.
0068	Common access reference	C an35	N		
S010	STATUS OF THE TRANSFER	С	N		
0070	Sequence of transfers	M n2			
0073	First and last transfer	C a1			

Segment Notes:

This segment is used to head, identify and specify a message.

DE's 0065, 0052, and 0054: Indicate that the message is a Sales Forecast based on the EDIFACT D.01B directory.

Example:

UNH+ME000001+SLSFCT:D:01B:UN:EAN006'

© Copyright GS1 - 10 - Edition 2014

Segment number: 2

BGM	BGM - M 1 - Beginning of message									
Function:										
To indicate the type and function of a message and to transmit the identifying number.										
	EDIFACT GS1 * Description									
C002	DOCUMENT/MESSAGE NAME	С	R							
1001	Document name code	C an3	R	*	72E = Sales forecast report (GS1 Temporary Code)					
1131	Code list identification code	C an17	N							
3055	Code list responsible agency code	C an3	R	*	9 = GS 1					
1000	Document name	C an35	O							
C106	DOCUMENT/MESSAGE IDENTIFICATION	С	R							
1004	Document identifier	C an35	R		Sales forecast number assigned by the document sender. For global unique identification of documents Global Document Type Identifier (GDTI) is available.					
1056	Version identifier	C an9	N							
1060	Revision identifier	C an6	N							

© Copyright GS1 - 11 - Edition 2014

1225	Message function code	C an3	R	*	1 = Cancellation
	Č				2 = Addition
					5 = Replace
					6 = Confirmation
					9 = Original
					The message function, coded is a critical data
					element in this segment. It applies to all data indicated
					in the message. The following definitions apply for the
					restricted codes:
					1 = Cancellation - This code is used to cancel a
					previously sent Sales Forecast. Only the mandatory
					segments in the message need to be re-transmitted
					and at least two repetitions of the NAD segment
					identifying the sender and receiver of the message. A
					new Sales Forecast number and date of generation
					must be assigned to this message. The number and
					date of the previous Sales Forecast are to be
					specified in the RFF-DTM segment group (Group 03)
					at heading level.
					2 = Addition -This code is used to indicate the addition
					of sales for products which were omitted in error in the
					original transmission of the message. The original
					sales forecast number to which data is being added
					must be respecified in DE 1004 and only the added
					products need to be transmitted.
					5 = Replace - This code is used to cancel and replace
					a previously sent Sales Forecast with data transmitted
					in the current message. The Sales Forecast number
					in this segment will provide a new reference for the
					forecast replacing a previously transmission. The
					RFF-DTM segment group (Group 03) will refer to the
					Sales Forecast which is being cancelled.
					6 = Confirmation - This code is used to re-submit or
					re-send a copy of a previously sent Sales Forecast,

© Copyright GS1 - 12 - Edition 2014

Segment number: 2

		EDIFACT	GS1	*	Description
					for confirmation purposes. The Sales Forecast number and date will be the same as those used for the previous message being confirmed (DE 0062 in the UNH segment can be used to identify the last valid version of the message). 9 = Original - An original transmission of a sales forecast report.
4343	Response type code	C an3	N		

Segment Notes:

This segment is used to indicate the type and function of a message and to transmit the identifying number. All references other than the document number DE 1004 are in the RFF segment (segment group 3).

BGM+72E::9+SDR1568+9'

© Copyright GS1 - 13 -**Edition 2014**

5. Segments Layout

Segment number: 3

DTM - M 5 - Date/time/period

Function:

To specify date, and/or time, or period.

•	-				
		EDIFACT	GS1	*	Description
C507	DATE/TIME/PERIOD	M	M		
2005	Date or time or period function code qualifier	M an3	M	*	137 = Document/message date/time 194 = Start date/time 206 = End date/time 273 = Validity period
2380	Date or time or period value	C an35	R		
2379	Date or time or period format code	C an3	R		102 = CCYYMMDD 203 = CCYYMMDDHHMM 718 = CCYYMMDD-CCYYMMDD

Segment Notes:

This segment is used to specify the date or period of the Sales Forecast.

DE 2005: Identification of the 'Document/message date/time' (code value 137) is mandatory in an EANCOM message.

Example:

DTM+137:20021105:102'

The sales forecast report is dated the 5th November 2002.

DTM+273:2002010120020131:718'

The sales forecast report is valid from the 1st of January to the 31st of January 2002.

© Copyright GS1 - 14 - Edition 2014

Segment number: 4

SG1	- M	5 - NAD-SG2
NAD	- M	1 - Name and address

Function:

To specify the name/address and their related function, either by C082 only and/or unstructured by C058 or structured by C080 thru 3207.

		EDIFACT	GS1	*	Description
3035	Party function code qualifier	M an3	M		CO = Corporate office FR = Message from MR = Message recipient SE = Seller SN = Store number SR = Supplier's agent/representative SU = Supplier
C082	PARTY IDENTIFICATION DETAILS	С	A		
3039	Party identifier	M an35	M		For the identification of parties it is recommended to use GLN - Format n13.
1131	Code list identification code	C an17	N		
3055	Code list responsible agency code	C an3	R	*	9 = GS1
C058	NAME AND ADDRESS	С	О		This composite may only be used to fulfill the requirements of directive 2003/58/EC, article 4.
3124	Name and address description	M an35	M		
3124	Name and address description	C an35	О		
3124	Name and address description	C an35	0		
3124	Name and address description	C an35	0		
3124	Name and address description	C an35	0		
C080	PARTY NAME	С	D		
3036	Party name	M an35	M		Party Name in clear text.
3036	Party name	C an35	О		
3036	Party name	C an35	0		
3036	Party name	C an35	0		
3036	Party name	C an35	0		
3045	Party name format code	C an3	O		
C059	STREET	С	D		
3042	Street and number or post office box identifier	M an35	M		Building Name/Number and Street Name
3042	Street and number or post office box identifier	C an35	O		
3042	Street and number or post office box identifier	C an35	О		
3042	Street and number or post office box identifier	C an35	О		
3164	City name	C an35	D		City/Town name, clear text.
C819	COUNTRY SUB-ENTITY DETAILS	С	D		

© Copyright GS1 - 15 - Edition 2014

Segment number: 4

		EDIFACT	GS1	*	Description
3229	Country sub-entity name code	C an9	O		
1131	Code list identification code	C an17	0		
3055	Code list responsible agency code	C an3	О		
3228	Country sub-entity name	C an70	O		County/State, clear text.
3251	Postal identification code	C an17	D		Postal Code.
3207	Country name code	C an3	D		ISO 3166 two alpha code

Segment Notes:

This segment is used to identify the trading parties involved in the Sales Data forecasting process. Identification of the sender and receiver of the report is mandatory. These parties may be different from those specified in UNB.

Example:

NAD+SE+5412345000013::9' NAD+CO+5412345000020::9' NAD+SU+7591234123458::9'

Dependency Notes:

The following composites and data elements are only used when a coded name and address can not be used. The affected composites and data elements are as follows:

C080 - C059 - 3164 - C819 - 3251 - 3207

5. Segments Layout

Segment number: 5

SG1	- M	5 - NAD-SG2
SG2	- C	5 - CTA-COM
CTA	- M	1 - Contact information

Function:

To identify a person or a department to whom communication should be directed.

		EDIFACT	GS1	*	Description
3139	Contact function code	C an3	R		SA = Sales administration SR = Sales representative or department
C056	DEPARTMENT OR EMPLOYEE DETAILS	С	O		
3413	Department or employee name code	C an17	O		
3412	Department or employee name	C an35	О		

Segment Notes:

This segment is used to identify the department and person within the party specified in the NAD segment. The Global Location Number GLN - Format n13 - is particularly suitable for this purpose.

Example:

CTA+SA+:R BOSQUET'

© Copyright GS1 - 17 - Edition 2014

Segment number: 6

SG1	- M	5 - NAD-SG2
SG2	- C	5 - CTA-COM
COM	- C	5 - Communication contact

Function:

To identify a communication number of a department or a person to whom communication should be directed.

		EDIFACT	GS1	*	Description
C076	COMMUNICATION CONTACT	M	M		
3148	Communication address identifier	M an512	M		
3155	Communication address code qualifier	M an3	M		EM = Electronic mail TE = Telephone AO = Uniform Resource Location (URL)

Segment Notes:

This segment is used to identify the communications number and the type of communications used for the person or department identified in the CTA segment.

Example:

COM+004481754565:FX'

© Copyright GS1 - 18 - Edition 2014

Segment number: 7

 SG3
 - C
 5 - RFF-DTM

 RFF
 - M
 1 - Reference

Function:

To specify a reference.

		EDIFACT	GS1	*	Description
C506	REFERENCE	M	M		
1153	Reference code qualifier	M an3	M		CT = Contract number ALR = Sales forecast number ALS = Sales report number When code value ALR is used in this data element in conjunction with code values 1 or 5 in data element 1225 in the BGM segment, the reference number indicated in data element 1154 is the number allocated to the sales forecast report being cancelled or replaced.
1154	Reference identifier	C an70	R		
1156	Document line identifier	C an6	N		
4000	Reference version identifier	C an35	N		
1060	Revision identifier	C an6	N		

Segment Notes:

This segment is used to specify references which relates to the complete sales forecast report message. References should normally be given at this point if they apply to all or a majority of the line items.

Example:

RFF+CT:674430'

RFF+ALS:SDR5421'

© Copyright GS1 - 19 - Edition 2014

5. Segments Layout

Segment number: 8

SG3 - C 5 - RFF-DTM

DTM - C 5 - Date/time/period

Function:

To specify date, and/or time, or period.

		EDIFACT	GS1	*	Description
C507	DATE/TIME/PERIOD	M	M		
2005	Date or time or period function code qualifier	M an3	M	*	171 = Reference date/time
2380	Date or time or period value	C an35	R		
2379	Date or time or period format code	C an3	R		102 = CCYYMMDD

Segment Notes:

This segment is used to specify dates relating to the references given in the preceding RFF segment.

Example:

DTM+171:20021025:102'

© Copyright GS1 - 20 - Edition 2014

5. Segments Layout

Segment number: 9

SG4	- C	5 - CUX-DTM
CUX	- M	1 - Currencies

Function:

To specify currencies used in the transaction and relevant details for the rate of exchange.

		EDIFACT	GS1	*	Description
C504	CURRENCY DETAILS	С	R		
6347	Currency usage code qualifier	M an3	M	*	2 = Reference currency
6345	Currency identification code	C an3	R		ISO 4217 three alpha code
6343	Currency type code qualifier	C an3	R		9 = Order currency 10 = Pricing currency 11 = Payment currency
6348	Currency rate value	C n4	N		
C504	CURRENCY DETAILS	С	D		The second occurrence of this composite is only used if a target currency is being specified.
6347	Currency usage code qualifier	M an3	M	*	3 = Target currency
6345	Currency identification code	C an3	R		ISO 4217 three alpha code
6343	Currency type code qualifier	C an3	R		9 = Order currency 10 = Pricing currency 11 = Payment currency
6348	Currency rate value	C n4	O		
5402	Currency exchange rate	C n12	D		The rate of exchange which applies to the currency. The rate of exchange is only used if a target currency has been identified in the second occurrence of C504.
6341	Exchange rate currency market identifier	C an3	N		

Segment Notes:

This segment is used to specify the currency in which the prices in the Sales Forecast are quoted.

The CUX segment is mandatory for international exchange.

When specifying Reference and Target Currencies for international trade, one occurrence of CUX is all that is required. The reference currency is identified in the first occurrence of the composite C504, with the target currency specified in the second occurrence of C504. The rate of exchange between the two is detailed in the DE 5402.

The general rule for calculating rate of exchange is as follows:

Reference Currency multiplied by Rate = Target Currency.

Example:

CUX+2:EUR:10'

CUX+2:EUR:10+3:USD:11+0.90243'

© Copyright GS1 - 21 - Edition 2014

5. Segments Layout

Segment number: 10

 SG4
 - C
 5 - CUX-DTM

 DTM
 - C
 5 - Date/time/period

Function:

To specify date, and/or time, or period.

		EDIFACT	GS1	*	Description
C507	DATE/TIME/PERIOD	M	M		
2005	Date or time or period function code qualifier	M an3	M	*	134 = Rate of exchange date/time
2380	Date or time or period value	C an35	R		
2379	Date or time or period format code	C an3	R		102 = CCYYMMDD 203 = CCYYMMDDHHMM 718 = CCYYMMDD-CCYYMMDD

Segment Notes:

This segment is used to specify the date on which the rate of exchange was quoted.

Example:

DTM+134:20020901:102'

© Copyright GS1 - 22 - Edition 2014

5. Segments Layout

Segment number: 11

SG5 - M 200000 - LOC-DTM-SG6

LOC - M 1 - Place/location identification

Function:

To identify a place or a location and/or related locations.

		EDIFACT	GS1	*	Description
3227	Location function code qualifier	M an3	M		162 = Place or location of sale
C517	LOCATION IDENTIFICATION	С	A		
3225	Location name code	C an25	A		For identification of locations it is recommended to use GLN - Format n13.
1131	Code list identification code	C an17	N		
3055	Code list responsible agency code	C an3	R		9 = GS1 DE 3055 must be used if DE 3225 is used and does not contain an UN/LOCODE.
3224	Location name	C an256	O		
C519	RELATED LOCATION ONE IDENTIFICATION	С	N		
3223	First related location name code	C an25			
1131	Code list identification code	C an17			
3055	Code list responsible agency code	C an3			
3222	First related location name	C an70			
C553	RELATED LOCATION TWO IDENTIFICATION	С	N		
3233	Second related location name code	C an25			
1131	Code list identification code	C an17			
3055	Code list responsible agency code	C an3			
3232	Second related location name	C an70			
5479	Relation code	C an3	N		

Segment Notes:

This segment is used to identify the location where the sales are forecasted to take place. The LOC segment is the trigger segment for the Sales Forecast Report detail section. There must always be at least one occurrence of the LOC segment in the sales forecast report.

Example:

LOC+162+5412345000013::9'

© Copyright GS1 - 23 - Edition 2014

Segment number: 12

SG5	- M	200000 - LOC-DTM-SG6
DTM	- C	5 - Date/time/period

Function:

To specify date, and/or time, or period.

		EDIFACT	GS1	*	Description
C507	DATE/TIME/PERIOD	M	M		
2005	Date or time or period function code qualifier	M an3	M	*	194 = Start date/time 206 = End date/time 273 = Validity period
2380	Date or time or period value	C an35	R		
2379	Date or time or period format code	C an3	R		102 = CCYYMMDD 203 = CCYYMMDDHHMM 718 = CCYYMMDD-CCYYMMDD

Segment Notes:

This segment is used to indicate the date or period of forecasted sales for the items which follow in the LIN subgroup (Group 6). The DTM segment can be used to specify sub-periods such as weekly sales within a monthly sales forecast report.

This segment is not required if the date or period being identified here is the same as the date or period identified at heading level.

Example:

DTM+194:20021031:102' DTM+206:20021031:102'

The sales forecast for the current line item is for the 31st October 2002.

DTM+273:2002010120020131:718'

The validity period of the sales forecast report is the 1st of January to the 31st of January 2002.

© Copyright GS1 - 24 - Edition 2014

Segment number: 13

 SG5
 - M
 2000000 - LOC-DTM-SG6

 SG6
 - C
 2000000 - LIN-PIA-IMD-RFF-ALI-MOA-PRI-SG7

 LIN
 - M
 1 - Line item

Function:

To identify a line item and configuration.

		EDIFACT	GS1	*	Description
1082	Line item identifier	C an6	R		Application generated number of the item lines within the sales forecast report.
1229	Action request/notification description code	C an3	N		
C212	ITEM NUMBER IDENTIFICATION	С	D		This composite is only used for the identification of GTIN's. If another coding structure is required, e.g. HIBC, then this composite will not be used and the code will be detailed in the PIA segment.
7140	Item identifier	C an35	R		Format n14 GTIN This is the number of the article whose sales are being forecasted.
7143	Item type identification code	C an3	R	*	SRV = GS1 Global Trade Item Number
1131	Code list identification code	C an17	N		
3055	Code list responsible agency code	C an3	N		
C829	SUB-LINE INFORMATION	С	D		
5495	Sub-line indicator code	C an3	R	*	1 = Sub-line information
1082	Line item identifier	C an6	R		
1222	Configuration level number	C n2	N		
7083	Configuration operation code	C an3	N		

Segment Notes:

This segment is used to identify the product whose sales are being forecasted.

If Global Trade Item Numbers are available it is mandatory to use GTIN within the LIN segment.

Example:

LIN+1++3323456007803:SRV'

Dependency Notes:

C829 is only used when sub-lines are required.

FOR A MORE COMPLETE DESCRIPTION ON THE USAGE OF SUB-LINES PLEASE REFER TO PART I, SECTION 4.10.

© Copyright GS1 - 25 - Edition 2014

Segment number: 14

 SG5
 - M
 200000 - LOC-DTM-SG6

 SG6
 - C
 200000 - LIN-PIA-IMD-RFF-ALI-MOA-PRI-SG7

 PIA
 - C
 5 - Additional product id

Function:

To specify additional or substitutional item identification codes.

		EDIFACT	GS1	*	Description
4347	Product identifier code qualifier	M an3	M	*	1 = Additional identification 5 = Product identification Product Id function has the following restricted coded function: 1 - Additional Identification - To provide an additional identity for the product identified in the LIN segment. The additional identification can consist of: A supplemental identification which provides more information complementary to the main GTIN provided in the LIN segment, e.g., promotional variant number. An alternative identification which may be used instead of the main GTIN provided in the LIN segment, e.g., a buyers article number, an HIBC code, etc. 5 - Product Identification - To provide the primary product identification code when no GTIN has been provided in the LIN segment.
C212	ITEM NUMBER IDENTIFICATION	M	M		
7140	Item identifier	C an35	R		
7143	Item type identification code	C an3	R		IN = Buyer's item number SA = Supplier's article number PV = Promotional variant number SRV = GS1 Global Trade Item Number
1131	Code list identification code	C an17	О		
3055	Code list responsible agency code	C an3	D		9 = GS1 91 = Assigned by supplier or supplier's agent 92 = Assigned by buyer or buyer's agent
C212	ITEM NUMBER IDENTIFICATION	С	O		
7140	Item identifier	C an35	R		
7143	Item type identification code	C an3	R		
1131	Code list identification code	C an17	0		
3055	Code list responsible agency code	C an3	D		
C212	ITEM NUMBER IDENTIFICATION	С	О		
7140	Item identifier	C an35	R		
7143	Item type identification code	C an3	R		
1131	Code list identification code	C an17	0		
3055	Code list responsible agency code	C an3	D		

EANCOM® 2002 S3 Part II
SLSFCT Sales forecast message

5. Segments Layout

ITEM NUMBER			

© Copyright GS1 - 27 - Edition 2014

Segment number: 14

		EDIFACT	GS1	*	Description
C212	IDENTIFICATION	С	0		
7140	Item identifier	C an35	R		
7143	Item type identification code	C an3	R		
1131	Code list identification code	C an17	O		
3055	Code list responsible agency code	C an3	D		
C212	ITEM NUMBER IDENTIFICATION	С	O		
7140	Item identifier	C an35	R		
7143	Item type identification code	C an3	R		
1131	Code list identification code	C an17	0		
3055	Code list responsible agency code	C an3	D		

Segment Notes:

This segment is used to specify additional item identification codes such as a buyers, or sellers, item number.

Example:

PIA+1+AEX5421:IN'

In this example the PIA segment is used to provide an additional identification to the GTIN provided in the LIN segment. The GTIN 3323456007803 provided in the LIN segment refers to the internal buyer's item number AEX5421.

PIA+5+2209953C001L:AC'

This example details the HIBC code 2209953C001L which is provided as the primary product code because no GTIN was provided in the LIN segment.

Segment number: 15

SG5	- M	200000 - LOC-DTM-SG6
SG6	- C	200000 - LIN-PIA-IMD-RFF-ALI-MOA-PRI-SG7
IMD	- C	5 - Item description

Function:

To describe an item in either an industry or free format.

		EDIFACT	GS1	*	Description
7077	Description format code	C an3	0	*	C = Code (from industry code list) F = Free-form S = Structured (from industry code list) B = Code and text
C272	ITEM CHARACTERISTIC	С	0		
7081	Item characteristic code	C an3	R		
1131	Code list identification code	C an17	0		
3055	Code list responsible agency code	C an3	D	*	9 = GS1 Must be used if DE7081 contains an GS1 code.
C273	ITEM DESCRIPTION	С	A		
7009	Item description code	C an17	O		CU = Consumer unit (GS1 Permanent Code) DU = Despatch unit (GS1 Permanent Code) TU = Traded unit (GS1 Permanent Code) VQ = Variable quantity product (GS1 Permanent Code)
1131	Code list identification code	C an17	O		
3055	Code list responsible agency code	C an3	D		9 = GS1 91 = Assigned by supplier or supplier's agent 92 = Assigned by buyer or buyer's agent
7008	Item description	C an256	0		
7008	Item description	C an256	0		
3453	Language name code	C an3	0		
7383	Surface or layer code	C an3	N		

Segment Notes:

This segment is used to describe the current line item.

It is recommended that this segment only be used for coded descriptions. Data element 7008 in clear text should only be used when no product code is available or when free-form descriptions are required by the trading partners.

Example:

IMD+C++CU::9'

IMD+F++:::CORN CRUNCHIES:CASE'

© Copyright GS1 - 29 - Edition 2014

Segment number: 16

 SG5
 - M
 200000 - LOC-DTM-SG6

 SG6
 - C
 200000 - LIN-PIA-IMD-RFF-ALI-MOA-PRI-SG7

 RFF
 - C
 5 - Reference

Function:

To specify a reference.

		EDIFACT	GS1	*	Description
C506	REFERENCE	M	M		
1153	Reference code qualifier	M an3	M		CT = Contract number PL = Price list number
1154	Reference identifier	C an70	R		
1156	Document line identifier	C an6	N		
4000	Reference version identifier	C an35	N		
1060	Revision identifier	C an6	N		

Segment Notes:

This segment is used to specify any references which are applicable to the line item only.

Example:

RFF+PL:658221'

Segment number: 17

SG5	- M	200000 - LOC-DTM-SG6
SG6	- C	200000 - LIN-PIA-IMD-RFF-ALI-MOA-PRI-SG7
ALI	- C	5 - Additional information

Function:

To indicate that special conditions due to the origin, customs preference, fiscal or commercial factors are applicable.

		EDIFACT	GS1	*	Description
3239	Country of origin name code	C an3	0		ISO 3166 two alpha code
9213	Duty regime type code	C an3	O		
4183	Special condition code	C an3	O		96 = Promotional advertising 97 = Promotional price 98 = Promotional shelf display If multiple promotions are planned to be in effect at the time the product is forecasted to be sold, then each promotion type can be specified using the up to 5 repeats of the data element within the segment.
4183	Special condition code	C an3	0		
4183	Special condition code	C an3	0		
4183	Special condition code	C an3	0		
4183	Special condition code	C an3	0		

Segment Notes:

This segment is used to specify any special conditions related to the current line item. Any promotions planned to be in effect when the product is to be sold can be specified in this segment.

Example:

ALI+++96'

© Copyright GS1 - 31 - Edition 2014

5. Segments Layout

Segment number: 18

SG5 - M 200000 - LOC-DTM-SG6

SG6 - C 200000 - LIN-PIA-IMD-RFF-ALI-MOA-PRI-SG7

MOA - C 5 - Monetary amount

Function:

To specify a monetary amount.

		EDIFACT	GS1	*	Description
C516	MONETARY AMOUNT	M	M		
5025	Monetary amount type code qualifier	M an3	M		203 = Line item amount
5004	Monetary amount	C n35	R		
6345	Currency identification code	C an3	N		
6343	Currency type code qualifier	C an3	N		
4405	Status description code	C an3	N		

Segment Notes:

This segment is used to indicate the value of the forecasted sales for the current line item for the period being forecasted.

Example:

MOA+203:12500'

© Copyright GS1 - 32 - Edition 2014

Segment number: 19

 SG5
 - M
 200000 - LOC-DTM-SG6

 SG6
 - C
 200000 - LIN-PIA-IMD-RFF-ALI-MOA-PRI-SG7

 PRI
 - C
 5 - Price details

Function:

To specify price information.

		EDIFACT	GS1	*	Description
C509	PRICE INFORMATION	С	R		
5125	Price code qualifier	M an3	M		AAA = Calculation net AAB = Calculation gross AAE = Information price, excluding allowances or charges, including taxes AAF = Information price, excluding allowances or charges and taxes
5118	Price amount	C n15	R		
5375	Price type code	C an3	O		CA = Catalogue CT = Contract
5387	Price specification code	C an3	О		
5284	Unit price basis value	C n9	D		
6411	Measurement unit code	C an3	D		KGM = kilogram
5213	Sub-line item price change operation code	C an3	N		

Segment Notes:

This segment is used to indicate the price at which the current line item will be sold.

Example:

PRI+AAA:1500:CA'

Dependency Notes:

Data elements 5284 and 6411 are used when a product is a variable quantity product, e.g. price per 200 kilos, or when the unit of measure for purchasing, delivery, and invoicing are different for a product, e.g. sugar is not a variable quantity product but ordered and delivered in packs, and invoiced in kilos or tonnes.

© Copyright GS1 - 33 - Edition 2014

Segment number: 20

SG5	- M	200000 - LOC-DTM-SG6
SG6	- C	200000 - LIN-PIA-IMD-RFF-ALI-MOA-PRI-SG7
SG7	- C	999 - QTY
QTY	- M	1 - Quantity

Function:

To specify a pertinent quantity.

		EDIFACT	GS1	*	Description
C186	QUANTITY DETAILS	M	M		
6063	Quantity type code qualifier	M an3	M	*	66 = Committed quantity 247 = Additional promotion sales forecast quantity 248 = Reserved quantity 38E = Forecast sales quantity (GS1 Temporary Code)
6060	Quantity	M an35	M		
6411	Measurement unit code	C an3	D		This DE is only used if the product being reported upon is of variable quantity.

Segment Notes:

This segment is used to specify quantities related to the current line item.

Example: QTY+38E:140'

5. Segments Layout

Segment number: 21

UNT	- M	1 - Message trailer
Function:		

To end and check the completeness of a message.

		EDIFACT	GS1	*	Description
0074	Number of segments in the message	M n6	M		The total number of segments in the message is detailed here.
0062	Message reference number	M an14	M		The message reference numbered detailed here should equal the one specified in the UNH segment.

Segment Notes:

This segment is a mandatory UN/EDIFACT segment. It must always be the last segment in the message.

Example:

UNT+26+ME000001'

© Copyright GS1 - 35 - Edition 2014

6. Examples

The following is an example of a basic Sales Forecast Report between a seller and its supplier. In the example the seller is reporting the weekly expected sales for the period March 25, 2002 to March 31, 2002 for one of the supplier's products in three different locations (sales outlets).

The seller's three sales outlets are identified by the following GLNs: 5456789000024, 5456789000031, 5456789000048

The supplier's product is identified by the following GTIN: 5412345000105

For each of the sales outlets identified in LOC, the seller provides the identification of the item to be sold, the forecasted sales quantity, the expected selling price and the total forecasted sales amount in LIN, MOA, PRI and QTY segments.

UNH+ME000001+SLSFCT:D:01B:UN:EAN006'	Message header

DTM+194:20020325:102' Forecast start date 25th of March 2002

DTM+206:20020331:102' Forecast end date 31st of March 2002

NAD+SE+5456789000010::9' Seller identified by the GLN 5456789000010

NAD+SU+5412345000013::9' Supplier identified by the GLN 54123450000103

LOC+162+5456789000024::9' First place of sale identified by the GLN

5456789000024

LIN+1++5412345000105:SRV' First product for which forecast information is being

provided is identified by the GTIN 5412345000105

MOA+203:22000' Forecasted sales value equals 22000

PRI+AAA:110:CA' Forecasted sales net price equals 110

QTY+38E:200' Forecasted sales quantity equals 200

LOC+162+5456789000031::9' Second place of sale identified by the GLN

5456789000031

LIN+2++5412345000105:SRV' Second product for which forecast information is

being provided is identified by the GTIN

5412345000105

MOA+203:14950' Forecasted sales value equals 14950

PRI+AAA:115:CA' Forecasted sales net price equals 115

QTY+38E:130' Forecasted sales quantity equals 130

LOC+162+5456789000048::9' Third place of sale identified by the GLN

5456789000048

LIN+3++5412345000105:SRV'

Third product for which forecast information is being

provided is identified by the GTIN 5412345000105

MOA+203:16576' Forecasted sales value equals 16576

PRI+AAA:112:CA' Forecasted sales net price equals 112

EANCOM® 2002 S3 Part II The Messages

SLSFCT Sales forecast message

6. Examples

QTY+38E:148' Forecasted sales quantity equals 148

UNT+23+ME000001' Total number of segments in the message equals 23

Note:

The EDI interchange will include the UNB..UNZ segments and if applicable, the UNG..UNE segments. (see Part I, section 5.7)

© Copyright GS1 - 37 - Edition 2016