EANCOM® 2002 S3

PRODAT

Product data message

Edition 2016

1.	Introduction	. 2
	Message Structure Chart	
	Branching Diagram	
4.	Segments Description	12
	Segments Layout	
	Example(s)	

1. Introduction

Status

MESSAGE TYPE : PRODAT

REFERENCE DIRECTORY : D.01B

EANCOM® SUBSET VERSION : 004

Definition

A Product Data message is a communication between parties containing master data, to identify and describe products available for supply or for information purposes. This information which changes infrequently does not include commercial terms and conditions but technical and functional product descriptions.

Principles

The message identifies a product or products using codes, descriptive, and other information.

The information received in a Product Data message enables the buyer to select goods according to his needs.

The following information regarding a product or products may be included in the message;

- product identifications(s);
- product characteristics;
- · technical data;
- · handling information.

When required, it is recommended to send free text information in structured formats.

The Product Data message can also be used by suppliers to feed a central catalogue of products, making the information available to all interested parties. In addition, interested parties may be provided with information from a central catalogue or database of products by means of the Product Data message.

© Copyright GS1 - 2 - Edition 2016

2. Message Structure Chart

_			
<u>Pro</u>	oduct Data Hea	ding Section	<u>on</u>
UN	H 1 M	1	- Message header
BGM		- Beginning of message	
DT	M 3 M	10	- Date/time/period
FT	X 4 C	5	
	_		
LME	A 16 C	10	- Measurements
Pro	duct Data Deta	ail Section	
·			- LIN-PIA-DTM-MEA-HAN-DOC-FTX-PGI-SG10-SG11-SG13-SG15-S
			-
			e ,
			·
			·
jj QT	Y 38 C	1	- Quantity

- PAC-MEA-HAN-PCI

 Quantity - Free text

38 C 1

39 C 5 C 5

QTY

_FTX

_SG21

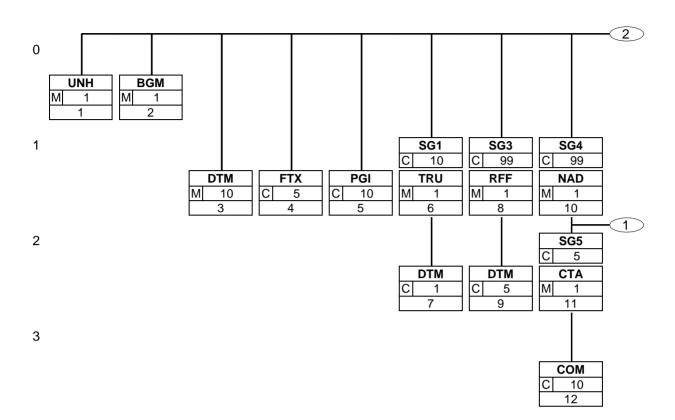
2. Message Structure Chart

11	PAC		40	N/I	1	Dookogo
	PAC		40	IVI	ı	- Package
	MEA		41	С	10	 Measurements
	HAN		42	С	5	 Handling instructions
	PCI		43	С	5	- Package identification
	SG23			С	999999	- HYN-PIA-QTY-SG25
	HYN		44	M	1	 Hierarchy information
	PIA	+	45	С	10	 Additional product id
	QTY		46	С	5	- Quantity
	SG25			С	99	- CCI-CAV-MEA
	CCI		47	M	1	- Characteristic/class id
	CAV		48	С	10	 Characteristic value
Ш	MEA		49	С	10	 Measurements

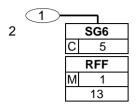
Product Data Summary Section

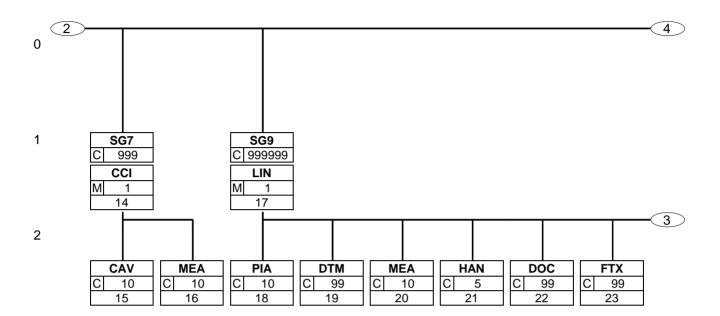
UNT 50 M 1 - Message trailer

© Copyright GS1 - 4 - Edition 2014

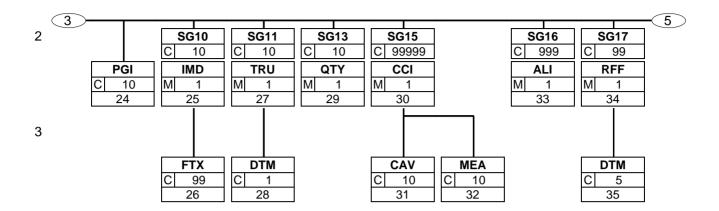


© Copyright GS1 - 5 - Edition 2014

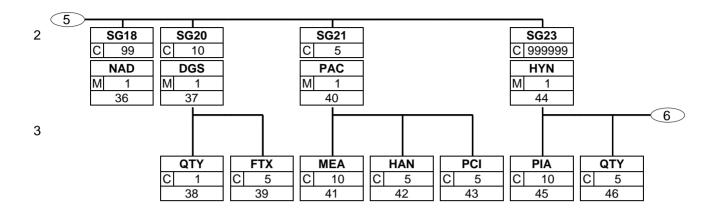


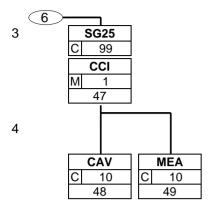


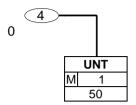
© Copyright GS1 - 7 - Edition 2014



© Copyright GS1 - 8 - Edition 2014







4. Segments Description

Product Data Headi	ng Section
UNH - M 1	- Message header
	This segment is used to head, identify and specify a message.
BGM - M 1	- Beginning of message
	This segment is used to indicate the type and function of the message and to transmit the identifying number.
DTM - M 10	- Date/time/period
	This segment is used to specify the date of the product data message or any dates related to the contents of the entire message.
FTX - C 5	- Free text
	This segment is used to provide free form or coded text information for the entire product data message.
PGI - C 10	- Product group information
	This segment is used to provide product or pricing group information which is valid for the complete message.
SG1 - C 10	- TRU-DTM
TRU - M 1	A group of segments to identify technical rules applicable for all products contained in the message and the rules' issue dates. - Technical rules
	This segment is used to specify any technical rules which relate to all of the products contained in the message.
DTM - C 1	- Date/time/period
	This segment is used to specify the release date of the technical rules given in the previous TRU segment.
SG3 - C 99	- RFF-DTM
DEE M.4	A group of segments for giving references and where necessary, their dates, relating to the whole message.
RFF - M 1	- Reference
	This segment is used to specify any references which are valid for the complete message. References provided here may be overridden at line level, for that line, when the same qualifier is used.
DTM - C 5	- Date/time/period
	This segment is used to specify dates relating to the references provided in the previous RFF segment.
SG4 - C 99	- NAD-SG5-SG6
NAD M.4	A group of segments identifying the parties with associated information relevant to the whole message.
NAD - M 1	- Name and address
	This segment is used to identify the trading partners involved in the product data message. Identification of the message sender is mandatory in the product data message.
SG5 - C 5	- CTA-COM
	A group of segments giving contact details of a specific person and, or department within the party identified in the NAD segment.
CTA - M 1	- Contact information
	This segment is used to identify a contact department or name within the party specified in the NAD segment.

4. Segments Description

COM - C 10	- Communication contact
	This segment is used to provide the communications number and type of communications, for the person or department identified in the preceding CTA segment.
SG6 - C 5	- RFF
	A group of segments used to provide references related to the party identified in the NAD segment.
RFF - M 1	- Reference
	This segment is used to specify any references related to the currently identified party.
SG7 - C 999	- CCI-CAV-MEA
	A group of segments providing common product characteristic and common characteristic details.
CCI - M 1	- Characteristic/class id
	This segment is used to specify any characteristics which apply to all the products in the message.
CAV - C 10	- Characteristic value
	This segment is used to further specify product characteristics which apply to all the products in the message.
MEA - C 10	- Measurements
	This segment is used to specify any measurements related to the currently identified product characteristic class.

Product Data Detail Section

SG9 - C 999999	- LIN-PIA-DTM-MEA-HAN-DOC-FTX-PGI-SG10-SG11-SG13-SG15-SG16-SG17- SG18-SG20-SG21-SG23
LIN - M 1	A group of segments providing details of a single product Line item
	This segment is used to identify the line item for which product data is being provided.
PIA - C 10	- Additional product id
	This segment is used to identify additional product codes for the current line item. Dieses Segment wird zur Angabe zusätzlicher Produktidentifikationen für die aktuelle Position benutzt.
DTM - C 99	- Date/time/period
	This segment is used to specify dates related to the current line item.
MEA - C 10	- Measurements
	This segment is used to specify the physical dimensions of the current line item.
HAN - C 5	- Handling instructions
	This segment is used to provide any handling instructions which are relevant to the current line item.
DOC - C 99	- Document/message details
	This segment is used to identify any documentation related to the current line item, e.g. certificate of origin.
FTX - C 99	- Free text
	This segment is used to provide free form or coded text information related to the

current line item.

4. Segments Description

PGI - C 10	- Product group information
rui - U IU	This segment is used to provide product or price grouping information relevant to
	the current line item only.
SG10 - C 10	- IMD-FTX
IMD - M 1	A group of segments for naming, identification and short description of the product specified within the PRODAT message line item. This group may be repeated to provide name and, or description in one or more other languages. - Item description
וווי טוויו	This segment is used to provide the product description for the current line item.
FTX - C 99	- Free text
	This segment is used to provide free form or coded text information.
SG11 - C 10	- TRU-DTM
	A group of segments to identify technical rules applicable for the actual product and the rules' issue dates.
TRU - M 1	- Technical rules
	This segment is used to specify any technical rules which relate to the current line item only.
DTM - C 1	- Date/time/period
	This segment is used to specify the release date of the technical rules given in the previous TRU segment.
SG13 - C 10	- QTY
	A group of segments to provide quantity for the specified product for example minimum delivery batch, indication of manufacturer's capacity within a given period.
QTY - M 1	- Quantity
	This segment is used to specify the quantities related to the current line item, e.g. the number of consumer units in the traded unit.
SG15 - C 99999	- CCI-CAV-MEA
	A group of segments providing product characteristic and -product characteristic details.
CCI - M 1	- Characteristic/class id
	This segment is used to specify the characteristics of the current line item.
CAV - C 10	- Characteristic value
	This segment is used to further specify product characteristics for the current line item.
MEA - C 10	- Measurements
	This segment is used to specify any measurements related to the currently identified product characteristic class.
SG16 - C 999	- ALI
ALI - M 1	A group of segments providing information on origin and, or special conditions applicable to the product. - Additional information
, t=1 IVI	This segment is used to specify any special conditions applicable for the current line
	item.
SG17 - C 99	- RFF-DTM
	A group of segments giving references related to the product specified in the LIN segment.

4. Segments Description

RFF - M 1	- Reference
	This segment is used to specify any references related to the current line item. References stated here override references specified at header level for the current line only when the same qualifier is used.
DTM - C 5	- Date/time/period
	This segment is used to specify dates related to the references provided in the previous RFF segment.
SG18 - C 99	- NAD
NAD - M 1	A group of segments identifying the parties with associated information. - Name and address
TO W	This segment is used to identify additional parties related to the current line item only, e.g. manufacturer, distributor.
SG20 - C 10	- DGS-QTY-FTX
DGS - M 1	A group of segments containing information about dangerous goods Dangerous goods
	This segment is used to indicate whether the current line item is dangerous or hazardous. The identification of any relevant regulations concerning dangerous goods is possible in this segment.
QTY - C 1	- Quantity
	This segment is used to specify the quantities relevant to the dangerous goods information.
FTX - C 5	- Free text
	This segment is used to specify any additional free text information required for the dangerous goods.
SG21 - C 5	- PAC-MEA-HAN-PCI
DAO . W. 4	A group of segments identifying product specific packaging of the goods identified in the line item, its physical dimensions and marks (for example special packaging relevant for the product).
PAC - M 1	- Package
MEA O 40	This segment is used to describe the packaging for the currently identified line item.
MEA - C 10	- Measurements
	This segment is used to provide measurements relevant to the packaging unit identified in the PAC segment.
HAN - C 5	- Handling instructions
	This segment is used to provide handling instructions relevant to the packaging unit described in the PAC segment.
PCI - C 5	- Package identification
	This segment is used to specify what marks and labels will appear on the packaging identified in the PAC segment.
SG23 - C 999999	- HYN-PIA-QTY-SG25
	A group of segments to specify hierarchical connections from the given product to higher or lower levelled products.
HYN - M 1	- Hierarchy information
	This segment is used to provide hierarchical product information related to the current line item.
PIA - C 10	- Additional product id
	This segment is used to provide a promotional variant number which is part of the identification of a product.

EANCOM® 2002 S3 Part II

PRODAT Product data message

4. Segments Description

QTY - C 5	- Quantity
	This segment is used to specify quantity information related to the current hierarchical product.
SG25 - C 99	- CCI-CAV-MEA
	A group of segments to identify characteristics depending on the product's use within the specified hierarchy.
CCI - M 1	- Characteristic/class id
	This segment is used to specify characteristics related to the currently identified hierarchy.
CAV - C 10	- Characteristic value
	This segment is used to further specify characteristic for the current hierarchy.
MEA - C 10	- Measurements
	This segment is used to specify any measurements related to the currently identified hierarchy characteristic class.

Product Data Summary Section

UNT - M 1 - Message trailer

This segment is a mandatory UN/EDIFACT segment. It must always be the last segment in the message.

This section describes each segment used in the EANCOM® Product data message. The original EDIFACT segment layout is listed. The appropriate comments relevant to the EANCOM® subset are indicated.

The Messages

Notes:

- 1. The segments are presented in the sequence in which they appear in the message. The segment or segment group tag is followed by the (M)andatory / (C)onditional indicator, the maximum number of occurrences and the segment description.
- 2. Reading from left to right, in column one, the data element tags and descriptions are shown, followed by in the second column the EDIFACT status (M or C), the field format, and the picture of the data elements. These first pieces of information constitute the original EDIFACT segment layout.

Following the EDIFACT information, EANCOM® specific information is provided in the third, fourth, and fifth columns. In the third column a status indicator for the use of (C)onditional EDIFACT data elements (see 2.1 through 2.3 below), in the fourth column the restricted indicator (see point 3 on the following page), and in the fifth column notes and code values used for specific data elements in the message.

- 2.1 (M)andatory data elements in EDIFACT segments retain their status in EANCOM®.
- 2.2 Additionally, there are five types of status for data elements with a (C)onditional EDIFACT status, whether for simple, component or composite data elements. These are listed below and can be identified when relevant by the following abbreviations:
 - REQUIRED

 R Indicates that the entity is required and must be sent.

 ADVISED

 A Indicates that the entity is advised or recommended.

 DEPENDENT

 D Indicates that the entity must be sent in certain conditions, as defined by the relevant explanatory note.
 - OPTIONAL **O** Indicates that the entity is optional and may be sent at the discretion of the user.
 - NOT USED **N** Indicates that the entity is not used and should be omitted.
- 2.3 If a composite is flagged as **N, NOT USED**, all data elements within that composite will have blank status indicators assigned to them.
- 3. Status indicators detailed in the fourth column which directly relate to the code values detailed in the fifth **column** may have two values:
 - RESTRICTED * A data element marked with an asterisk (*) in the fourth column indicates that the listed codes in column five are the only codes available for use with this data element, in this message.
 - OPEN

 All data elements where coded representation of data is possible and a restricted set of code values is not indicated are open (no asterisk in fourth column). The available codes are listed in the EANCOM® Data Elements and Code Sets Directory. Code values may be given as examples or there may be a note on the format or type of code to be used.
- 4. Different colours are used for the code values in the segment details: restricted codes are in red and open codes in blue.

© Copyright GS1 - 17 - Edition 2016

Segment number: 1

UNH - M 1 - Message header
Function:

To head, identify and specify a message.

		EDIFACT	GS1	*	Description
0062	Message reference number	M an14	M		Senders unique message reference. Sequence number of the messages in the interchange. DE 0062 in the UNT will be identical. Sender generated.
S009	MESSAGE IDENTIFIER	M	M		
0065	Message type	Man6	M	*	PRODAT = Product data message
0052	Message version number	M an3	M	*	D = Draft version/UN/EDIFACT Directory
0054	Message release number	M an3	M	*	01B = Release 2001 - B
0051	Controlling agency	Man2	M	*	UN = UN/CEFACT
0057	Association assigned code	C an6	R	*	EAN004 = GS1 version control number (GS1 Permanent Code) Indicates that the message is the EANCOM version 004 of the UNSM Product Data.
0068	Common access reference	C an35	N		
S010	STATUS OF THE TRANSFER	С	N		
0070	Sequence of transfers	M n2			
0073	First and last transfer	C a1			

Segment Notes:

This segment is used to head, identify and specify a message.

DE's 0065, 0052, and 0054: Indicates that the message is a UNSM Product Data message based on the EDIFACT D.01B directory.

Example:

UNH+ME000001+PRODAT:D:01B:UN:EAN004'

Segment number: 2

BGM	- M 1 - Beginnin	g of message						
Function	n:							
To indic	cate the type and function of a mes	sage and to tra	ansmi	t th	e identifying number.			
EDIFACT GS1 * Description								
C002	DOCUMENT/MESSAGE NAME	С	R					
1001	Document name code	C an3	R	*	1E = Product data response (GS1 Temporary Code) 289 = Product data message			
1131	Code list identification code	C an17	N		-			
3055	Code list responsible agency code	C an3	D	*	9 = GS1			
1000	Document name	C an35	0					
C106	DOCUMENT/MESSAGE IDENTIFICATION	С	R					
1004	Document identifier	C an35	R		Product data message number assigned by the document sender. For global unique identification of documents Global Document Type Identifier (GDTI) is available.			
1056	Version identifier	C an9	N					
1060	Revision identifier	C an6	N					

© Copyright GS1 - 19 - Edition 2014

1225	Message function code	C an3	R	*	2 = Addition 3 = Deletion 4 = Change 5 = Replace 6 = Confirmation 9 = Original 16 = Proposal The message function, coded is a critical data element in this segment. It applies to all data indicated in the message. The following definitions apply for the restricted codes: 2 = Addition (DE 1229 in LIN is 1 = Addition). This code is used to add new or to provide information on existing products for the first time to the trading partner. 3 = Deletion (DE 1229 in LIN is 2 = Deletion). This code is used to delete products from a partner's master file. In the case of deletion, only the LIN segment needs to be sent in the detail section. 4 = Change (DE 1229 in LIN is 3 = Change). This	
					-	
					1	
					· · · · · · · · · · · · · · · · · · ·	
					code is used to modify any information relevant to a	
					product already known by the trading partner. Only the segments containing modified information needs to be	
					sent. All previously sent data in a modified segment	
					must be provided. All occurrences (repetitions) of a	
					modified segment must be provided (whether	
					modified or not).	
					5 = Replace - To replace a previously sent message	
					identified in the RFF segment of the heading section. 6 = Confirmation (DE 1229 in LIN is 4 = No Change).	
					This code is used when product information contained	
					in a previous transmission is sent again for	
					confirmation purposes.	

© Copyright GS1 - 20 - Edition 2014

Segment number: 2

		EDIFACT	GS1	*	Description
					9 = Original - An original transmission of a Product Data. 16 = Proposal - A proposed or suggested Product Data.
4343	Response type code	C an3	0		

Segment Notes:

This segment is used to indicate the type and function of the message and to transmit the identifying number. All references other than the document number DE 1004 are to be put in the RFF segment (SG3).

Example:

BGM+289+87441+2'

© Copyright GS1 - 21 - Edition 2014

5. Segments Layout

Segment number: 3

DTM	- M	10 - Date/time/period	
Function:			

Function:

To specify date, and/or time, or period.

		EDIFACT	GS1	*	Description
C507	DATE/TIME/PERIOD	M	M		
2005	Date or time or period function code qualifier	M an3	M	*	64 = Delivery date/time, earliest 137 = Document/message date/time 157 = Validity start date 273 = Validity period 21E = End validity date (GS1 Temporary Code) 382 = Earliest sale date
2380	Date or time or period value	C an35	R		
2379	Date or time or period format code	C an3	R		102 = CCYYMMDD 203 = CCYYMMDDHHMM 718 = CCYYMMDD-CCYYMMDD

Segment Notes:

This segment is used to specify the date of the product data message or any dates related to the contents of the entire message.

DE 2005: Identification of the 'Document/message date/time' (code value 137) is mandatory in an EANCOM message.

Example:

DTM+137:20020615:102'

DTM+273:2002061520020914:718'

© Copyright GS1 - 22 - Edition 2014

Segment number:

FTX - C 5 - Free text

Function:

To provide free form or coded text information.

		EDIFACT	GS1	*	Description
4451	Text subject code qualifier	M an3	M		AAI = General information SIN = Special instructions SUR = Supplier remarks ZZZ = Mutually defined
4453	Free text function code	C an3	O	*	1 = Text for subsequent use
C107	TEXT REFERENCE	С	D		This composite is only used when trading partners have agreed to use mutually defined code values.
4441	Free text value code	M an17	M		001 = Reference to standard text between trading partners.
1131	Code list identification code	C an17	O		
3055	Code list responsible agency code	C an3	D		91 = Assigned by supplier or supplier's agent 92 = Assigned by buyer or buyer's agent
C108	TEXT LITERAL	С	D		This composite is only used if coded text can not be used.
4440	Free text value	Man512	M		
4440	Free text value	C an512	O		
4440	Free text value	C an512	0		
4440	Free text value	C an512	0		
4440	Free text value	C an512	0		
3453	Language name code	C an3	D		ISO 639 two alpha code This data element is only used when non coded free text has been provided in data element C108.
4447	Free text format code	C an3	N		

Segment Notes:

This segment is used to provide free form or coded text information for the entire product data message. Use of this segment in free form is not recommended since it may inhibit automatic processing of the product data message. Coded references to standard texts is an available functionality which enables automatic processing and reduces transmission and processing overheads. Standard texts should be mutually defined between trading partners and can be used to cover legal or other requirements.

Example:

FTX+SUR+++COMPLETE HOUSEHOLD DETERGENTS RANGE'

This example is used by the message sender to indicate that the complete range of household detergents are included in the message.

© Copyright GS1 - 23 -**Edition 2014**

5. Segments Layout

Segment number: 5

PGI - C 10 - Product group information

Function:

To indicate the group in which a product belongs.

		EDIFACT	GS1	*	Description
5379	Product group type code	M an3	M	*	3 = Catalogue 4 = Group of products with same price 11 = Product group
C288	PRODUCT GROUP	C	O		
5389	Product group name code	C an25	0		This data element is used to provide the identification of a product group. Identification numbers provided here may be allocated on a bi-lateral basis between trading partners.
1131	Code list identification code	C an17	0		
3055	Code list responsible agency code	C an3	D		91 = Assigned by supplier or supplier's agent 92 = Assigned by buyer or buyer's agent
5388	Product group name	C an35	О		

Segment Notes:

This segment is used to provide product or pricing group information which is valid for the complete message.

Example:

PGI+11+:::DAIRY FOODS'

© Copyright GS1 - 24 - Edition 2014

5. Segments Layout

Segment number: 6

SG1	- C	10 - TRU-DTM
TRU	- M	1 - Technical rules

Function:

A segment specifying technical rules.

		EDIFACT	GS1	*	Description
7402	Object identifier	M an35	M		
1056	Version identifier	C an9	O		
1058	Release identifier	C an9	O		
7175	Rule part identifier	C an7	О		
3055	Code list responsible agency code	C an3	O		5 = ISO (International Organization for Standardization) CEN = Comite European de Normalisation (GS1 Temporary Code)

Segment Notes:

This segment is used to specify any technical rules which relate to all of the products contained in the message.

Example:

TRU+9001+2+1+4+5'

Part 4 of the technical rule 9001, version 2, release 1, issued by ISO.

© Copyright GS1 - 25 - Edition 2014

5. Segments Layout

Segment number: 7

 SG1
 - C
 10 - TRU-DTM

 DTM
 - C
 1 - Date/time/period

Function:

To specify date, and/or time, or period.

		EDIFACT	GS1	*	Description
C507	DATE/TIME/PERIOD	M	M		
2005	Date or time or period function code qualifier	M an3	M		261 = Release date/time
2380	Date or time or period value	C an35	R		
2379	Date or time or period format code	C an3	R		102 = CCYYMMDD 203 = CCYYMMDDHHMM 718 = CCYYMMDD-CCYYMMDD

Segment Notes:

This segment is used to specify the release date of the technical rules given in the previous TRU segment.

Example:

DTM+261:20021015:102'

© Copyright GS1 - 26 - Edition 2014

5. Segments Layout

Segment number: 8

SG3	- C	99 - RFF-DTM
RFF	- M	1 - Reference

Function:

To specify a reference.

		EDIFACT	GS1	*	Description
C506	REFERENCE	M	M		
1153	Reference code qualifier	M an3	M		CR = Customer reference number CT = Contract number ASV = Product data file number PIE = Product inquiry number (GS1 Temporary Code) PL = Price list number Code value PDE is used to give a reference number to a previous product data file. Code value PIE is used to give reference number identifying a previously communicated product inquiry number.
1154	Reference identifier	C an70	R		
1156	Document line identifier	C an6	N		
4000	Reference version identifier	C an35	N		
1060	Revision identifier	C an6	N		

Segment Notes:

This segment is used to specify any references which are valid for the complete message. References provided here may be overridden at line level, for that line, when the same qualifier is used.

Example:

RFF+CR:12332'

© Copyright GS1 - 27 - Edition 2014

5. Segments Layout

Segment number: 9

 SG3
 - C
 99 - RFF-DTM

 DTM
 - C
 5 - Date/time/period

Function:

To specify date, and/or time, or period.

		EDIFACT	GS1	*	Description
C507	DATE/TIME/PERIOD	M	M		
2005	Date or time or period function code qualifier	M an3	M	*	171 = Reference date/time
2380	Date or time or period value	C an35	R		
2379	Date or time or period format code	C an3	R		102 = CCYYMMDD 203 = CCYYMMDDHHMM 718 = CCYYMMDD-CCYYMMDD

Segment Notes:

This segment is used to specify dates relating to the references provided in the previous RFF segment.

Example:

DTM+171:20020202:102'

© Copyright GS1 - 28 - Edition 2014

Segment number: 10

 SG4
 - C
 99 - NAD-SG5-SG6

 NAD
 - M
 1 - Name and address

Function:

To specify the name/address and their related function, either by C082 only and/or unstructured by C058 or structured by C080 thru 3207.

Stractar	ed by C080 thru 3207.	EDIFACT	GS1	*	Description
3035	Party function code qualifier	M an3	M		BY = Buyer GX = Central catalogue party SN = Store number SR = Supplier's agent/representative SU = Supplier
C082	PARTY IDENTIFICATION DETAILS	С	A		
3039	Party identifier	M an35	M		For identification of parties it is recommended to use GLN - Format n13.
1131	Code list identification code	C an17	N		
3055	Code list responsible agency code	C an3	R	*	9 = GS1
C058	NAME AND ADDRESS	С	O		This composite may only be used to fulfill the requirements of directive 2003/58/EC, article 4.
3124	Name and address description	M an35	M		
3124	Name and address description	C an35	O		
3124	Name and address description	C an35	O		
3124	Name and address description	C an35	o		
3124	Name and address description	C an35	o		
C080	PARTY NAME	С	D		
3036	Party name	M an35	M		Party Name in clear text.
3036	Party name	C an35	О		
3036	Party name	C an35	О		
3036	Party name	C an35	0		
3036	Party name	C an35	О		
3045	Party name format code	C an3	o		
C059	STREET	С	D		
3042	Street and number or post office box identifier	M an35	M		Building Name/Number and Street
3042	Street and number or post office box identifier	C an35	O		Name and/or P.O. Box
3042	Street and number or post office box identifier	C an35	O		
3042	Street and number or post office box identifier	C an35	O		
3164	City name	C an35	D		City/Town, clear text.
C819	COUNTRY SUB-ENTITY DETAILS	С	D		
3229	Country sub-entity name code	C an9	О		

Segment number: 10

		EDIFACT	GS1	*	Description
1131	Code list identification code	C an17	О		
3055	Code list responsible agency code	C an3	O		
3228	Country sub-entity name	C an70	O		County/State, clear text.
3251	Postal identification code	C an17	D		Postal Code
3207	Country name code	C an3	D		ISO 3166 two alpha code

Segment Notes:

This segment is used to identify the trading partners involved in the product data message. Identification of the message sender is mandatory in the product data message.

In addition, if it exists, it is recommended that the identification of the message recipient is provided.

Example:

NAD+SU+5071615111110::9' NAD+BY+5098765111111::9'

Dependency Notes:

The following composites and data elements are only used when a coded name and address can not be used.

The affected composites and data elements are as follows:

C080 - C059 - 3164 - C819 - 3251 - 3207

Segment number: 11

SG4	- C	99 - NAD-SG5-SG6
SG5	- C	5 - CTA-COM
CTA	- M	1 - Contact information

Function:

To identify a person or a department to whom communication should be directed.

		EDIFACT	GS1	*	Description
3139	Contact function code	C an3	R		OC = Order contact SA = Sales administration
C056	DEPARTMENT OR EMPLOYEE DETAILS	С	O		
3413	Department or employee name code	C an17	О		
3412	Department or employee name	C an35	О		

Segment Notes:

This segment is used to identify a contact department or name within the party specified in the NAD segment. The use of Global Location Number is particularly suitable for this purpose.

Example:

CTA+OC+:W MILLS'

The person to contact, within the company identified, to handle issues relating to orders is W Mills.

CTA+SA+5412345000006'

The sales administration contact is identified by means of the Global Location Number 5412345000006.

© Copyright GS1 - 31 - Edition 2014

Segment number: 12

SG4	- C	99 - NAD-SG5-SG6
SG5	- C	5 - CTA-COM
COM	- C	10 - Communication contact

Function:

To identify a communication number of a department or a person to whom communication should be directed.

		EDIFACT	GS1	*	Description
C076	COMMUNICATION CONTACT	M	M		
3148	Communication address identifier	M an512	M		
3155	Communication address code qualifier	M an3	М		EI = EDI EM = Electronic mail TE = Telephone AO = Uniform Resource Location (URL)

Segment Notes:

This segment is used to provide the communications number and type of communications, for the person or department identified in the preceding CTA segment.

Example:

COM+004461879523:FX'

© Copyright GS1 - 32 - Edition 2014

Segment number: 13

SG4	- C	99 - NAD-SG5-SG6
SG6	- C	5 - RFF
RFF	- M	1 - Reference

Function:

To specify a reference.

		EDIFACT	GS1	*	Description
C506	REFERENCE	M	M		
1153	Reference code qualifier	M an3	M	*	YC1 = Additional party identification (GS1 Temporary Code) FC = Fiscal number GN = Government reference number VA = VAT registration number AVB = Product characteristics directory
1154	Reference identifier	C an70	R		
1156	Document line identifier	C an6	N		
4000	Reference version identifier	C an35	0		
1060	Revision identifier	C an6	N		

Segment Notes:

This segment is used to specify any references related to the currently identified party.

Example: RFF+GN:IRL5524'

© Copyright GS1 **Edition 2014** - 33 -

5. Segments Layout

Segment number: 14

SG7 - C 999 - CCI-CAV-MEA
CCI - M 1 - Characteristic/class id

Function:

To identify and describe a specific characteristic and its relevance for subsequent business processes.

		EDIFACT	GS1	*	Description
7059	Class type code	C an3	О		11 = Product
C502	MEASUREMENT DETAILS	С	N		
6313	Measured attribute code	C an3	О		
6321	Measurement significance code	C an3			
6155	Non-discrete measurement name code	C an17			
6154	Non-discrete measurement name	C an70			
C240	PRODUCT CHARACTERISTIC	С	0		
7037	Characteristic description code	M an17	M		This data element is used to identify the characteristics of a line item in user coded form. As no EDIFACT code list exists for this data element codes should be from the EANCOM code list or be allocated depending on the requirements of the user. Should it not be possible to provide a user code in this data element and a free form characteristic description is used in data element 7036, then it is recommended that the code value 'ZZZ' be put in data element 7037 (which is mandatory). ZZZ = Mutually defined (GS1 Permanent Code)
1131	Code list identification code	C an17	О		
3055	Code list responsible agency code	C an3	D		9 = GS1 60 = Assigned by national trade agency 91 = Assigned by supplier or supplier's agent 92 = Assigned by buyer or buyer's agent
7036	Characteristic description	C an35	0		This data element is used to provide free form text characteristics for use where no coded values exist in data element 7037.
7036	Characteristic description	C an35	О		
4051	Characteristic relevance code	C an3	N		

Segment Notes:

This segment is used to specify any characteristics which apply to all the products in the message.

Example:

CCI+11++X1::9'

© Copyright GS1 - 34 - Edition 2014

5. Segments Layout

Segment number: 15

SG7	- C	999 - CCI-CAV-MEA
CAV	- C	10 - Characteristic value

Function:

To provide the value of a characteristic.

		EDIFACT	GS1	*	Description
C889	CHARACTERISTIC VALUE	M	M		
7111	Characteristic value description code	C an3	A		This data element is used to provide characteristic values. As no EDIFACT code list exists for this data element codes should be allocated depending on the requirements of the user.
1131	Code list identification code	C an17	O		
3055	Code list responsible agency code	C an3	D		9 = GS1 91 = Assigned by supplier or supplier's agent 92 = Assigned by buyer or buyer's agent
7110	Characteristic value description	C an35	0		
7110	Characteristic value description	C an35	0		

Segment Notes:

This segment is used to further specify product characteristics which apply to all the products in the message.

Example:

This example indicates that the ingredient E15 is present in the product. The code E15 has been allocated by a national agency.

CAV+E15::60'

© Copyright GS1 - 35 - Edition 2014

Segment number: 16

 SG7
 - C
 999 - CCI-CAV-MEA

 MEA
 - C
 10 - Measurements

Function:

To specify physical measurements, including dimension tolerances, weights and counts.

		EDIFACT	GS1	*	Description
6311	Measurement purpose code qualifier	M an3	M		PD = Physical dimensions (product ordered) SV = Specification value
C502	MEASUREMENT DETAILS	С	0		
6313	Measured attribute code	C an3	A		AAA = Unit net weight DI = Diameter DP = Depth HT = Height dimension LN = Length dimension TH = Thickness
6321	Measurement significance code	C an3	O		3 = Approximately 4 = Equal to
6155	Non-discrete measurement name code	C an17	O		
6154	Non-discrete measurement name	C an70	N		
C174	VALUE/RANGE	С	R		
6411	Measurement unit code	M an3	M		CMT = centimetre FOT = foot GRM = gram MMT = millimetre MTR = metre P1 = percent YRD = yard SML = Square metre per litre (GS1 Temporary Code) D21 = square metre per kilogram E32 = Litre per hour L2 = litre per minute KMH = kilometre per hour NEW = newton C60 = ohm centimetre PAL = pascal DMQ = cubic decimetre 28 = kilogram per square metre KPA = kilopascal
6314	Measurement value	C an18	O		
6162	Range minimum value	C n18	O		
6152	Range maximum value	C n18	0		
6432	Significant digits quantity	C n2	N		
7383	Surface or layer code	C an3	N		

Segment Notes:

This segment is used to specify any measurements related to the currently identified product characteristic class.

Example:

MEA+SV++P1:15'

When used in conjunction with example 3 in the CCI and CAV segments, this MEA segment indicates the

EANCOM® 2002 S3 Part II

PRODAT Product data message

5. Segments Layout

Segment number: 16

measurements for the specification identified in the CCI and CAV segments. In this instance the ingredient E15 is 15% of the total ingredients for the product.

© Copyright GS1 - 37 - Edition 2014

Segment number: 17

SG9 - C 999999 - LIN-PIA-DTM-MEA-HAN-DOC-FTX-PGI-SG10-SG11-SG13-SG15-SG16-SG17-

SG18-SG20-SG21-SG23

LIN - M 1 - Line item

Function:

To identify a line item and configuration.

		EDIFACT	GS1	*	Description
1082	Line item identifier	C an6	R		Application generated number of the item lines within the product data message.
1229	Action request/notification description code	C an3	0	*	1 = Added 2 = Deleted 3 = Changed 4 = No action 10 = Not found 1 = Addition - This code is used for adding new products or for providing information about existing products for the first time to a new trading partner. 2 = Deletion - This code is used to delete a product from the partner's item file. In the case of deletion, only the LIN segment needs to be sent. 3 = Change - This code is used to modify or add any information relevant to a product already known by the trading partner. Only the segments containing modified information need to be sent. All previously sent data in a modified segment must be provided. All occurrences (repetitions) of a modified segment must be provided (whether modified or not). 4 = No Action - This code is used when the product information has already been sent to the trading partner. It is sent again for confirmation. 10 = Not found - This code is used when the message responds to a previous PRODAT message. It is used to indicate that the GTIN included in the PRODAT could not be found on the product data base of the party receiving the PRODAT message.
C212	ITEM NUMBER IDENTIFICATION	С	D		This composite is only used for the identification of GS1/UPC codes. If another coding structure is required, e.g. HIBC, this composite will not be used and the code will be detailed in the PIA segment.
7140	Item identifier	C an35	R		Format n14 GTIN
7143	Item type identification code	C an3	R	*	SRV = GS1 Global Trade Item Number
1131	Code list identification code	C an17	N		
3055	Code list responsible agency code	C an3	N		
C829	SUB-LINE INFORMATION	С	N		
5495	Sub-line indicator code	C an3			
1082	Line item identifier	C an6			
1222	Configuration level number	C n2	N		
7083	Configuration operation code	C an3	N		

Segment Notes:

This segment is used to identify the line item for which product data is being provided.

© Copyright GS1 - 38 - Edition 2014

EANCOM® 2002 S3 Part II

PRODAT Product data message

5. Segments Layout

Segment number: 17

If Global Trade Item Numbers are available it is mandatory to use GTIN within the LIN segment.

Example:

LIN+1++5412345123453:SRV'

© Copyright GS1 - 39 - Edition 2014

EANCOM® 2002 S3 Part II

PRODAT Product data message

5. Segments Layout

Segment number: 18

SG9 - C 999999 - LIN-PIA-DTM-MEA-HAN-DOC-FTX-PGI-SG10-SG11-SG13-SG15-SG16-SG17-SG18-SG20-SG21-SG23

PIA - C 10 - Additional product id

Function:

To specify additional or substitutional item identification codes.

EDIFACT GS1 * Description

ļ	1 = Additional identification	*	M	r code M an3	7 Product identifier code	4347
etitution	2 = Identification for potential substitution		141	reductivi ani5	qualifier	7377
titution	3 = Substituted by				quanner	
	4 = Substituted by					
	5 = Product identification					
	X1 = No substitution accepted (GS1					
	Temporary Code)					
stricted	Product Id function, coded has the following restricted					
	coded functions:					
	1 - Additional identification - To provide an additional					
LIN	identity for the primary GTIN identified in the LIN					
	segment. The additional code can consist of:					
nore	A supplemental identification which provides more					
	information complementary to the main GTIN					
ber,	provided in the LIN segment, e.g., a batch number,					
ve	promotional variant number, etc, or an alternative					
	identification which may be used instead of the main					
	GTIN provided in the LIN segment, e.g., a buyer's					
	article number, an HIBC code, etc,.					
provide	2 - Identification for potential substitution - To provide					
•	the GTIN of a product which can substitute the					
LIN	product identified by the GTIN provided in the LIN					
	segment when the latter is temporarily unavailable,					
	e.g., a similar or identical product coded with a					
	different GTIN (article coded in a different country), a					
•	different size unit of the same product, a similar					
	product with for example a different brand name.					
	3 - Substituted by - To provide the GTIN of a product					
	which has substituted the product identified in the LIN					
ne En	segment.					
may	In the Product Data message this function code may					
	be used to inform trading partners of a number					
	change relevant to a product. In this case, the LIN					
	segment will contain the old trade item number and the 'Substituted By' PIA segment, the new trade item					
Itelli	•					
arodust	number. 4. Substituted for To provide the CTIN of a product					
	4 - Substituted for - To provide the GTIN of a product					
umeu	which has been substituted for the product identified					
	by the GTIN in the LIN segment.					
шау	In the Product Data message this function code may					
INI	be used to inform trading partners of a number					
IIN						
1.1						
old						
•	· · · · · · · · · · · · · · · · · ·					
been	-					
	X1 - No substitution accepted - The buyer will not					
	accept any other product code than the one specified					
IN	in the LIN segment. The code specified in the LIN					
old nar bed not cifi	change relevant to a product. In this case, the LIN segment will contain the new GTIN and the 'Substituted For' PIA segment will identify the old GTIN which has been substituted. 5 - Product Identification - To provide the primar product identification code when no GTIN has been provided in the LIN segment. X1 - No substitution accepted - The buyer will not accept any other product code than the one specification is compared to the content of the con					

Segment number: 18

		EDIFACT	GS1	*	1
					segment is repeated in the PIA segment to confirm the only code acceptable.
C212	ITEM NUMBER IDENTIFICATION	M	M		
7140	Item identifier	C an35	R		
7143	Item type identification code	C an3	R		AC = HIBC (Health Industry Bar Code) IB = ISBN (International Standard Book Number) IN = Buyer's item number PV = Promotional variant number SRV = GS1 Global Trade Item Number SA = Supplier's article number
1131	Code list identification code	C an17	O		
3055	Code list responsible agency code	C an3	D		9 = GS1 91 = Assigned by supplier or supplier's agent 92 = Assigned by buyer or buyer's agent
C212	ITEM NUMBER IDENTIFICATION	С	O		
7140	Item identifier	C an35	R		
7143	Item type identification code	C an3	R		
1131	Code list identification code	C an17	0		
3055	Code list responsible agency code	C an3	D		
C212	ITEM NUMBER IDENTIFICATION	С	О		
7140	Item identifier	C an35	R		
7143	Item type identification code	C an3	R		
1131	Code list identification code	C an17	O		
3055	Code list responsible agency code	C an3	D		
C212	ITEM NUMBER IDENTIFICATION	С	O		
7140	Item identifier	C an35	R		
7143	Item type identification code	C an3	R		
1131	Code list identification code	C an17	0		
3055	Code list responsible agency code	C an3	D		
C212	ITEM NUMBER IDENTIFICATION	С	О		
7140	Item identifier	C an35	R		
7143	Item type identification code	C an3	R		
1131	Code list identification code	C an17	0		
3055	Code list responsible agency code	C an3	D		

© Copyright GS1 - 42 - Edition 2014

5. Segments Layout

Segment number: 18

Examples:

Dieses Segment wird zur Angabe zusätzlicher Produktidentifikationen für die aktuelle Position benutzt. PIA+1+ABF5682:IN'

In this example the PIA segment is used to provide an additional identification to the GTIN provided in the LIN segment. The GTIN 5412345123453 provided in the LIN segment refers to the internal buyer's item number ABF5682.

PIA+2+5412345111184:SRV'

In this example the 'Identification for potential substitution' PIA segment is used to provide a number identification for substitution. The product identified with the GTIN 5412345123453 in the LIN segment can be substituted by the product identified in the current PIA segment by the GTIN 5412345111184 in case the former is not available.

PIA+3+5412345111184:SRV'

In this example the 'Substituted By' PIA segment is used to identify a number which is replacing the current primary GTIN. The current number is identified in the 'Product Identification' PIA segment.

PIA+4+5410738251028:SRV'

In this example the 'Substituted For' PIA segment is used to provide the number of the product which is being substituted for the former primary GTIN. The new code 5412345111184 would be included in the message in the 'Product Identification' LIN segment.

PIA+5+2209953C001L:AC'

This example details the HIBC code 2209953C001L which is provided as the primary product code because no GTIN was provided in the LIN segment.

PIA+X1+5412345111115:SRV'

This example details the situation where the buyer explicitly specifies that no other product is acceptable but the one specified in the LIN segment. The PIA re-specifies the product code from the LIN segment.

© Copyright GS1 - 43 - Edition 2014

5. Segments Layout

Segment number: 19

SG9 - C 999999 - LIN-PIA-DTM-MEA-HAN-DOC-FTX-PGI-SG10-SG11-SG13-SG15-SG16-SG17-

SG18-SG20-SG21-SG23

DTM - C 99 - Date/time/period

Function:

To specify date, and/or time, or period.

		EDIFACT	GS1	*	Description
C507	DATE/TIME/PERIOD	M	M		
2005	Date or time or period function code qualifier	M an3	M		44 = Availability 157 = Validity start date 169 = Lead time 273 = Validity period 21E = End validity date (GS1 Temporary Code)
2380	Date or time or period value	C an35	R		
2379	Date or time or period format code	C an3	R		102 = CCYYMMDD 718 = CCYYMMDD-CCYYMMDD 802 = Month 803 = Week 804 = Day

Segment Notes:

This segment is used to specify dates related to the current line item.

Example:

DTM+44:20020701:102'

The product will be available on the 1st of July 2002.

DTM+169:3:803'

The lead time on the product is 3 weeks.

© Copyright GS1 - 44 - Edition 2014

5. Segments Layout

Segment number: 20

SG9 - C 999999 - LIN-PIA-DTM-MEA-HAN-DOC-FTX-PGI-SG10-SG11-SG13-SG15-SG16-SG17-

SG18-SG20-SG21-SG23

MEA - C 10 - Measurements

Function:

To specify physical measurements, including dimension tolerances, weights and counts.

		EDIFACT	GS1	*	Description
6311	Measurement purpose code qualifier	M an3	M		PD = Physical dimensions (product ordered)
C502	MEASUREMENT DETAILS	С	A		
6313	Measured attribute code	C an3	A		AAA = Unit net weight DI = Diameter DP = Depth HT = Height dimension LN = Length dimension TH = Thickness
6321	Measurement significance code	C an3	0		3 = Approximately 4 = Equal to
6155	Non-discrete measurement name code	C an17	O		
6154	Non-discrete measurement name	C an70	N		
C174	VALUE/RANGE	С	R		
6411	Measurement unit code	M an3	M		CMT = centimetre FOT = foot GRM = gram MMT = millimetre MTR = metre P1 = percent YRD = yard SML = Square metre per litre (GS1 Temporary Code) D21 = square metre per kilogram E32 = Litre per hour L2 = litre per minute KMH = kilometre per hour NEW = newton C60 = ohm centimetre PAL = pascal DMQ = cubic decimetre 28 = kilogram per square metre KPA = kilopascal
6314	Measurement value	C an18	О		
6162	Range minimum value	C n18	0		
6152	Range maximum value	C n18	0		
6432	Significant digits quantity	C n2	N		
7383	Surface or layer code	C an3	N		

Segment Notes:

This segment is used to specify the physical dimensions of the current line item.

Example:

MEA+PD+LN:4+MTR:8'

EANCOM® 2002 S3 Part II

PRODAT Product data message

5. Segments Layout

Segment number: 20

The precise length of the product identified by the GTIN 5412345123453 is 8 metres.

© Copyright GS1 - 46 - Edition 2014

Segment number: 21

SG9 - C 999999 - LIN-PIA-DTM-MEA-HAN-DOC-FTX-PGI-SG10-SG11-SG13-SG15-SG16-SG17-

SG18-SG20-SG21-SG23

HAN - C 5 - Handling instructions

Function:

To specify handling and where necessary, notify hazards.

		EDIFACT	GS1	*	Description
C524	HANDLING INSTRUCTIONS	С	A		
4079	Handling instruction description code	C an3	R		BIG = Outsized (GS1 Temporary Code) CRU = Crushable (GS1 Temporary Code) EAT = Foodstuffs (GS1 Temporary Code) HWC = Handle with care (GS1 Temporary Code) PSC = Pest controlling (GS1 Temporary Code) STR = Stacking restricted (GS1 Temporary Code) UST = Unstackable (GS1 Temporary Code)
1131	Code list identification code	C an17	A		
3055	Code list responsible agency code	C an3	D	*	9 = GS1 This data element is only used when GS1 codes are used in data element 4079.
4078	Handling instruction description	C an70	О		
C218	HAZARDOUS MATERIAL	С	0		
7419	Hazardous material category name code	C an7	D		The preferred way to provide 'ADR international classification' or 'Hazardous material standard text' is to use DE 1131. Used to provide the material class code of an organization.
1131	Code list identification code	C an17	0		ADR = Accord Europeen au transport international dangereuses (GS1 Temporary Code) HMT = Hazardous material standard text (GS1 Temporary Code)
3055	Code list responsible agency code	C an3	D	*	9 = GS1 This data element is only used when GS1 codes are used in data element 7419.
7418	Hazardous material category name	C an35	О		To be used when no code value is available for DE7419.

Segment Notes:

This segment is used to provide any handling instructions which are relevant to the current line item.

Example:

HAN+EAT::9'

© Copyright GS1 - 47 - Edition 2014

5. Segments Layout

Segment number: 22

SG9 - C 999999 - LIN-PIA-DTM-MEA-HAN-DOC-FTX-PGI-SG10-SG11-SG13-SG15-SG16-SG17-

SG18-SG20-SG21-SG23

DOC - C 99 - Document/message details

Function:

To identify documents and details directly related to it.

		EDIFACT	GS1	*	Description
C002	DOCUMENT/MESSAGE NAME	M	M		
1001	Document name code	C an3	R		1 = Certificate of analysis 2 = Certificate of conformity 3 = Certificate of quality 861 = Certificate of origin YB4 = Media campaign document (GS1 Temporary Code) YB5 = Product Marketing document, detailed (GS1 Temporary Code) YB6 = Product Marketing document, concise (GS1 Temporary Code)
1131	Code list identification code	C an17	0		
3055	Code list responsible agency code	C an3	D		
1000	Document name	C an35	N		
C503	DOCUMENT/MESSAGE DETAILS	С	O		
1004	Document identifier	C an35	R		
1373	Document status code	C an3	N		
1366	Document source description	C an70	N		
3453	Language name code	C an3	N		
1056	Version identifier	C an9	N		
1060	Revision identifier	C an6	N		
3153	Communication medium type code	C an3	N		
1220	Document copies required quantity	C n2	N		
1218	Document originals required quantity	C n2	N		

Segment Notes:

This segment is used to identify any documentation related to the current line item, e.g. certificate of origin.

Example:

DOC+861+NL52441'

This example indicates that a certificate of origin with the number NL52441 exists for the current line item.

© Copyright GS1 - 48 - Edition 2014

5. Segments Layout

Segment number: 23

SG9 - C 999999 - LIN-PIA-DTM-MEA-HAN-DOC-FTX-PGI-SG10-SG11-SG13-SG15-SG16-SG17-

SG18-SG20-SG21-SG23

FTX - C 99 - Free text

Function:

To provide free form or coded text information.

		EDIFACT	GS1	*	Description
4451	Text subject code qualifier	M an3	M		AAI = General information AFF = Batch code structure ITS = Testing instructions PRD = Product information SIN = Special instructions SUR = Supplier remarks
4453	Free text function code	C an3	0	*	1 = Text for subsequent use
C107	TEXT REFERENCE	С	D		This composite is only used when trading partners have agreed to use mutually defined code values.
4441	Free text value code	Man17	M		
1131	Code list identification code	C an17	0		
3055	Code list responsible agency code	C an3	D		91 = Assigned by supplier or supplier's agent 92 = Assigned by buyer or buyer's agent
C108	TEXT LITERAL	С	D		This composite is only used if coded text can not be used.
4440	Free text value	M an512	M		
4440	Free text value	C an512	O		
4440	Free text value	C an512	0		
4440	Free text value	C an512	0		
4440	Free text value	C an512	0		
3453	Language name code	C an3	D		ISO 639 two alpha code This data element is only used when non coded free text has been provided in data element C108.
4447	Free text format code	C an3	N		

Segment Notes:

This segment is used to provide free form or coded text information related to the current line item. Use of this segment in free form is not recommended since it may inhibit automatic processing of the product data message. Coded references to standard texts is an available functionality which enables automatic processing and reduces transmission and processing overheads. Standard texts should be mutually defined between trading partners and can be used to cover legal or other requirements.

Example:

FTX+AAI+++TOP SELLING PRODUCT IN ITS FIELD IN NINE COUNTRIES'

© Copyright GS1 - 49 - Edition 2014

5. Segments Layout

Segment number: 24

SG9 - C 999999 - LIN-PIA-DTM-MEA-HAN-DOC-FTX-PGI-SG10-SG11-SG13-SG15-SG16-SG17-

SG18-SG20-SG21-SG23

PGI - C 10 - Product group information

Function:

To indicate the group in which a product belongs.

		EDIFACT	GS1	*	Description
5379	Product group type code	M an3	M	*	3 = Catalogue 4 = Group of products with same price
					11 = Product group
C288	PRODUCT GROUP	C	O		
5389	Product group name code	C an25	O		
1131	Code list identification code	C an17	O		
3055	Code list responsible agency code	C an3	D		
5388	Product group name	C an35	0		

Segment Notes:

This segment is used to provide product or price grouping information relevant to the current line item only.

Example:

PGI+4'

© Copyright GS1 - 50 - Edition 2014

Segment number: 25

SG9	- C	999999 - LIN-PIA-DTM-MEA-HAN-DOC-FTX-PGI-SG10-SG11-SG13-SG15-SG16-SG17- SG18-SG20-SG21-SG23
SG10	- C	10 - IMD-FTX
IMD	- M	1 - Item description

Function:

To descr	ribe an item in either an industry or	r free format.			
		EDIFACT	GS1	*	Description
7077	Description format code	C an3	R		A = Free-form long description B = Code and text C = Code (from industry code list) D = Free-form price look up E = Free-form short description F = Free-form S = Structured (from industry code list) This DE qualifies the type of description as: free-form, free form long, free form short or free form PLU. The actual text descriptions are provided in one or more occurrences of DE 7008. If more than one description type is needed, the IMD segment is repeated.
C272	ITEM CHARACTERISTIC	С	О		
7081	Item characteristic code	C an3	R		4 = Finish 35 = Colour 98 = Size 219 = Style HAN = Handling instructions (GS1 Temporary Code) HAZ = Hazardous material codes (GS1 Temporary Code) KEY = Keyword (GS1 Temporary Code) If colour descriptions are provided the actual code is in DE 7009 followed by the relevant code list responsible agency.
1131	Code list identification code	C an17	O		
3055	Code list responsible agency code	C an3	D	*	9 = GS1 Must be used if DE7081 contains an GS1 Code.
C273	ITEM DESCRIPTION	С	A		
7009	Item description code	C an17	0		CU = Consumer unit (GS1 Permanent Code) DIC = Discount coupon (GS1 Permanent Code) DU = Despatch unit (GS1 Permanent Code) HN = Handling unit (GS1 Permanent Code) IN = Invoicing unit (GS1 Permanent Code) IT = Intermediate unit (GS1 Permanent Code) NO = Not an ordering unit (GS1 Permanent Code) TU = Traded unit (GS1 Permanent Code) SG = Standard group of products (mixed assortment) (GS1 Permanent Code) SU = Smallest unit (GS1 Permanent Code) VQ = Variable quantity product (GS1 Permanent Code)
					remaient code)

Segment number: 25

		EDIFACT	GS1	*	Description
3055	Code list responsible agency code	C an3	D		 9 = GS1 91 = Assigned by supplier or supplier's agent 92 = Assigned by buyer or buyer's agent
7008	Item description	C an256	O		
7008	Item description	C an256	O		
3453	Language name code	C an3	0		
7383	Surface or layer code	C an3	N		

Segment Notes:

This segment is used to provide the product description for the current line item.

Product description information is required in the Product Data message when a product is new or its description has been amended, otherwise its use is not recommended.

If you wish to indicate that promotional details are marked on the package, then this should be indicated in DE 7233 in the PAC segment.

Example:

This example details a free form description of a product as being a book case.

IMD+C++CU::9'

This example details the fact that the current line item is a consumer unit.

IMD+F++:::BOOK CASE'

This example details a free form description of a product as being a book case.

© Copyright GS1 - 52 - Edition 2014

Segment number: 26

SG9	- C	999999 - LIN-PIA-DTM-MEA-HAN-DOC-FTX-PGI-SG10-SG11-SG13-SG15-SG16-SG17- SG18-SG20-SG21-SG23
SG10	- C	10 - IMD-FTX
FTX	- C	99 - Free text

Function:

To provide free form or coded text information.

		EDIFACT	GS1	*	Description
4451	Text subject code qualifier	M an3	M		AFG = Product application PRD = Product information
4453	Free text function code	C an3	O	*	1 = Text for subsequent use
C107	TEXT REFERENCE	С	D		This composite is only used when trading partners have agreed to use mutually defined code values.
4441	Free text value code	Man17	M		
1131	Code list identification code	C an17	O		
3055	Code list responsible agency code	C an3	D		91 = Assigned by supplier or supplier's agent 92 = Assigned by buyer or buyer's agent
C108	TEXT LITERAL	С	D		This composite is only used if coded text can not be used.
4440	Free text value	Man512	M		
4440	Free text value	C an512	O		
4440	Free text value	C an512	O		
4440	Free text value	C an512	O		
4440	Free text value	C an512	0		
3453	Language name code	C an3	D		ISO 639 two alpha code This data element is only used when non coded free text has been provided in data element C108.
4447	Free text format code	C an3	N		

Segment Notes:

This segment is used to provide free form or coded text information.

Use of this segment in free form is not recommended since it may inhibit automatic processing of the product data message. Coded references to standard texts is an available functionality which enables automatic processing and reduces transmission and processing overheads. Standard texts should be mutually defined between trading partners and can be used to cover legal or other requirements.

Example:

FTX+AFG+1+002::92'

© Copyright GS1 - 53 - Edition 2014

5. Segments Layout

Segment number: 27

SG9	- C	999999 - LIN-PIA-DTM-MEA-HAN-DOC-FTX-PGI-SG10-SG11-SG13-SG15-SG16-SG17- SG18-SG20-SG21-SG23
SG11	- C	10 - TRU-DTM
TRU	- M	1 - Technical rules

Function:

A segment specifying technical rules.

		EDIFACT	GS1	*	Description
7402	Object identifier	M an35	M		
1056	Version identifier	C an9	O		
1058	Release identifier	C an9	O		
7175	Rule part identifier	C an7	O		
3055	Code list responsible agency code	C an3	O		5 = ISO (International Organization for Standardization) CEN = Comite European de Normalisation (GS1 Temporary Code)

Segment Notes:

This segment is used to specify any technical rules which relate to the current line item only.

Example:

TRU+9001+2+1+6+5'

Part 6 of the technical rule 9001, version 2, release 1, issued by ISO.

© Copyright GS1 - 54 - Edition 2014

5. Segments Layout

Segment number: 28

SG9	- C	999999 - LIN-PIA-DTM-MEA-HAN-DOC-FTX-PGI-SG10-SG11-SG13-SG15-SG16-SG17-SG18-SG20-SG21-SG23
SG11	- C	10 - TRU-DTM
DTM	- C	1 - Date/time/period

Function:

To specify date, and/or time, or period.

		EDIFACT	GS1	*	Description
C507	DATE/TIME/PERIOD	M	M		
2005	Date or time or period function code qualifier	M an3	M		261 = Release date/time
2380	Date or time or period value	C an35	R		
2379	Date or time or period format code	C an3	R		102 = CCYYMMDD 203 = CCYYMMDDHHMM 718 = CCYYMMDD-CCYYMMDD

Segment Notes:

This segment is used to specify the release date of the technical rules given in the previous TRU segment.

Example:

DTM+261:20020120:102'

© Copyright GS1 - 55 - Edition 2014

5. Segments Layout

Segment number: 29

SG9	- C	999999 - LIN-PIA-DTM-MEA-HAN-DOC-FTX-PGI-SG10-SG11-SG13-SG15-SG16-SG17-SG18-SG20-SG21-SG23
SG13	- C	10 - QTY
QTY	- M	1 - Quantity

Function:

To specify a pertinent quantity.

		EDIFACT	GS1	*	Description
C186	QUANTITY DETAILS	M	M		
6063	Quantity type code qualifier	M an3	M		 59 = Number of consumer units in the traded unit 17E = Number of units in lower packaging or configuration level (GS1 Temporary Code) 45E = Number of units in higher packaging or configuration level (GS1 Temporary Code)
6060	Quantity	M an35	M		
6411	Measurement unit code	C an3	0		KGM = kilogram

Segment Notes:

This segment is used to specify the quantities related to the current line item, e.g. the number of consumer units in the traded unit.

Example:

QTY+59:40'

© Copyright GS1 - 56 - Edition 2014

Segment number: 30

SG9	- C	999999 - LIN-PIA-DTM-MEA-HAN-DOC-FTX-PGI-SG10-SG11-SG13-SG15-SG16-SG17-SG18-SG20-SG21-SG23
SG15	- C	99999 - CCI-CAV-MEA
CCI	- M	1 - Characteristic/class id

Function:

To identify and describe a specific characteristic and its relevance for subsequent business processes.

	<u>, </u>				
		EDIFACT	GS1	*	Description
7059	Class type code	C an3	O		11 = Product
C502	MEASUREMENT DETAILS	C	N		
6313	Measured attribute code	C an3	O		
6321	Measurement significance code	C an3			
6155	Non-discrete measurement name code	C an17			
6154	Non-discrete measurement name	C an70			
C240	PRODUCT CHARACTERISTIC	С	О		
7037	Characteristic description code	M an17	M		This data element is used to identify the characteristics of a line item in user coded form. As no EDIFACT code list exists for this data element codes should be from the EANCOM code list or be allocated depending on the requirements of the user. Should it not be possible to provide a user code in this data element and a free form characteristic description is used in data element 7036, then it is recommended that the code value 'ZZZ' be put in data element 7037 (which is mandatory). ZZZ = Mutually defined (GS1 Permanent Code)
1131	Code list identification code	C an17	O		
3055	Code list responsible agency code	C an3	D		9 = GS1 60 = Assigned by national trade agency 91 = Assigned by supplier or supplier's agent 92 = Assigned by buyer or buyer's agent
7036	Characteristic description	C an35	O		This data element is used to provide free form text characteristics for use where no coded values exist in data element 7037.
7036	Characteristic description	C an35	0		
4051	Characteristic relevance code	C an3	N		
					·

Segment Notes:

This segment is used to specify the characteristics of the current line item.

Example:

CCI+11++ZZZ::91:FABRIC'

This example indicates for the textile industry that the product characteristic being identified is for fabric. As no code value is available (code ZZZ is a dummy because DE 7037 is mandatory) the information is provided in free text form.

© Copyright GS1 - 57 - Edition 2014

5. Segments Layout

Segment number: 31

SG9	- C	999999 - LIN-PIA-DTM-MEA-HAN-DOC-FTX-PGI-SG10-SG11-SG13-SG15-SG16-SG17-SG18-SG20-SG21-SG23
SG15	- C	99999 - CCI-CAV-MEA
CAV	- C	10 - Characteristic value

Function:

To provide the value of a characteristic.

		EDIFACT	GS1	*	Description
C889	CHARACTERISTIC VALUE	M	M		
7111	Characteristic value description code	C an3	A		This data element is used to provide characteristic values. As no EDIFACT code list exists for this data element codes should be allocated depending on the requirements of the user.
1131	Code list identification code	C an17	O		
3055	Code list responsible agency code	C an3	D		9 = GS1 60 = Assigned by national trade agency 91 = Assigned by supplier or supplier's agent 92 = Assigned by buyer or buyer's agent
7110	Characteristic value description	C an35	O		
7110	Characteristic value description	C an35	О		

Segment Notes:

This segment is used to further specify product characteristics for the current line item.

Example:

CAV+:::WOOL'

When using in combination with the example in the previous CCI indicates that the fabric used in the product is wool. As no code value exist within the industry the free text description is used.

© Copyright GS1 - 58 - Edition 2014

5. Segments Layout

Segment number: 32

SG9	- C	999999 - LIN-PIA-DTM-MEA-HAN-DOC-FTX-PGI-SG10-SG11-SG13-SG15-SG16-SG17- SG18-SG20-SG21-SG23
SG15	- C	99999 - CCI-CAV-MEA
MEA	- C	10 - Measurements

Function:

To specify physical measurements, including dimension tolerances, weights and counts.

		EDIFACT	GS1	*	Description
6311	Measurement purpose code qualifier	M an3	M		PD = Physical dimensions (product ordered) SV = Specification value
C502	MEASUREMENT DETAILS	С	0		
6313	Measured attribute code	C an3	A		AAA = Unit net weight DI = Diameter DP = Depth HT = Height dimension LN = Length dimension TH = Thickness
6321	Measurement significance code	C an3	O		3 = Approximately 4 = Equal to
6155	Non-discrete measurement name code	C an17	O		
6154	Non-discrete measurement name	C an70	N		
C174	VALUE/RANGE	С	R		
6411	Measurement unit code	M an3	M		CMT = centimetre FOT = foot GRM = gram MMT = millimetre MTR = metre P1 = percent YRD = yard SML = Square metre per litre (GS1 Temporary Code) D21 = square metre per kilogram E32 = Litre per hour L2 = litre per minute KMH = kilometre per hour NEW = newton C60 = ohm centimetre PAL = pascal DMQ = cubic decimetre 28 = kilogram per square metre KPA = kilopascal
6314	Measurement value	C an18	О		
6162	Range minimum value	C n18	0		
6152	Range maximum value	C n18	0		
6432	Significant digits quantity	C n2	N		
7383	Surface or layer code	C an3	N		

EANCOM® 2002 S3 Part II

PRODAT Product data message

5. Segments Layout

Segment Notes:

This segment is used to specify any measurements related to the currently identified product characteristic class.

Example:

EANCOM® 2002 S3 Part II

PRODAT Product data message

5. Segments Layout

Segment number: 32

MEA+SV++P1:15'

© Copyright GS1 - 61 - Edition 2014

Segment number: 33

SG9	- C	999999 - LIN-PIA-DTM-MEA-HAN-DOC-FTX-PGI-SG10-SG11-SG13-SG15-SG16-SG17-SG18-SG20-SG21-SG23
SG16	- C	999 - ALI
ALI	- M	1 - Additional information

Function:

To indicate that special conditions due to the origin, customs preference, fiscal or commercial factors are applicable.

		EDIFACT	GS1	*	Description
3239	Country of origin name code	C an3	O		Use ISO 3166 two alpha country code.
9213	Duty regime type code	C an3	N		
4183	Special condition code	C an3	O		96 = Promotional advertising 98 = Promotional shelf display 99 = Safety data sheet required to accompany goods when moved
4183	Special condition code	C an3	O		
4183	Special condition code	C an3	O		
4183	Special condition code	C an3	0		
4183	Special condition code	C an3	0		

Segment Notes:

This segment is used to specify any special conditions applicable for the current line item.

Example:

ALI+++96'

© Copyright GS1 - 62 - Edition 2014

Segment number: 34

SG9	- C	999999 - LIN-PIA-DTM-MEA-HAN-DOC-FTX-PGI-SG10-SG11-SG13-SG15-SG16-SG17-SG18-SG20-SG21-SG23
SG17	- C	99 - RFF-DTM
RFF	- M	1 - Reference

Function:

To specify a reference.

		EDIFACT	GS1	*	Description
C506	REFERENCE	M	M		
1153	Reference code qualifier	M an3	M		CR = Customer reference number CT = Contract number ASV = Product data file number PIE = Product inquiry number (GS1 Temporary Code) PL = Price list number AVB = Product characteristics directory
1154	Reference identifier	C an70	R		
1156	Document line identifier	C an6	O		
4000	Reference version identifier	C an35	0		
1060	Revision identifier	C an6	N		

Segment Notes:

This segment is used to specify any references related to the current line item. References stated here override references specified at header level for the current line only when the same qualifier is used.

Example:

RFF+CT:CT1241'

© Copyright GS1 - 63 - Edition 2014

5. Segments Layout

Segment number: 35

SG9	- C	999999 - LIN-PIA-DTM-MEA-HAN-DOC-FTX-PGI-SG10-SG11-SG13-SG15-SG16-SG17- SG18-SG20-SG21-SG23
SG17	- C	99 - RFF-DTM
DTM	- C	5 - Date/time/period

Function:

To specify date, and/or time, or period.

		EDIFACT	GS1	*	Description
C507	DATE/TIME/PERIOD	M	M		
2005	Date or time or period function code qualifier	M an3	M	*	171 = Reference date/time 434 = Maturity date
2380	Date or time or period value	C an35	R		
2379	Date or time or period format code	C an3	R		102 = CCYYMMDD

Segment Notes:

This segment is used to specify dates related to the references provided in the previous RFF segment.

Example:

DTM+171:20021001:102'

© Copyright GS1 - 64 - Edition 2014

Segment number: 36

SG9	- C	999999 - LIN-PIA-DTM-MEA-HAN-DOC-FTX-PGI-SG10-SG11-SG13-SG15-SG16-SG17-
		SG18-SG20-SG21-SG23
SG18	- C	99 - NAD
NAD	- M	1 - Name and address

Function:

To specify the name/address and their related function, either by C082 only and/or unstructured by C058 or structured by C080 thru 3207.

		EDIFACT	GS1	*	Description
3035	Party function code qualifier	M an3	M		DS = Distributor MF = Manufacturer of goods SR = Supplier's agent/representative SU = Supplier
C082	PARTY IDENTIFICATION DETAILS	С	A		
3039	Party identifier	M an35	M		For identification of parties it is recommended to use GLN - Format n13.
1131	Code list identification code	C an17	0		
3055	Code list responsible agency code	C an3	R	*	9 = GS1
C058	NAME AND ADDRESS	С	О		This composite may only be used to fulfill the requirements of directive 2003/58/EC, article 4.
3124	Name and address description	M an35	M		
3124	Name and address description	C an35	0		
3124	Name and address description	C an35	0		
3124	Name and address description	C an35	0		
3124	Name and address description	C an35	0		
C080	PARTY NAME	С	D		
3036	Party name	M an35	M		Party Name in clear text.
3036	Party name	C an35	0		
3036	Party name	C an35	0		
3036	Party name	C an35	0		
3036	Party name	C an35	0		
3045	Party name format code	C an3	О		
C059	STREET	С	D		
3042	Street and number or post office box identifier	M an35	M		Building Name/Number and Street name
3042	Street and number or post office box identifier	C an35	О		Name and/or P.O. Box
3042	Street and number or post office box identifier	C an35	О		
3042	Street and number or post office box identifier	C an35	О		
3164	City name	C an35	D		City/Town, clear text.
C819	COUNTRY SUB-ENTITY DETAILS	С	D		
3229	Country sub-entity name code	C an9	О		

Segment number: 36

		EDIFACT	GS1	*	Description
1131	Code list identification code	C an17	О		
3055	Code list responsible agency code	C an3	O		
3228	Country sub-entity name	C an70	O		County/State, clear text.
3251	Postal identification code	C an17	D		Postal Code
3207	Country name code	C an3	D		ISO 3166 two alpha code

Segment Notes:

This segment is used to identify additional parties related to the current line item only, e.g. manufacturer, distributor.

Example:

NAD+MF+5411111123451::9'

Dependency Notes:

The following composites and data elements are only used when a coded name and address can not be used.

The affected composites and data elements are as follows:

C080 - C059 - 3164 - C819 - 3251 - 3207

Segment number: 37

SG9 - C 999999 - LIN-PIA-DTM-MEA-HAN-DOC-FTX-PGI-SG10-SG11-SG13-SG15-SG16-SG17-SG18-SG20-SG21-SG23 **SG20** - C 10 - DGS-QTY-FTX DGS - M 1 - Dangerous goods

Function:

To iden	tify dangerous goods.				
		EDIFACT	GS1	*	Description
8273	Dangerous goods regulations code	C an3	O		ADR = European agreement regarding the total carriage of dangerous goods CFR = 49 code of federal regulations RID = Rail/road dangerous goods book (RID)
C205	HAZARD CODE	С	О		
8351	Hazard identification code	M an7	M		Classification according ADR/RID rules
8078	Additional hazard classification identifier	C an7	О		Additional according ADR/RID rules
8092	Hazard code version identifier	C an10	0		
C234	UNDG INFORMATION	С	0		
7124	United Nations Dangerous Goods (UNDG) identifier	C n4	O		
7088	Dangerous goods flashpoint value	C an8	O		Declaration of the flashpoint.
C223	DANGEROUS GOODS SHIPMENT FLASHPOINT	С	O		
7106	Shipment flashpoint value	C n3	O		
6411	Measurement unit code	C an3	0		CEL = degree celsius
8339	Packaging danger level code	C an3	0		1 = Great danger2 = Medium danger3 = Minor danger
8364	Emergency procedure for ships identifier	C an6	О		Only for emergency procedure on ships.
8410	Hazard medical first aid guide identifier	C an4	О		
8126	Transport emergency card identifier	C an10	О		TREM card number according ADR.
C235	HAZARD IDENTIFICATION PLACARD DETAILS	С	O		
8158	Orange hazard placard upper part identifier	C an4	О		Danger signs upper part.
8186	Orange hazard placard lower part identifier	C an4	O		Danger signs lower part.
C236	DANGEROUS GOODS LABEL	С	О		According ADR, FID, IMDG-code, IATA-DGR.
8246	Dangerous goods marking identifier	C an4	O		Number of dangerous goods document primary hazard.
8246	Dangerous goods marking identifier	C an4	О		Number of dangerous goods document secondary hazard.
8246	Dangerous goods marking identifier	C an4	О		

EANCOM® 2002 S3 Part II

PRODAT Product data message

5. Segments Layout

Segment number: 37

		EDIFACT	GS1	*	Description
8255	Packing instruction type code	C an3	O		
8325	Hazardous means of transport category code	C an3	O		Only used by air carrier.
8211	Hazardous cargo transport authorisation code	C an3	O		

Segment Notes:

This segment is used to indicate whether the current line item is dangerous or hazardous. The identification of any relevant regulations concerning dangerous goods is possible in this segment.

Example:

DGS+ADR+3B+1178+21:CEL'

The dangerous goods are classified according to the ADR class 3B (extremely flammable liquid) with the UN number 1178 and a flashpoint of 21 degrees celsius.

© Copyright GS1 - 68 - Edition 2014

5. Segments Layout

Segment number: 38

SG9	- C	999999 - LIN-PIA-DTM-MEA-HAN-DOC-FTX-PGI-SG10-SG11-SG13-SG15-SG16-SG17-SG18-SG20-SG21-SG23
SG20	- C	10 - DGS-QTY-FTX
QTY	- C	1 - Quantity

Function:

To specify a pertinent quantity.

		EDIFACT	GS1	*	Description
C186	QUANTITY DETAILS	M	M		
6063	Quantity type code qualifier	M an3	M		23 = Active ingredient
6060	Quantity	M an35	M		
6411	Measurement unit code	C an3	D		KGM = kilogram This data element is only used if the product being identified is of variable quantity.

Segment Notes:

This segment is used to specify the quantities relevant to the dangerous goods information.

Example:

QTY+23:20:KGM'

5. Segments Layout

Segment number: 39

SG9	- C	999999 - LIN-PIA-DTM-MEA-HAN-DOC-FTX-PGI-SG10-SG11-SG13-SG15-SG16-SG17- SG18-SG20-SG21-SG23
SG20	- C	10 - DGS-QTY-FTX
FTX	- C	5 - Free text

Function:

To provide free form or coded text information.

		EDIFACT	GS1	*	Description
4451	Text subject code qualifier	M an3	M		AAC = Dangerous goods additional information AAD = Dangerous goods, technical name HAN = Handling instructions HAZ = Hazard information
					PAC = Packing/marking information ZZZ = Mutually defined
4453	Free text function code	C an3	O	*	1 = Text for subsequent use
C107	TEXT REFERENCE	С	D		This composite is only used when trading partners have agreed to use mutually defined code values.
4441	Free text value code	M an17	M		
1131	Code list identification code	C an17	О		
3055	Code list responsible agency code	C an3	D		89 = Assigned by distributor 90 = Assigned by manufacturer 91 = Assigned by supplier or supplier's agent 92 = Assigned by buyer or buyer's agent
C108	TEXT LITERAL	С	D		This composite is only used if coded text can not be used.
4440	Free text value	Man512	M		
4440	Free text value	C an512	0		
4440	Free text value	C an512	O		
4440	Free text value	C an512	0		
4440	Free text value	C an512	0		
3453	Language name code	C an3	D		ISO 639 two alpha code This data element is only used when non coded free text has been provided in data element C108.
4447	Free text format code	C an3	N		

Segment Notes:

This segment is used to specify any additional free text information required for the dangerous goods. Use of this segment in free form is not recommended since it may inhibit automatic processing of the Product Data message. Coded references to standard texts is an available functionality which enables automatic processing and reduces transmission overheads. Standard texts should be mutually defined between trading partners and can be used to cover legal or other requirements.

Example:

FTX+AAC+1+992::92'

(Code value 992 = Handle with extreme caution, unstable liquids.)

© Copyright GS1 - 70 - Edition 2014

5. Segments Layout

Segment number: 40

SG9	- C	999999 - LIN-PIA-DTM-MEA-HAN-DOC-FTX-PGI-SG10-SG11-SG13-SG15-SG16-SG17-SG18-SG20-SG21-SG23
SG21	- C	5 - PAC-MEA-HAN-PCI
PAC	- M	1 - Package

Function:

To describe the number and type of packages/physical units.

		EDIFACT	GS1	*	Description
7224	Package quantity	C n8	О		
C531	PACKAGING DETAILS	С	A		
7075	Packaging level code	C an3	o		
7233	Packaging related description code	C an3	0		50 = Package barcoded EAN-13 or EAN-8 51 = Package barcoded ITF-14 52 = Package barcoded UCC or EAN-128
7073	Packaging terms and conditions code	C an3	O		
C202	PACKAGE TYPE	С	О		
7065	Package type description code	C an17	A		09 = Returnable pallet (GS1 Temporary Code) 201 = Pallet ISO 1 - 1/1 EURO Pallet (GS1 Temporary Code) PK = Package SL = Slipsheet X11 = Banded package (GS1 Temporary Code)
1131	Code list identification code	C an17	0		
3055	Code list responsible agency code	C an3	D		
7064	Type of packages	C an35	O		
C402	PACKAGE TYPE IDENTIFICATION	С	N		
7077	Description format code	M an3			
7064	Type of packages	M an35			
7143	Item type identification code	C an3			
7064	Type of packages	C an35			
7143	Item type identification code	C an3			
C532	RETURNABLE PACKAGE DETAILS	С	N		
8395	Returnable package freight payment responsibility code	C an3			
8393	Returnable package load contents code	C an3			
-		•	•		

Segment Notes:

This segment is used to describe the packaging for the currently identified line item.

Example:

PAC+++PK'

© Copyright GS1 - 71 - Edition 2014

Segment number: 41

SG9	- C	999999 - LIN-PIA-DTM-MEA-HAN-DOC-FTX-PGI-SG10-SG11-SG13-SG15-SG16-SG17-SG18-SG20-SG21-SG23
SG21	- C	5 - PAC-MEA-HAN-PCI
MEA	- C	10 - Measurements

Function:

To specify physical measurements, including dimension tolerances, weights and counts.

		EDIFACT	GS1	*	Description
6311	Measurement purpose code qualifier	M an3	M		PD = Physical dimensions (product ordered)
C502	MEASUREMENT DETAILS	С	A		
6313	Measured attribute code	C an3	A		AAC = Total net weight AAD = Total gross weight HT = Height dimension LN = Length dimension TH = Thickness
6321	Measurement significance code	C an3	0		3 = Approximately 4 = Equal to
6155	Non-discrete measurement name code	C an17	N		
6154	Non-discrete measurement name	C an70	N		
C174	VALUE/RANGE	С	R		
6411	Measurement unit code	M an3	M		CMT = centimetre KGM = kilogram LTR = litre SML = Square metre per litre (GS1 Temporary Code) D21 = square metre per kilogram E32 = Litre per hour L2 = litre per minute KMH = kilometre per hour NEW = newton C60 = ohm centimetre PAL = pascal DMQ = cubic decimetre 28 = kilogram per square metre KPA = kilopascal MTR = metre
6314	Measurement value	C an18	0		
6162	Range minimum value	C n18	0		
6152	Range maximum value	C n18	0		
6432	Significant digits quantity	C n2	N		
7383	Surface or layer code	C an3	N		

Segment Notes:

This segment is used to provide measurements relevant to the packaging unit identified in the PAC segment.

Example:

MEA+PD+HT+MTR:0.08'

MEA+PD+WD+MTR:0.08'

MEA+PD+LN+MTR:0.08'

© Copyright GS1 - 72 - Edition 2014

5. Segments Layout

Segment number: 42

SG9	- C	999999 - LIN-PIA-DTM-MEA-HAN-DOC-FTX-PGI-SG10-SG11-SG13-SG15-SG16-SG17- SG18-SG20-SG21-SG23
SG21	- C	5 - PAC-MEA-HAN-PCI
HAN	- C	5 - Handling instructions

Function:

To specify handling and where necessary, notify hazards.

		EDIFACT	GS1	*	Description
C524	HANDLING INSTRUCTIONS	С	0		
4079	Handling instruction description code	C an3	0		BIG = Outsized (GS1 Temporary Code) CRU = Crushable (GS1 Temporary Code) EAT = Foodstuffs (GS1 Temporary Code) HWC = Handle with care (GS1 Temporary Code) STR = Stacking restricted (GS1 Temporary Code) UST = Unstackable (GS1 Temporary Code)
1131	Code list identification code	C an17	N		
3055	Code list responsible agency code	C an3	D	*	9 = GS1 This data element is only used when GS1 codes, i.e. CRU, UST, HWC, etc, are used in data element 4079.
4078	Handling instruction description	C an70	O		
C218	HAZARDOUS MATERIAL	С	О		
7419	Hazardous material category name code	C an7	D		The preferred way to provide 'ADR international classification' or 'Hazardous material standard text' is to use DE 1131.
1131	Code list identification code	C an17	O		
3055	Code list responsible agency code	C an3	D		
7418	Hazardous material category name	C an35	О		To be used when no code value is available for DE7419.

Segment Notes:

This segment is used to provide handling instructions relevant to the packaging unit described in the PAC segment.

Example:

HAN+CRU::9'

© Copyright GS1 - 73 - Edition 2014

5. Segments Layout

Segment number: 43

SG9	- C	999999 - LIN-PIA-DTM-MEA-HAN-DOC-FTX-PGI-SG10-SG11-SG13-SG15-SG16-SG17-SG18-SG20-SG21-SG23
SG21	- C	5 - PAC-MEA-HAN-PCI
PCI	- C	5 - Package identification

Function:

To specify markings and labels on individual packages or physical units.

		EDIFACT	GS1	*	Description
4233	Marking instructions code	C an3	O		33E = Marked with serial shipping container code (GS1 Temporary Code)
C210	MARKS & LABELS	C	O		
7102	Shipping marks description	M an35	M		
7102	Shipping marks description	C an35	O		
7102	Shipping marks description	C an35	O		
7102	Shipping marks description	C an35	o		
7102	Shipping marks description	C an35	o		
7102	Shipping marks description	C an35	o		
7102	Shipping marks description	C an35	o		
7102	Shipping marks description	C an35	O		
7102	Shipping marks description	C an35	O		
7102	Shipping marks description	C an35	O		
8275	Container or package contents indicator code	C an3	N		
C827	TYPE OF MARKING	С	N		
7511	Marking type code	M an3			
1131	Code list identification code	C an17			
3055	Code list responsible agency code	C an3			

Segment Notes:

This segment is used to specify what marks and labels will appear on the packaging identified in the PAC segment.

Example:

PCI+33E'

© Copyright GS1 - 74 - Edition 2014

Segment number: 44

SG9	- C	999999 - LIN-PIA-DTM-MEA-HAN-DOC-FTX-PGI-SG10-SG11-SG13-SG15-SG16-SG17-SG18-SG20-SG21-SG23
SG23	- C	999999 - HYN-PIA-QTY-SG25
HYN	- M	1 - Hierarchy information

Function:

A segment to identify hierarchical connections from a given item to a higher or lower levelled item or to identify dependencies among the content of hierarchically related groups of data.

		EDIFACT	GS1	*	Description
7173	Hierarchy object code qualifier	M an3	M		2 = Product 33 = Associated accessory
7171	Hierarchical structure relationship code	C an3	R		1 = Parent 2 = Child This data element is used to indicate whether the item number (DE 7140) specified in this segment is a parent or child product of the current line item.
1229	Action request/notification description code	C an3	A		
C212	ITEM NUMBER IDENTIFICATION	С	R		
7140	Item identifier	C an35	R		
7143	Item type identification code	C an3	R		AC = HIBC (Health Industry Bar Code) IB = ISBN (International Standard Book Number) IN = Buyer's item number PV = Promotional variant number SA = Supplier's article number SRV = GS1 Global Trade Item Number
1131	Code list identification code	C an17	0		
3055	Code list responsible agency code	C an3	D		9 = GS1 91 = Assigned by supplier or supplier's agent 92 = Assigned by buyer or buyer's agent
7166	Hierarchical structure parent identifier	C an35	N		

Segment Notes:

This segment is used to provide hierarchical product information related to the current line item.

Example:

HYN+2+2++5410013111009:SRV'

This example indicates that the GTIN 5410013111009 is a child in the product hierarchy to the GTIN 5412345123453 identified in the LIN segment.

© Copyright GS1 - 75 - Edition 2014

Segment number: 45

 SG9
 - C
 999999 - LIN-PIA-DTM-MEA-HAN-DOC-FTX-PGI-SG10-SG11-SG13-SG15-SG16-SG17-SG18-SG20-SG21-SG23

 SG23
 - C
 999999 - HYN-PIA-QTY-SG25

 PIA
 - C
 10 - Additional product id

Function:

To specify additional or substitutional item identification codes.

		EDIFACT	GS1	*	Description
4347	Product identifier code qualifier	M an3	M		1 = Additional identification
C212	ITEM NUMBER IDENTIFICATION	M	M		
7140	Item identifier	C an35	R		
7143	Item type identification code	C an3	R		PV = Promotional variant number
1131	Code list identification code	C an17	0		
3055	Code list responsible agency code	C an3	D		
C212	ITEM NUMBER IDENTIFICATION	С	О		
7140	Item identifier	C an35	R		
7143	Item type identification code	C an3	R		
1131	Code list identification code	C an17	0		
3055	Code list responsible agency code	C an3	D		
C212	ITEM NUMBER IDENTIFICATION	С	O		
7140	Item identifier	C an35	R		
7143	Item type identification code	C an3	R		
1131	Code list identification code	C an17	0		
3055	Code list responsible agency code	C an3	D		
C212	ITEM NUMBER IDENTIFICATION	С	O		
7140	Item identifier	C an35	R		
7143	Item type identification code	C an3	R		
1131	Code list identification code	C an17	0		
3055	Code list responsible agency code	C an3	D		
C212	ITEM NUMBER IDENTIFICATION	С	O		
7140	Item identifier	C an35	R		
7143	Item type identification code	C an3	R		
1131	Code list identification code	C an17	O		
3055	Code list responsible agency code	C an3	D		
Segmen	t Notes:	l	•		

EANCOM® 2002 S3 Part II

PRODAT Product data message

5. Segments Layout

Segment number: 45

This segment is used to provide a promotional variant number which is part of the identification of a product.

Example:

PIA+1+4711XX:PV::91'

© Copyright GS1 - 77 - Edition 2014

5. Segments Layout

Segment number: 46

SG9	- C	999999 - LIN-PIA-DTM-MEA-HAN-DOC-FTX-PGI-SG10-SG11-SG13-SG15-SG16-SG17- SG18-SG20-SG21-SG23
SG23	- C	999999 - HYN-PIA-QTY-SG25
QTY	- C	5 - Quantity

Function:

To specify a pertinent quantity.

		EDIFACT	GS1	*	Description
C186	QUANTITY DETAILS	M	M		
6063	Quantity type code qualifier	M an3	M		17E = Number of units in lower packaging or configuration level (GS1 Temporary Code)
6060	Quantity	M an35	M		
6411	Measurement unit code	C an3	D		KGM = kilogram This data element is only used if the product being identified is of variable quantity.

Segment Notes:

This segment is used to specify quantity information related to the current hierarchical product.

Example:

QTY+17E:48'

© Copyright GS1 - 78 - Edition 2014

Segment number: 47

SG9	- C	999999 - LIN-PIA-DTM-MEA-HAN-DOC-FTX-PGI-SG10-SG11-SG13-SG15-SG16-SG17-SG18-SG20-SG21-SG23
SG23	- C	999999 - HYN-PIA-QTY-SG25
SG25	- C	99 - CCI-CAV-MEA
CCI	- M	1 - Characteristic/class id

Function:

To identify and describe a specific characteristic and its relevance for subsequent business processes.

	1				1
		EDIFACT	GS1	*	Description
7059	Class type code	C an3	О		11 = Product
C502	MEASUREMENT DETAILS	С	N		
6313	Measured attribute code	C an3	0		
6321	Measurement significance code	C an3			
6155	Non-discrete measurement name code	C an17			
6154	Non-discrete measurement name	C an70			
C240	PRODUCT CHARACTERISTIC	С	О		
7037	Characteristic description code	M an17	M		This data element is used to identify the characteristics of the currently identified hierarchy in user coded form. As no EDIFACT code list exists for this data element codes should be from the EANCOM code list or be allocated depending on the requirements of the user. Should it not be possible to provide a user code in this data element and a free form characteristic description is used in data element 7036, then it is recommended that the code value 'ZZZ' be put in data element 7037 (which is mandatory).
1131	Code list identification code	C an17	О		
3055	Code list responsible agency code	C an3	D		9 = GS1 60 = Assigned by national trade agency 91 = Assigned by supplier or supplier's agent 92 = Assigned by buyer or buyer's agent
7036	Characteristic description	C an35	0		This data element is used to provide free form text characteristics for use where no coded values exist in data element 7037.
7036	Characteristic description	C an35	0		
4051	Characteristic relevance code	C an3	N		
		•	•	•	•

Segment Notes:

This segment is used to specify characteristics related to the currently identified hierarchy.

Example:

CCI+11++386::91'

This example indicates that the characteristic being identified is identified by the supplier assigned code value 386 (e.g. a computer system control board).

© Copyright GS1 - 79 - Edition 2014

5. Segments Layout

Segment number: 48

SG9	- C	999999 - LIN-PIA-DTM-MEA-HAN-DOC-FTX-PGI-SG10-SG11-SG13-SG15-SG16-SG17- SG18-SG20-SG21-SG23
SG23	- C	999999 - HYN-PIA-QTY-SG25
SG25	- C	99 - CCI-CAV-MEA
CAV	- C	10 - Characteristic value

Function:

To provide the value of a characteristic.

		EDIFACT	GS1	*	Description
C889	CHARACTERISTIC VALUE	M	M		
7111	Characteristic value description code	C an3	A		This data element is used to provide characteristic values. As no EDIFACT code list exists for this data element codes should be allocated depending on the requirements of the user.
1131	Code list identification code	C an17	0		
3055	Code list responsible agency code	C an3	D		9 = GS1 60 = Assigned by national trade agency 91 = Assigned by supplier or supplier's agent 92 = Assigned by buyer or buyer's agent
7110	Characteristic value description	C an35	0		
7110	Characteristic value description	C an35	O		

Segment Notes:

This segment is used to further specify characteristic for the current hierarchy.

Example:

CAV+22::91'

When used in combination with the CCI segment example, the supplier code 22 indicates the fact that there is a 386 chip in the system control board.

Segment number: 49

SG9	- C	999999 - LIN-PIA-DTM-MEA-HAN-DOC-FTX-PGI-SG10-SG11-SG13-SG15-SG16-SG17- SG18-SG20-SG21-SG23
SG23	- C	999999 - HYN-PIA-QTY-SG25
SG25	- C	99 - CCI-CAV-MEA
MEA	- C	10 - Measurements

Function:

To specify physical measurements, including dimension tolerances, weights and counts.

		EDIFACT	GS1 :	* Description
6311	Measurement purpose code qualifier	M an3	М	PD = Physical dimensions (product ordered) SV = Specification value
C502	MEASUREMENT DETAILS	С	A	
6313	Measured attribute code	C an3	A	AAA = Unit net weight DI = Diameter DP = Depth HT = Height dimension LN = Length dimension TH = Thickness
6321	Measurement significance code	C an3	0	3 = Approximately 4 = Equal to
6155	Non-discrete measurement name code	C an17	0	
6154	Non-discrete measurement name	C an70	N	
C174	VALUE/RANGE	С	R	
6411	Measurement unit code	M an3	M	CMT = centimetre FOT = foot GRM = gram MMT = millimetre MTR = metre P1 = percent YRD = yard SML = Square metre per litre (GS1 Temporary Code) D21 = square metre per kilogram E32 = Litre per hour L2 = litre per minute KMH = kilometre per hour NEW = newton C60 = ohm centimetre PAL = pascal DMQ = cubic decimetre 28 = kilogram per square metre KPA = kilopascal
6314	Measurement value	C an18	0	
6162	Range minimum value	C n18	O	
6152	Range maximum value	C n18	0	
6432	Significant digits quantity	C n2	N	
7383	Surface or layer code	C an3	N	

Segment Notes:

This segment is used to specify any measurements related to the currently identified hierarchy characteristic

EANCOM® 2002 S3 Part II

PRODAT Product data message

5. Segments Layout

Segment number: 49

class.

Example:

MEA+PD+LN:4+MTR:8'

© Copyright GS1 - 82 - Edition 2014

5. Segments Layout

Segment number: 50

UNT	- M	1 - Message trailer	
Function:			

To end and check the completeness of a message.

		EDIFACT	GS1	*	Description
0074	Number of segments in the message	M n6	M		The total number of segments in the message is specified here.
0062	Message reference number	M an14	M		The message reference numbered detailed here should equal the one specified in the UNH segment.

Segment Notes:

This segment is a mandatory UN/EDIFACT segment. It must always be the last segment in the message.

Example:

UNT+60+ME000001'

© Copyright GS1 - 83 - Edition 2014

6. Examples

Example 1

The following is an example of a product data message sent from a supplier identified by GLN 5412345123453 to a buyer identified by GLN 5411111123451. The message is dated the 30th of June 2002 and has the message reference PD3212. The price/sales catalogue message 12332 of the 30th of June 2002 is quoted as an additional reference for the complete message.

The supplier is providing details of a book case which is identified by GTIN 4000862141404. The lead time for production and delivery of the book case is specified as being three weeks. A certificate of origin is available for the product should it be required. The manufacturer of the book case is identified using GLN 5422331123459.

The book case has the physical dimensions of two metres high by one metre wide and it should be handled with care. The book case is described as a classic style finished in varnish. The main characteristics of the product is defined using a code assigned by the supplier, the code 6 (in the CCI segment) indicate the characteristic as being the wood type. The attributes of the characteristic are also identified using supplier assigned codes (in the CAV segment), the code 40 to indicate pine, and the code 25 to indicate varnish.

The shelf type, and quantity, which are to go into the book case are also identified as a product hierarchy of the main book case. Four shelves with GTIN 4012345000009 are required for the book case. The measurements for the shelf are provided for confirmation purposes along with the characteristics. The only difference in the characteristics is that the wood type to be used for the shelves is deal indicated by the code 41 in the CAV segment, not pine as used in the main book case.

UNH+1+PRODAT:D:01B:UN:EAN004' Message header

BGM+289+PD3212+2' Product data number PD3212

DTM+137:20020630:102' Message date 30th June 2002

RFF+PL:12332' Related to price list number 12332

DTM+171:20020630:102' Price list date 30th of June 2002

NAD+SU+5412345123453::9' Supplier is identified by GLN 5412345123453

NAD+BY+5411111123451::9' Buyer is identified by GLN 5411111123451

LIN+1++4000862141404:SRV' Product is identified by GTIN 4000862141404

DTM+169:3:803' Product lead time is 3 weeks

MEA+PD+HT+MTR:2' Product height is 2 metres

MEA+PD+LN+MTR:1' Product length is 1 metre

MEA+PD+WD+MTR:0.5' Product width is .50 metres

HAN+HWC::9' The product should be handled with care

DOC+861' A certificate of origin exists for the product

IMD+F+DSC::9+:::BOOK CASE'

The consumer unit's description : a book case

IMD+F+STE::9+:::CLASSIC' The product style description is classic

IMD+F+4+:::VARNISH'

The product finish is varnish

IMD+C++CU::9' The product is a consumer unit

QTY+1:1' Description applies to one unit of the product

CCI+11++6::91' The product characteristic type being described is wood type

6. Examples

CAV+40::91' The characteristic value is pine

CAV+25::91' The characteristic value is varnish

NAD+MF+5422331123459::9' The manufacturer is identified by GLN 5422331123459

HYN+2+2++4012345000009:SRV' The product 4012345000009 is a child of the product

identified by GTIN 4000862141404 in the LIN segment

QTY+45E:4' Number of units of child contained in parent is 4

CCI+11++ZZZ:::SHELF' Characteristic of the child product is shelf

CAV+:::VARNISH' The characteristic value is varnish

MEA+PD+LN+MTR:1' Shelf length 1 metre

MEA+PD+WD+MTR:0.5' Shelf width .50 metres

MEA+PD+TH+MTR:0.08' Shelf thickness .08 metres

CCI+11++6::91' The product characteristic type being described is wood type

CAV+41::91' The characteristic value is deal

CAV+25::91' The characteristic value is varnish

UNT+34+1' Total number of segments in the message equals 34

Example 2

The following is an example of a product data message sent from a supplier identified by GLN 5071615111110 to a buyer identified by GLN 5098765111111. The message is dated the 30th of June 2001 and has the message reference 7412.

The message lists the ingredients for a 250 gram Dundee cake which is identified by GTIN 5412345111115 and the suppliers article number 6124.

The characteristics of the product are defined as being of a shape which is round the packaging, measurements and handling instructions for the cake are also provided.

Line number 15 of the price/sales catalogue message 128 is quoted as a reference to the price for the line item.

The ingredients of the cake and the quantity of each are identified as being child products of the primary product previously identified by means of GTIN 5412345111115 and are listed as being raisins, flour, and sugar GTINs are included for all the ingredients.

UNH+1+PRODAT:D:01B:UN:EAN004' Message header

BGM+289+7412+2' Product data number 7412

DTM+137:20010630:102' Message date 30th June 2001

NAD+SU+50716151111110::9' Supplier is identified by GLN 5071615111110

NAD+BY+5098765111111::9' Buyer is identified by GLN 5098765111111

LIN+1++5412345111115:SRV' Product is identified by GTIN 5412345111115 (parent)

PIA+1+6124:SA' Suppliers article number 6142 is provided as an additional

identification

6. Examples

MEA+PD+AAA+GRM:250'

HAN+EAT::9' Product is foodstuffs

IMD+F++::9:DUNDEE CAKE' Product description

IMD+C++CU::9' The product is a consumer unit

QTY+1:1' Description relates to one product

QTY+17E:215:GRM" Total of 215 grams in all child products related to this parent

CCI+11++ZZZ:::SHAPE' Product characteristic is shape

CAV+40:::ROUND' Characteristic value is round

RFF+PL:128:15' Relationship with price list number 128, line 15

PAC+1++BX' Product is packaged in a box

MEA+PD+LN+MTR:0.1' Box length is 0.10 metres

MEA+PD+WD+MTR:0.1' Box width is 0.10 metres

MEA+PD+HT+MTR:0.05' Box height is 0.05 metres

HYN+2+2++4000862141404:SRV' The current product is a child of the product identified by

GTIN 5412345111115

QTY+45E:25:GRM' Number of child units contained in parent equals 25 grams

CCI+11++ZZZ:::RAISIN' Product characteristic is raisin

HYN+2+2++5412345000105:SRV' The current product is a child of the product identified by

GTIN 5412345111115

QTY+45E:150:GRM' Number of child units contained in parent equals 150 grams

CCI+11++ZZZ:::FLOUR' Product characteristic is flour

HYN+2+2++5410738000169:SRV' The current product is a child of the product identified by

GTIN 5412345111115

QTY+45E:40:GRM' Number of child units contained in parent equals 40 grams

CCI+11++ZZZ:::SUGAR' Product characteristic is sugar

UNT+30+1' Total number of segments in the message equals 30

Example 3

The following is an example of a product data message sent from a supplier identified by GLN 5422331123459 to a buyer identified by GLN 5432154111113. The message is dated the 30th of June 2002 and has the message reference 201.

The message contains details regarding a mans suit identified by GTIN 5410738000169, made up of a jacket and trousers. The lead time on an order is indicated as being two weeks. The handling instructions for the suit indicate that it is a hanging garment A minimum order quantity of 10 is indicated.

The suit is described as being a dark grey double breasted Gouchon. It is available in sizes small, medium and large and certificates of quality are available. The product characteristic is identified as being the material as defined by the suppliers code MAT in the CCI segment. The material is further characterised by an indication that it is made

6. Examples

up of 30% wool and 20% polyester. The characteristics wool and polyester are identified using the suppliers codes WO and PL respectively in the CAV segment. The percentages of each characteristic are provided in the MEA segment.

The parts of the suit are identified as child products of the main line. The jacket is identified by GTIN 5410738000176 while the trousers are identified with GTIN 5410738000183. For each suit there is one jacket and one pair of trousers.

UNH+1+PRODAT:D:01B:UN:EAN004' Message header

BGM+289+201+2' Product data number 201

DTM+137:20020630:102' Message date 30th of June 2002

NAD+SU+5422331123459::9' Supplier identified by GLN 5422331123459

NAD+BY+5432154111113::9' Buyer is identified by GLN 5432154111113

LIN+1++5410738000169:SRV' Product is identified by GTIN 5410738000169

DTM+169:2:803' Lead time for the product is 2 weeks

HAN+HGA::9' The product is an hanging garment

DOC+3'

There is a certificate of quality available for this product

IMD+F+DSC::9+:::GOUCHON SUIT' Description of the consumer unit

IMD+C++CU::9' The product is a consumer unit

IMD+F+STE::9+::9:DOUBLE BREASTED' Description of the style

IMD+F+35+:::DARK GREY' Description of the colour

IMD+F+98+:::SMALL' Description of the available sizes

IMD+F+98+:::MEDIUM' Description of the available sizes

IMD+F+98+:::LARGE' Description of the available sizes

QTY+53:10' Minimum order quantity 10

QTY+17E:2' Total of child product quantities contained in parent

CCI+11++MAT::91' Product characteristic material

CAV+WO::91' The characteristic value of wool

MEA+SV++P1:80' Specification value 80%

CCI+11++MAT::91' Product characteristic material

CAV+PL::91' The characteristic value of polyester

MEA+SV++P1:20' Specification value 20%

HYN+2+2++5410738000176:SRV'

The current product is a child of the product identified by

GTIN 5410738000169

QTY+45E:1' One child product contained in parent product

CCI+11++ZZZ:::GOUCHON JACKET' Product characteristic Gouchon Jacket

HYN+2+2++5410738000183:SRV'
The current product is a child of the product identified by

GTIN 5410738000169

EANCOM® 2002 S3 Part II The Messages

PRODAT Product data message

6. Examples

QTY+45E:1' One child product contained in parent product

CCI+11++ZZZ:::GOUCHON TROUSERS' Product characteristic Gouchon trousers

UNT+31+1' Total number of segments in the message equals 31

Note:

The EDI interchange will include the UNB..UNZ segments and, if applicable, the UNG..UNE segments. (See part 1 section 5.7).

© Copyright GS1 - 88 - Edition 2016