# EANCOM<sup>®</sup> 2002 S3

# INVRPT

## Inventory report message

## Edition 2016

1. Introduction	2
2. Message Structure Chart	
3. Branching Diagram	
4. Segments Description	
5. Segments Layout	
6. Example(s)	

Status	
MESSAGE TYPE	: INVRPT
REFERENCE DIRECTORY	: D.01B
EANCOM <sup>®</sup> SUBSET VERSION	: 007

#### Definition

A message specifying information related to held inventories and planned or targeted inventories. The Inventory Report message is intended to be used in either direction between trading partners.

#### Principles

The exchanged information will relate to inventories of raw materials, manufactured articles, returnable containers which are EAN.UCC coded and which can be exchanged or returned, or other inventoriable goods.

The information can be exchanged between a manufacturer and a distributor (wholesaler), manufacturer and consignment holder, retailer to wholesaler, headquarters or service provider, etc.

The message includes functionality to differentiate classes of inventory, and to permit financial valuation of inventories.

The specified quantities relating to held product can indicate opening stock, actual stock, quality control held stocks, damaged stock, and goods movement (receipts or withdrawals) of held inventory, for a given time frame.

The specified quantities may also relate to planned or targeted inventories and can indicate model or target stock, minimum stock, maximum stock and reordering point stock levels.

The specified quantities can relate directly to a product or package, and may be sub-detailed within different groups or classes, e.g. batch, location, age, etc.

For every specified quantity it is possible to indicate status information (events which have happened and the reasons for the events), and the relative package identifications of the physical units involved.

#### Structure of the Inventory Report Message

The EANCOM<sup>®</sup> Inventory Report message may have two basic structures, a simple and an extended, depending if the stock report covers one stock-holding location or multiple locations.

Specific stock attributes such as batch numbers, production or sell by dates and shipping container information may be provided in both structures.

The tables below summarise the possible functionalities within the simple and extended Inventory Report messages, with the principal segments used in each case.

#### (see <u>Table 1</u> and <u>Table 2</u>)

The functionalities described in the simple and extended Inventory Report tables are not necessarily mutually exclusive. Segments marked as "Not used" are not needed to cover the functionality described but may be needed when combining two or more of the functionalities outlined.

For example, it is possible to have a simple Inventory Report providing the total stock of a product within a location, and dividing the total stock quantity into sub-quantities by production date. Additionally, the serialised pallets carrying the stock may be identified together with a pallet minimum durability date.

#### Identification of Individual Shipping Containers

#### The EAN.UCC Serial Shipping Container Code

The Serial Shipping Container Code (abbreviated SSCC) is an EAN.UCC standard designed to identify uniquely individual transport packages. It enables merchandise that is packed differently from one transport package to

another, for example where products are picked and packed to meet individual orders, to be identified. The standard can support operations such as despatch, distribution and receiving of non-standardised packages.

The general code structure is:

- P MMMMMMM SSSSSSSS C
- 1 <-----> <-----9-----> 1

where

- P = Packaging indicator
- M..M = EAN.UCC prefix/company number
- S..S = Serial number assigned by the company
- C = Data check digit

The Serial Shipping Container Code may be bar coded, enabling automatic data capture, using the Application Identifier 00 and the UCC/EAN-128 bar code symbology. For further information please refer to the UCC/EAN Application Identifier Standard.

### Table 1

SIMPLE INVENTOR	SIMPLE INVENTORY REPORT: Stock report covering one location for one or more products.									
FUNCTIONALITIES:		PRINCIPAL SEGMENTS USED								
	HEADER	SECTION		DETAIL	SECTION					
	NAD	CUX-DTM	LIN	QTY and PRI	GIN-LOC-DTM-RFF	CPS-PAC-GIN-DTM				
1. Total stock per product within location.	Identifies sender and receiver of message. Identifies stock reporting location if different from message sender. Locations identified by GLN.	Not used.	Identifies GTIN. One LIN repetition per product.	Both segments used to indicate the stock quantities and the cost or retail price for the product.	Not used.	Not used.				
2. Total stock quantity divided in sub-quantities according to specific attributes, e.g. stock sub- quantity from a specific batch/serial numbers or date.	Identifies sender and receiver of message. Identifies stock reporting location if different from message sender. Locations identified by GLN.	Not used.	Identifies GTIN.	Identifies stock totals for the full attribute, e.g. batch, stock sub-quantity for a specific attribute, and the cost or retail price for the product.	Identifies attribute to stock sub-quantity. GIN specifies batch or serial numbers. DTM specifies dates such as production or best before dates.	Not used.				
3. Total stock quantity divided in sub-quantities according to shipping container.	Identifies sender and receiver of message. Identifies stock reporting location if different from message sender. Locations identified by GLN.	Not used.	Identifies GTIN.	Identifies stock totals for the full attribute, e.g. shipping container, provides sub- quantity relevant to a type of shipping container or a specific shipping container, and the cost or retail price for the product.	Not used.	PAC identifies the number and type of shipping container. GIN provides the Serial Shipping Container Code. DTM may be used to provide relevant dates per shipping container.				

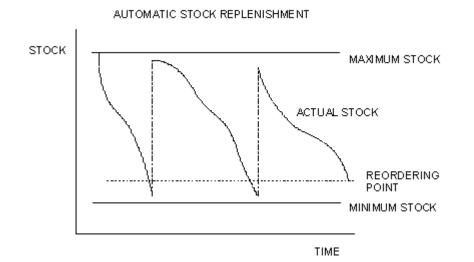
### Table 2

EXTENDED INVENT	ORY REPORT: Stoc	k report covering	g several locations for o	ne or more products.					
FUNCTIONALITIES:	PRINCIPAL SEGMENTS USED								
	HEADER SECTION	N	DETAIL SECTION	DETAIL SECTION					
	NAD	CUX-DTM	LIN	QTY and PRI	GIN-LOC-DTM-RFF	CPS-PAC-GIN-DTM			
1. Total stock per product and per location for several locations.	Identifies sender and receiver of message. Locations identified by GLN.	Not used.	Identifies GTIN.	Identifies the total stock quantity of product identified in LIN for the location identified in LOC, the total stock for the product in all locations, and the retail price for the product.	LOC identifies the location where stock is held. Locations identified by GLN. DTM may identify the stock report date if different than date at header level.	Not used.			
2. Total stock quantity divided in sub-quantities per location according to specific attributes, e.g. stock sub-quantity from a specific batch/serial numbers or date.	Identifies sender and receiver of message. Locations identified by GLN.	Not used.	Identifies GTIN.	Identifies the stock sub- quantity for a specific attribute within a location, the total stock for the product in all locations, and the retail price for the product.	LOC identifies the location where stock is held. Locations identified by GLN. Identifies attribute to stock sub-quantity within a location. GIN specifies batch or serial numbers. DTM specifies stock report date and other dates such as production or best before dates.	Not used.			
3. Total stock quantity divided in sub-quantities per location according to shipping container.	Identifies sender and receiver of message. Locations identified by GLN.	Not used.	Identifies GTIN.	Identifies the stock sub- quantities per location relevant to a type of shipping container or a specific shipping container, the total stock for the product in all locations, and the retail price of the product.	LOC identifies the location where stock is held. DTM may identify the stock report date if different than date at header level.	PAC identifies the number and type of shipping container. GIN provides the Serial Shipping Container Code. DTM may be used to provide relevant dates per shipping container.			

#### Quantity Qualifiers Used in the Inventory Report Message

The graphs below provide a simplified illustration of some of the stock quantities which may be provided in the Inventory Report message as part of a stock management control system. This section does not intend to provide a brief overview of stock management systems which are complex and dependent on a large number of other parameters. The aim is to provide a conceptual definition of some of the stock quantity values which may be transmitted in the Inventory Report message.

The Automatic Stock Replenishment graph illustrates a stock management system controlled by a fixed and constant reordering point somewhere in between fixed and constant maximum and minimum stock levels. Product demand/sales forecasts are relatively stable (assume constant) through time.



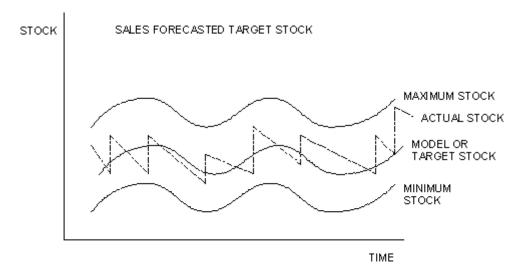
The difference between the maximum and minimum stock levels is the safety or buffer stock. If inventory falls below the reordering point, an order may be automatically triggered, followed by delivery.

The difference between the reordering point and the minimum stock level is dependent mainly on the delivery lead time, as well as turnover of the product, price of the product, demand/sales variations and other variables. A margin between the reordering point and the minimum stock level will prevent out-of-stock situations.

The difference between the maximum stock level and the reordering point is dependent mainly on the delivery frequency as well as product turnover, demand/sales variations and other variables.

Stock levels may be reduced by minimising the difference between maximum stock level and the reordering point, e.g. within a Just In Time or Quick Response environment the goal is to deliver product on a "as-needed" basis through frequent deliveries thus eliminating safety stock.

The Sales Forecasted Target Stock graph illustrates a stock management system controlled by a variable model or target stock somewhere in between variable maximum and minimum stock levels. The difference between the maximum and minimum stock levels is the buffer of safety stock held. Product demand is variable in this case and actual sales data (SLSRPT) and sales forecast (SLSFCT) information determine the maximum, minimum and optimum or target stock levels.



The goal is to maintain the actual stock level as close as possible to the model or target stock. More frequent deliveries and shorter delivery lead times will allow actual stock levels to match target stock levels more closely.

The reordering point in this case is variable and dependent on the target stock level at any given point in time. The buffer or safety stock can be reduced, i.e. the maximum and minimum stock levels converge closer and closer towards the target stock level, through more accurate sales data and sales forecasting.

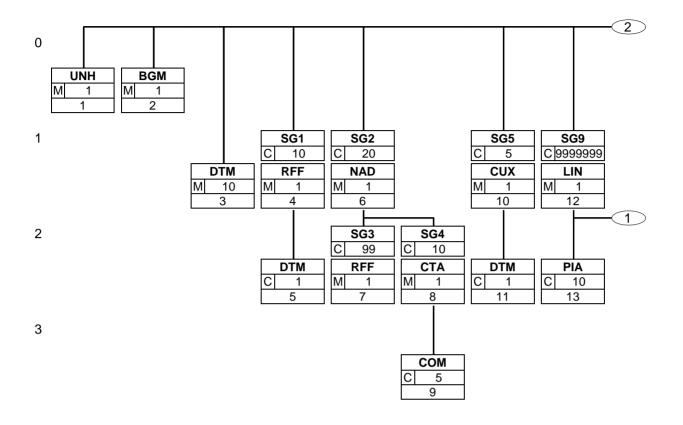
Data on actual and target inventories can be used in combination with actual sales data (EANCOM<sup>®</sup> Sales Data Report - SLSRPT) and sales forecasting data (EANCOM<sup>®</sup> Sales Forecast - SLSFCT) to maintain stock levels close to the model or target stock level or within an automatic replenishment environment to trigger reordering and delivery.

Accurate inventory and forecasting data will enable manufacturers to better control production requirements and distributors to optimise safety or buffer stock levels taking into account the cost of held inventories and market response.

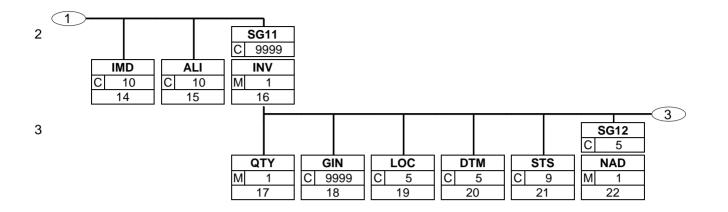
## 2. Message Structure Chart

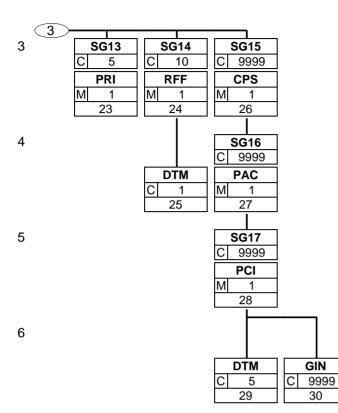
	Invente	ory I	Report H	leading Sectio	<u>n</u>
	UNH		1 M	1	- Message header
	BGM		2 M	1	- Beginning of message
	DTM		3 M	10	- Date/time/period
	SG1		С	10	- RFF-DTM
	RFF		4 M	1	- Reference
	DTM		5 C	1	- Date/time/period
	SG2		Č	20	- NAD-SG3-SG4
	NAD		6 M	1	- Name and address
	SG3		C	99	- RFF
	RFF		7 M	1	- Reference
	SG4		C	10	- CTA-COM
	CTA		8 M	1	- Contact information
			9 C	5	- Communication contact
	SG5		Č	5	- CUX-DTM
	CUX		10 M	1	- Currencies
	DTM		11 C	1	- Date/time/period
		_			- Date/time/period
	-			etail Section	
	SG9	*	С	9999999	- LIN-PIA-IMD-ALI-SG11
	LIN		12 M	1	- Line item
	PIA		13 C	10	- Additional product id
	IMD		14 C	10	- Item description
	ALI	+	15 C	10	- Additional information
Ir-	SG11	*	С	9999	- INV-QTY-GIN-LOC-DTM-STS-SG12-SG13-SG14-SG15
	INV		16 M	1	<ul> <li>Inventory management related details</li> </ul>
	QTY		17 M	1	- Quantity
	GIN		18 C	9999	- Goods identity number
	LOC		19 C	5	<ul> <li>Place/location identification</li> </ul>
	DTM		20 C	5	- Date/time/period
	STS		21 C	9	- Status
Шг	SG12		С	5	- NAD
_  L	NAD		22 M	1	- Name and address
Шг	SG13		С	5	- PRI
_  L	PRI		23 M	1	- Price details
Шг	SG14		С	10	- RFF-DTM
	RFF		24 M	1	- Reference
_  L	DTM		25 C	1	- Date/time/period
Шг	SG15		С	9999	- CPS-SG16
	CPS		26 M	1	<ul> <li>Consignment packing sequence</li> </ul>
	SG16		С	9999	- PAC-SG17
	PAC		27 M	1	- Package
	SG17		С	9999	- PCI-DTM-GIN
	PCI		28 M	1	<ul> <li>Package identification</li> </ul>
	DTM		29 C	5	- Date/time/period
Ш	LGIN		30 C	9999	- Goods identity number
	Invente	ory I	Report S	ummary Section	on

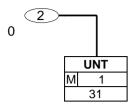
UNT 31 M 1 - Message trailer



© Copyright GS1







### 4. Segments Description

### **Inventory Report Heading Section**

UNH - M	1	- Message header
		This segment is used to head, identify and specify a message.
BGM - M	1	- Beginning of message
		This segment is used to indicate the type and function of a message and to transmit the identifying number.
DTM - M	10	- Date/time/period
		This segment is used to specify any dates relevant to the complete Inventory Report.
<b>SG1</b> - C	10	- RFF-DTM
RFF - M	1	A group of segments giving references and where necessary, their dates relating to the whole message, e.g., a contract, dispatch advice number, etc. - Reference
		This segment is used to provide references for the entire message.
DTM - C	1	- Date/time/period
-		This segment is used to specify dates or periods relating to the references given in the previous RFF segment.
<b>SG2</b> - C	20	- NAD-SG3-SG4
		A group of segments identifying names, addresses and locations relevant to the whole message.
NAD - M	1	- Name and address
		This segment is used to identify the trading partners involved in the Inventory Report message. Identification of the parties exchanging the message is mandatory in EANCOM.
<b>SG3</b> - C	99	- RFF
		A group of segments giving references only relating to the specified party, rather than the whole message.
RFF - M	1	- Reference
		This segment is used to specify any references related to the party identified in the previous NAD segment.
<b>SG4</b> - C	10	- CTA-COM
CTA - M	1	A group of segments to identify person, function, department, and where appropriate numbers to which the communications should be directed. - Contact information
	I	This segment is used to identify the contact name or department within the party specified in the NAD segment.
COM - C	5	- Communication contact
		This segment identifies the communications number, and type of communications, for the person or department identified in the preceding CTA segment.
<b>SG5</b> - C	5	- CUX-DTM
CUX - M	1	A group of segments to indicate currencies used for financial evaluation. - Currencies
_		This segment is used to specify the currencies in which prices in the Inventory Report are quoted.
DTM - C	1	- Date/time/period
		This segment is used to specify any dates related to the previous CUX segment.

### **Inventory Report Detail Section**

## 4. Segments Description

<b>SG9</b> - C	9999999	- LIN-PIA-IMD-ALI-SG11
		A group of segments providing detailed information on each line of the inventory report.
LIN - M	1	- Line item
		This segment is used to identify a specific line item in the inventory report.
PIA - C	10	- Additional product id
		This segment is used to specify additional item identification codes such as a buyer's or supplier's item number.
IMD - C	10	- Item description
		This segment is used to describe the current line item.
ALI - C	10	- Additional information
		This segment is used to specify any additional information related to the current line item.
<b>SG11</b> - C	9999	- INV-QTY-GIN-LOC-DTM-STS-SG12-SG13-SG14-SG15
		A group of segments providing a quantity with all inventorymanagement related information and optionally packagedetails, line item currencies and references.
INV - M	1	<ul> <li>Inventory management related details</li> </ul>
		This segment is used to identify the inventory movement direction.
QTY - M	1	- Quantity
		This segment is used to express the quantities related to the current line item.
GIN - C	9999	- Goods identity number
		This segment is used to provide additional identification numbers relevant to the line item identified in the LIN segment and specific to the quantities reported in the QTY segment.
LOC - C	5	- Place/location identification
		This segment is used to identify the location of inventoried goods or the delivery location specific to the quantity reported in the QTY segment.
DTM - C	5	- Date/time/period
		This segment is used to specify dates relevant to the quantity (or sub-quantity) specified in the QTY segment for the current line item.
STS - C	9	- Status
		This segment is used to provide status information related to the current line item.
<b>SG12</b> - C	5	- NAD
		A segment group to identify the owner of the inventory.
NAD - M	1	- Name and address
		To specify the name/address and their related function, either by CO82 only and/or structured by CO80 thru 3207.
<b>SG13</b> - C	5	- PRI
PRI - M	1	A group of segments to provide price/cost/value information. - Price details
		The segment is used to specify the price information for the current line item.
<b>SG14</b> - C	10	- RFF-DTM
RFF - M	1	A group of segments giving references only relating to the specified quantity. - Reference
		This segment is used to identify any references specific to the current line item. References specified here override those given at heading level for the current line only when the same qualifier is used.

### 4. Segments Description

DTM - C	1 -	Date/time/period
		This segment is used to specify dates and times associated with the previous RFF segment.
<b>SG15</b> - C	9999 -	CPS-SG16
		A group of segments providing details of all package levels item or quantity. This segment group provides the capability to give the hierarchical relationship. The group defines a logical top-down packaging structure.
CPS - M	1 -	Consignment packing sequence
		This segment is used to provide a detailed description of the packaging of the goods held in stock.
<b>SG16</b> - C	9999 -	PAC-SG17
		A group of segments specifying the number and type of packages, identification of the packages and date/time information.
PAC - M	1 -	Package
		This segment is used to identify the type of packaging used for the current line item.
<b>SG17</b> - C	9999 -	PCI-DTM-GIN
PCI - M	1 -	A segment group specifying markings, labels and packing. Package identification
		This segment is used to specify markings and labels which have been marked on the packaging of the current line item.
DTM - C	5 -	Date/time/period
		This segment is used to specify any dates and/or times marked on the package.
GIN - C	9999 -	Goods identity number
		This segment is used to provide identification numbers relevant to one or more shipping containers or packaging units.

### Inventory Report Summary Section

UNT - M 1 - Message trailer

The UNT segment is a mandatory UN/EDIFACT segment. It must always be the last segment in the message.

#### 5. Segments Layout

This section describes each segment used in the EANCOM<sup>®</sup> Inventory report message. The original EDIFACT segment layout is listed. The appropriate comments relevant to the EANCOM<sup>®</sup> subset are indicated.

#### Notes:

- 1. The segments are presented in the sequence in which they appear in the message. The segment or segment group tag is followed by the (M)andatory / (C)onditional indicator, the maximum number of occurrences and the segment description.
- 2. Reading from left to right, in column one, the data element tags and descriptions are shown, followed by in the second column the EDIFACT status (M or C), the field format, and the picture of the data elements. These first pieces of information constitute the original EDIFACT segment layout.

Following the EDIFACT information, EANCOM<sup>®</sup> specific information is provided in the third, fourth, and fifth columns. In the third column a status indicator for the use of (C)onditional EDIFACT data elements (see 2.1 through 2.3 below), in the fourth column the restricted indicator (see point 3 on the following page), and in the fifth column notes and code values used for specific data elements in the message.

- 2.1 (M)andatory data elements in EDIFACT segments retain their status in EANCOM<sup>®</sup>.
- 2.2 Additionally, there are five types of status for data elements with a (C)onditional EDIFACT status, whether for simple, component or composite data elements. These are listed below and can be identified when relevant by the following abbreviations:

- REQUIRED	R	Indicates that the entity is required and must be sent.
- ADVISED	Α	Indicates that the entity is advised or recommended.
- DEPENDENT	D	Indicates that the entity must be sent in certain conditions, as defined by the relevant explanatory note.
- OPTIONAL	0	Indicates that the entity is optional and may be sent at the discretion of the user.
- NOT USED	Ν	Indicates that the entity is not used and should be omitted.

- 2.3 If a composite is flagged as **N**, **NOT USED**, all data elements within that composite will have blank status indicators assigned to them.
- 3. Status indicators detailed in the fourth column which directly relate to the code values detailed in the fifth **column** may have two values:

- RESTRICTED	*	A data element marked with an asterisk (*) in the fourth column indicates that the listed codes in column five are the only codes available for use with this data element, in this segment, in this message.
- OPEN		All data elements where coded representation of data is possible and a restricted set of code values is not indicated are open (no asterisk in fourth column). The available codes are listed in the EANCOM <sup>®</sup> Data Elements and Code Sets Directory. Code values

4. Different colours are used for the code values in the segment details: restricted codes are in red and open codes in blue.

or type of code to be used.

may be given as examples or there may be a note on the format

## 5. Segments Layout

Segment number: 1

Functio					
To head	l, identify and specify a message.				
		EDIFACT	GS1	*	Description
0062	Message reference number	M an14	М		Senders unique message reference. Sequence number of the messages in the interchange. DE 0062 in the UNT will be identical. Sender generated.
S009	MESSAGE IDENTIFIER	М	Μ		
0065	Message type	M an6	М	*	INVRPT = Inventory report message
0052	Message version number	Man3	М	*	D = Draft version/UN/EDIFACT Directory
0054	Message release number	Man3	Μ	*	01B = Release  2001 - B
0051	Controlling agency	Man2	Μ	*	UN = UN/CEFACT
0057	Association assigned code	C an6	R	*	EAN007 = GS1 version control number (GS1 Permanent Code) Indicates that the message is the EANCOM version 007 of the UNSM Inventory Report.
0068	Common access reference	C an35	Ν		
S010	STATUS OF THE TRANSFER	С	N		
0070	Sequence of transfers	M n2			
0073	First and last transfer	C a1			

DE's 0065, 0052, 0054, and 0051: Indicate that the message is a UNSM Inventory Report based on the D.01B directory under the control of the United Nations.

Example:

UNH+ME000001+INVRPT:D:01B:UN:EAN007'

### 5. Segments Layout

BGM	- M 1 - Beginnir	ng of message			
Function	n:				
To indic	cate the type and function of a me	ssage and to tra	ansmi	t th	e identifying number.
		EDIFACT	GS1	*	Description
C002	DOCUMENT/MESSAGE NAME	С	R		
1001	Document name code	C an3	R	*	<ul> <li>35 = Inventory report</li> <li>78 = Inventory movement advice</li> <li>172 = Authorisation to plan and suggest orders</li> <li>173 = Authorisation to plan and ship orders</li> <li>263 = Inventory adjustment status report</li> <li>Code value 35 is used to report on the actual inventory held at the time the report is produced.</li> <li>Code value 78 is used to identify movements to and from inventory during the validity period defined.</li> </ul>
1131	Code list identification code	C an17	N	ĺ	
3055	Code list responsible agency code	C an3	N		
1000	Document name	C an35	0		
C106	DOCUMENT/MESSAGE IDENTIFICATION	С	R		
1004	Document identifier	C an35	R		Inventory Report number assigned by the document sender. For global unique identification of documents Global Document Type Identifier (GDTI) is available.
1056	Version identifier	C an9	Ν		
1060	Revision identifier	C an6	Ν		
1225	Message function code	C an3	R	*	<ul> <li>7 = Duplicate</li> <li>9 = Original</li> <li>31 = Copy</li> <li>The message function, coded is a critical data</li> <li>element in this segment. It applies to all data indicated</li> <li>in the message. The following definition apply for the</li> <li>restricted code:</li> <li>7 = Duplicate - Re-transmission involving the same</li> <li>parties, on the specific request of the receiver.</li> <li>9 = Original - An original transmission of an inventory</li> <li>report.</li> <li>31 = Copy - A copy of an inventory report for a third</li> <li>party for information purposes.</li> </ul>
	Response type code	C an3	N		r · · · · · · · · · · · · · · · · · · ·

Segment Notes:

This segment is used to indicate the type and function of a message and to transmit the identifying number. All references other than the document number DE 1004 are to be put in the RFF segment.

Example: BGM+35+INVR21599+9'

## 5. Segments Layout

Segment number: 3

DTM	- M 10 - Date/time/	period			
Function	n:				
To spec	ify date, and/or time, or period.				
		EDIFACT	GS1	*	Description
C507	DATE/TIME/PERIOD	М	Μ		
2005	Date or time or period function code qualifier	Man3	М	*	<ul> <li>137 = Document/message date/time</li> <li>194 = Start date/time</li> <li>206 = End date/time</li> <li>273 = Validity period</li> <li>366 = Inventory report date</li> </ul>
2380	Date or time or period value	C an35	R		
2379	Date or time or period format code	C an3	R		102 = CCYYMMDD 718 = CCYYMMDD-CCYYMMDD
This seg DE 200 message Example	2.				e Inventory Report. de value 137) is mandatory in an EANCOM

### 5. Segments Layout

SG1	- C 10 - RFF-DTM	[			
RFF	- M 1 - Reference				
Function	n:				
To spec	ify a reference.				
		EDIFACT	GS1	*	Description
C506	REFERENCE	М	М		
1153	Reference code qualifier	M an3	М		AVD = Inventory report request number CR = Customer reference number CT = Contract number
1154	Reference identifier	C an70	R		
1156	Document line identifier	C an6	Ν		
4000	Reference version identifier	C an35	N		
1060	Revision identifier	C an6	Ν		
Segmen	t Notes:		•		
0	ment is used to provide references rences should normally be given wi			0	

Example: RFF+CT:566241'

## 5. Segments Layout

SG1	1 - C 10 - RFF-DTM							
<b>DTM</b> - C 1 - Date/time/period								
Function	n:							
To spec	ify date, and/or time, or period.							
		EDIFACT	GS1	*	Description			
C507	DATE/TIME/PERIOD	М	М					
2005	Date or time or period function code qualifier	Man3	М	*	171 = Reference date/time			
2380	Date or time or period value	C an35	R	ĺ				
2379	Date or time or period format code	C an3	R		102 = CCYYMMDD 718 = CCYYMMDD-CCYYMMDD			
Segmen			<u>.</u>					
This seg	gment is used to specify dates or per	iods relating	to the	e re	ferences given in the previous RFF segment.			
Example DTM+1	e: 171:20021001:102'							

## 5. Segments Layout

NAU       - M       1 - Name and sideness         Function         To see Service means dates such that relates to status or ustratured by COSS or ustratured by COSS of that 3207.         3035       Party function code qualifier       KM an.3       M an.3       M BY = Bayer         3036       Party function code qualifier       M an.3	SG2	- C 20 - NAD-SG	3-SG4			
To specify the name/address and their related function. wither by C082 only and/or unstructured by C088 or structured by C080 thm 3207.EDIFACTGSIDescription3035Party function code qualifierMan3M BY = Buyer CO = Corporate office GO = Shipper SU = Shipper S	NAD	- M 1 - Name and	d address			
structured by C080 thru 3207.EDIFACT GSI * Description3035Party function code qualifierM an3MBY = Buyer CC = Corporate office GY = Inventory reporting party MF = Manufacturer of goods DEQ = Shipper SU = Suppiler3036PARTY IDENTIFICATION DETAILSCAI3039Party identifierMan35MFor identification of parties it is recommended to use GO = Goods owner PO = Ordering party3039Party identifierMan35MIFor identification of parties it is recommended to use GO = Goods owner PO = Ordering party3035Code list identification codeC an17NI3035Code list identification codeC an35MI3124Name and address descriptionMan35MI3124Name and address descriptionC an35OI3124Name and address descriptionC an35OI3124Name and address descriptionC an35OI3124Name and address descriptionC an35OI3124Name and address descriptionC an35OI3035Party nameC an35OI3036Party nameC an35OI3124Name and address descriptionC an35OI3124Name and address descriptionC an35OI3124Name and address descriptionC an35OI3036	Function	1:				
EDIFACTGSIPercention3035Party function code qualifierM an3MBY = Buyer CO = Corporate office GY = Inventory reporting party MF = Manufacturer of goods DEQ = Shipper SU = Supplier3039PARTY IDENTIFICATION DETAILSCA3039Party identifierMan35M3039Party identifierMan35M3039Code list identification codeC an17N3055Code list identification codeC an17N3055Code list responsible agency codeC an3R*3124Name and address descriptionC an35O3124Name and address descriptionC an35O3124Name and address descriptionC an35O3036Party nameC an35O3037Party nameC an35O3038Party nameC an35O3039Party nameC an35O3030Party nameC an35O30310Party nameC an35O3032Street and			ted function, o	either	by	C082 only and/or unstructured by C058 or
3035Party function code qualifierM an3M an3MBY = Buyer CO = Corporate office GC = Corporate office GC = Inventory reporting party MF = Manufacturer of goods DEQ = Shipper SU = Suppler SU = Suppler S	structure		EDIEACT	GS1	*	Description
COSCOSCOSCOSCOSCOSCOSCOSCOSCOSCOSCOSCOSCOSCOSCOSDEQShipperSh	3035	Party function code qualifier				1 1
DETAILSMan.35MFor identification of parties it is recommended to use GLN - Format n13.3039Party identifierMan.35MIFor identification of parties it is recommended to use GLN - Format n13.1131Code list identification codeC an.37NII3055Code list responsible agency codeC an.38R*I9 = GS1C058NAME AND ADDRESSCDIThis composite may only be used to fulfill the 	3033			111		CO = Corporate office GY = Inventory reporting party MF = Manufacturer of goods DEQ = Shipper SU = Supplier WH = Warehouse keeper GO = Goods owner
InitialCode list identification codeC an17NI3055Code list responsible agency codeC an3R*9 = GS13055Code list responsible agency codeC an3R*9 = GS1C058NAME AND ADDRESSCOInis composite may only be used to fulfill the requirements of directive 2003/58/EC, article 4.3124Name and address descriptionC an35OI3124Name and address descriptionC an35OI3036Party nameC an35OI3036Party nameC an35OI3036Party nameC an35OI3036Party nameC an35OI3036Party nameC an35OI3036Party nameC an35OI3036Party name format codeC an35OI3042Street and number or post office box identifierCDI3042Street and number or post office box identifierC an	C082		С	A		
1131Code list responsible agency codeCa3R*9 = GS12055Code list responsible agency codeCa3R*9 = GS12058NAME AND ADDRESSCOThis composite may only be used to fulfill the requirements of directive 2003/58/EC, article 4.3124Name and address descriptionCa35OI3124Name and address descriptionCa35OI3036Party NAMECDI3036Party nameCa35OI3036Party nameCa35OI3036Party nameCa35OI3036Party nameCa35OI3036Party nameCa35OI3045Party name format codeCn35OI3042Street and number or post 	3039	Party identifier	M an35	Μ		
codeImage: CodeImage: CodeImage: CodeC058NAME AND ADDRESSCOThis composite may only be used to fulfill the requirements of directive 2003/58/EC, article 4.3124Name and address descriptionC an.35OImage: Code3124Name and address descriptionC an.35OImage: Code3036Party nameC an.35OImage: Code3045Party name format codeC an.35OImage: Code3042Street and number or post office box identifierC an.35OImage: Code3042Street and number or post office box identifierC an.3	1131	Code list identification code	C an17	Ν		
3124Name and address descriptionMan35Mrequirements of directive 2003/58/EC, article 4.3124Name and address descriptionC an35O3124Name and address descriptionC an35O3036Party NAMECD3036Party nameC an35O3036Party nameC an35O3045Party name format codeC an35O3042Street and number or post office box identifierC an35O <td>3055</td> <td></td> <td>C an3</td> <td>R</td> <td>*</td> <td><math display="block">9 = \mathbf{GS1}</math></td>	3055		C an3	R	*	$9 = \mathbf{GS1}$
3124Name and address descriptionC an35OI3124Name and address descriptionC an35OI3030PARTY NAMECDI3036Party nameC an35OI3036Party nameC an35OI3037Party name format codeC an35OI3042Street and number or post office box identifierC an35O<	C058	NAME AND ADDRESS	C	0		
3124Name and address descriptionC an35OI3124Name and address descriptionC an35OI3124Name and address descriptionC an35OI3124Name and address descriptionC an35OIC080PARTY NAMECDI3036Party nameMan35MParty Name in clear text.3036Party nameC an35OI3036Party nameC an35OI3037Street and number or post office box identifierCDI3042Street and number or post office box identifierC an35OI3042Street and number or post office bo	3124	Name and address description	M an35	Μ		
3124Name and address descriptionC an35O3124Name and address descriptionC an35O3124Name and address descriptionC an35OC080PARTY NAMECD3036Party nameM an35M3036Party nameC an35O3036Party nameC an35O3045Party name format codeC an35O3042Street and number or post office box identifierC an35O3043Street and number or post office box identifierC an35O3044Street and number or post office box identifierC an35O3042Street and number or post office box identifierC an35O3043Street and number or post office box identifierC an35O3044 <t< td=""><td>3124</td><td>Name and address description</td><td>C an35</td><td>0</td><td></td><td></td></t<>	3124	Name and address description	C an35	0		
3124Name and address descriptionC an35OIC080PARTY NAMECDI3036Party nameMan35MParty Name in clear text.3036Party nameC an35OI3036Party nameC an35OI3045Party name format codeC an3OI3042Street and number or post office box identifierC an35OI3042Street and number or post office box identifierC an35OI3042S	3124	Name and address description	C an35	0		
C080PARTY NAMECD3036Party nameMan35MParty Name in clear text.3036Party nameC an35OImage: Can353036Party nameC an35OImage: Can353045Party name format codeC an35OImage: Can353042Street and number or post office box identifierC an35OImage: Can353042Street and number or post office box identifierC an35OImage: Can353042Street and number or post office box identifierC an35OImage: Can353042Street and number or post office box identifierC an35OImage: Can353042Street and number or post office box identifierC an35OImage: Can353042Street and number or post office box identifierC an35OImage: Can353042Street and number or post office box identifierC an35OImage: Can353042Street and number or post office box identifierC an35OImage: Can353042Street and number or post office box identifierC an35OImage: C	3124			-		
3036Party nameMan35MParty Name in clear text.3036Party nameC an35OI3036Party nameC an35OI3036Party nameC an35OI3036Party nameC an35OI3036Party nameC an35OI3036Party nameC an35OI3037Party name format codeC an35OI3045Party name format codeC an35OI3042Street and number or post office box identifierM an35MBuilding Name/Number and Street3042Street and number or post office box identifierC an35OI3042Street and number or post office box identif				1		
3036Party nameC an35O3036Party nameC an35O3036Party nameC an35O3036Party nameC an35O3036Party nameC an35O3036Party nameC an35O3045Party name format codeC an3OC059STREETCDI3042Street and number or post office box identifierM an35MBuilding Name/Number and Street3042Street and number or post office box identifierC an35OI3042Street and number or post office box identifierC an35OI				1		
3036Party nameC an35O3036Party nameC an35O3036Party nameC an35O3036Party nameC an35O3045Party name format codeC an3OC059STREETCD3042Street and number or post office box identifierM an35M3042Street and number or post office box identifierC an35O3042Street and number or post office box identifierC an35O		•		1		Party Name in clear text.
3036Party nameC an35O3036Party nameC an35O3045Party name format codeC an3OC059STREETCD3042Street and number or post office box identifierM an35M3042Street and number or post office box identifierC an35O3042Street and number or post office box identifierC an35O		•		1		
3036Party nameC an35O3045Party name format codeC an3OC059STREETCD3042Street and number or post office box identifierM an35M3042Street and number or post office box identifierC an35O3042Street and number or post office box identifierC an35O		•		1		
3045Party name format codeC an3OC059STREETCD3042Street and number or post office box identifierM an35MBuilding Name/Number and Street3042Street and number or post office box identifierC an35OName and/or P.O. Box3042Street and number or post office box identifierC an35OName and/or P.O. Box3042Street and number or post office box identifierC an35OImage: Comparison of the street3042Street and number or post office box identifierC an35OImage: Comparison of the street3042Street and number or post office box identifierC an35OImage: Comparison of the street3042Street and number or post office box identifierC an35OImage: Comparison of the street3042Street and number or post office box identifierC an35OImage: Comparison of the street3042Street and number or post office box identifierC an35OImage: Comparison of the street3042Street and number or post office box identifierC an35OImage: Comparison of the street		•		1		
C059STREETCD3042Street and number or post office box identifierM an35MBuilding Name/Number and Street3042Street and number or post office box identifierC an35OName and/or P.O. Box3042Street and number or post office box identifierC an35OImage: Comparison of the street3042Street and number or post office box identifierC an35OImage: Comparison of the street3042Street and number or post office box identifierC an35OImage: Comparison of the street3042Street and number or post office box identifierC an35OImage: Comparison of the street3042Street and number or post office box identifierC an35OImage: Comparison of the street3042Street and number or post office box identifierC an35OImage: Comparison of the street		•		1		
3042Street and number or post office box identifierM an35MBuilding Name/Number and Street3042Street and number or post office box identifierC an35OName and/or P.O. Box3042Street and number or post office box identifierC an35OImage: Comparison of the street o		•	_	1		
3042Street and number or post office box identifierC an35OName and/or P.O. Box3042Street and number or post office box identifierC an35OI3042Street and number or post office box identifierC an35OI		Street and number or post		1		Building Name/Number and Street
office box identifier     C an35     O       3042     Street and number or post office box identifier     C an35     O	3042	Street and number or post	C an35	0	Ì	Name and/or P.O. Box
office box identifier	3042		C an35	0		
3164City nameC an35DCity/Town, clear text.	3042		C an35	0		
	3164	City name	C an35	D		City/Town, clear text.

### 5. Segments Layout

Segment number: 6

		EDIFACT	GS1	*	Description
C819	DETAILS	С	D		
3229	Country sub-entity name code	C an9	0		
1131	Code list identification code	C an17	0		
3055	Code list responsible agency code	C an3	0		
3228	Country sub-entity name	C an70	0		County/State, clear text.
3251	Postal identification code	C an17	D		Postal Code
3207	Country name code	C an3	D		ISO 3166 two alpha code

Segment Notes:

This segment is used to identify the trading partners involved in the Inventory Report message. Identification of the parties exchanging the message is mandatory in EANCOM.

If not all the goods are owned by the same party, the goods owner should be identified at the line item level and must not appear here.

Example: NAD+MF+5412345000013::9' NAD+BY+5412345000020::9'

Dependency Notes:

The following composites and data elements are only used when a coded name and address can not be used.

The affected composites and data elements are as follows:

C080 - C059 - 3164 - C819 - 3251 - 3207

## 5. Segments Layout

- C 20 - NAD-SC	3-SG4			
- C 99 - RFF				
- M 1 - Referenc	e			
1:				
ify a reference.				
	EDIFACT	GS1	*	Description
REFERENCE	М	М		
Reference code qualifier	M an3	M		<ul> <li>YC1 = Additional party identification (GS1 Temporary Code)</li> <li>FC = Fiscal number</li> <li>GN = Government reference number</li> <li>VA = VAT registration number</li> </ul>
Reference identifier	C an70	R		
Document line identifier	C an6	Ν		
Reference version identifier	C an35	Ν		
Revision identifier	C an6	Ν		
t Notes: ment is used to specify any refere	nces related to	the p	art	y identified in the previous NAD segment.
	- C 99 - RFF - M 1 - Reference fy a reference. REFERENCE Reference code qualifier Reference identifier Document line identifier Reference version identifier Reference sersion identifier Reference sersion identifier	- C99 - RFF- M1 - ReferenceStrestEDIFACTfy a reference.EDIFACTREFERENCEMReference code qualifierM an3Reference identifierC an60Reference version identifierC an61Reference version identifierC an6Revision identifierC an6	- C99 - RFF- M1 - ReferenceStreamEDIFACTGS1REFERENCEMMReference code qualifierM an3MReference identifierC an.70RDocument line identifierC an6NReference version identifierC an6NRevision identifierC an6NNotes:StreamStream	- C99 - RFF- M1 - ReferenceStreamEDIFACTGS1fy a reference.EDIFACTGS1REFERENCEMMIReference code qualifierMan3MIReference identifierC an70RIDocument line identifierC an6NIReference version identifierC an6NIRevision identifierC an6NINotes:StateStateState

### 5. Segments Layout

SG2	- C 20 - NAD-SG3-SG4							
SG4	- C	10 - CTA-C	ОМ					
СТА	- M	1 - Contact	information					
Function	n:							
To iden	tify a person or a	department to v	vhom communi	cation	sh	ould be directed.		
			EDIFACT	GS1	*	Description		
3139	Contact function	on code	C an3	R		IC = Information contact		
C056	DEPARTMEN EMPLOYEE I		С	0				
3413	Department or name code	employee	C an17	0				
3412	Department or name	employee	C an35	0				
Segmen	t Notes:			•		·		
This seg						within the party specified in the NAD segment.		
Exampl								

CTA+IC+:M JOHNSON'

## 5. Segments Layout

SG2	- C 20 - NAD-SG3-SG4							
SG4	<b>SG4</b> - C 10 - CTA-COM							
СОМ	- C	5 - Communi	cation contac	t				
Function	n:							
To iden	tify a communica	ation number of a	department or	a per	sor	n to whom communication should be directed.		
			EDIFACT	GS1	*	Description		
C076	COMMUNICA CONTACT	ATION	М	М				
3148	Communication identifier	n address	Man512	М				
3155	Communication qualifier	n address code	M an3	М		EM = Electronic mail TE = Telephone AO = Uniform Resource Location (URL)		
Segmen	t Notes:							
-		he communicatior ng CTA segment.	is number, and	d type	e of	communications, for the person or department		
Example	e: )0445221556:TE							

### 5. Segments Layout

SG5	- C 5 - CUX-DT	M			
CUX	- M 1 - Currencie	es			
Function	n:				
To spec	ify currencies used in the transacti	on and releva	nt deta	ails	for the rate of exchange.
		EDIFACT	GS1	*	Description
C504	CURRENCY DETAILS	С	R		
6347	Currency usage code qualifier	Man3	Μ	*	2 = Reference currency
6345	Currency identification code	C an3	R		ISO 4217 3 alpha
6343	Currency type code qualifier	C an3	R		10 = Pricing currency 11 = Payment currency
6348	Currency rate value	C n4	Ν		
C504	CURRENCY DETAILS	С	D		The second occurrence of this composite is only used if a target currency is being specified.
6347	Currency usage code qualifier	Man3	М	*	3 = Target currency
6345	Currency identification code	C an3	R	Ì	ISO 4217 3 alpha
6343	Currency type code qualifier	C an3	R		10 = Pricing currency 11 = Payment currency
6348	Currency rate value	C n4	0		
5402	Currency exchange rate	C n12	D		The rate of exchange which applies to the currency. This rate of exchange is only used if a target currency has been identified in the second occurrence of C504.
6341	Exchange rate currency market identifier	C an3	N		

Segment Notes:

This segment is used to specify the currencies in which prices in the Inventory Report are quoted.

The CUX segment is mandatory for international exchanges when valuing inventories.

When specifying reference and target currencies for international trade, one occurrence of CUX is all that is required. The reference currency is identified in the first occurrence of the composite C504, with the target currency specified in the second occurrence of C504. The rate of exchange between the two is detailed in DE 5402.

The general rule for calculating the rate of exchange is as follows: Reference Currency multiplied by Rate of Exchange = Target Currency.

Example: CUX+2:EUR:10'

CUX+2:EUR:10+3:USD:11+0.90243'

## 5. Segments Layout

SG5	5 - C 5 - CUX-DTM							
DTM - C 1 - Date/time/period								
Function	n:							
To spec	ify date, and/or time, or period.							
		EDIFACT	GS1	*	Description			
C507	DATE/TIME/PERIOD	М	М					
2005	Date or time or period function code qualifier	Man3	М	*	<ul> <li>134 = Rate of exchange date/time</li> <li>194 = Start date/time</li> <li>206 = End date/time</li> </ul>			
2380	Date or time or period value	C an35	R					
2379	Date or time or period format code	C an3	R		102 = CCYYMMDD 718 = CCYYMMDD-CCYYMMDD			
This seg	It Notes: gment is used to specify any dates re e: 134:20021001:102'	elated to the p	previo	ous	CUX segment.			

### 5. Segments Layout

SG9	- C 9999999 - LIN-PIA	-IMD-ALI-SC	G11		
LIN	- M 1 - Line item	1			
Function	n:				
To iden	tify a line item and configuration.				
		EDIFACT	GS1	*	Description
1082	Line item identifier	C an6	R		Application generated number of the count of the item lines within the Inventory Report.
1229	Action request/notification description code	C an3	N		
C212	ITEM NUMBER IDENTIFICATION	С	D		This composite is only used for the identification of GS1 codes. If another coding structure is required, e. g. HIBC, this composite will not be used and the code will be detailed in the PIA segment.
7140	Item identifier	C an35	R		Format n14 GTIN - this is the number of the article being reported.
7143	Item type identification code	C an3	R	*	SRV = GS1 Global Trade Item Number
1131	Code list identification code	C an17	Ν		
3055	Code list responsible agency code	C an3	N		
C829	SUB-LINE INFORMATION	С	D		
5495	Sub-line indicator code	C an3	R	*	1 = Sub-line information
1082	Line item identifier	C an6	R		
1222	Configuration level number	C n2	N		
7083	Configuration operation code	C an3	N	İ	

Segment Notes:

This segment is used to identify a specific line item in the inventory report.

If Global Trade Item Numbers are available it is mandatory to use GTIN within the LIN segment.

The detail section of the Inventory Report is formed by a repeating group of segments, always starting with the LIN segment.

In a simple Inventory Report covering one location, the LIN segment will contain the product identification with related stock quantities specified using only the INV, QTY and LOC segments in segment group 11. In an extended Inventory Report covering multiple locations, an available option is to provide total stock quantities for all locations using the QTY and LOC segments in segment group 11, with the quantities per location further broken down using the full range of segments available in segment group 11.

Example: LIN+1++5412345111115:SRV'

Dependency Notes: C829 is only used when sub-lines are required. FOR A COMPLETE DESCRIPTION ON THE USAGE OF SUB-LINES PLEASE REFER TO PART I, SECTION 4.10.

## 5. Segments Layout

SG9	- C 9999999 - LIN-PIA	-IMD-ALI-SC	511		
PIA	- C 10 - Addition	al product id			
Function	n:				
To spec	ify additional or substitutional iten	n identification	n code	es.	
		EDIFACT	GS1	*	Description
4347	Product identifier code qualifier	M an3	Μ	*	<ul> <li>1 = Additional identification</li> <li>4 = Substituted for</li> <li>5 = Product identification</li> <li>Product Id function coded has the following restricted coded function:</li> <li>1 = Additional Identification - To provide an additional identity for the product identified in the LIN segment.</li> <li>The additional identification can consist of :</li> <li>A supplemental identification which provides more information complementary to the main GTIN provided in the LIN segment, e.g. a batch number, etc.</li> <li>An alternative identification which may be used instead of the main GTIN provided in the LIN segment, e.g. a buyer's article number, an HIBC code, etc.</li> <li>4 = Substituted for - The given item number is the number of the original product substituted for another identified in the LIN segment.</li> <li>5 - Product Identification - To provide the primary product identification code when no GTIN has been provided in the LIN segment.</li> </ul>
C212	ITEM NUMBER IDENTIFICATION	М	М		
7140	Item identifier	C an35	R		
7143	Item type identification code	C an3	R		HS = Harmonised system IN = Buyer's item number PV = Promotional variant number SA = Supplier's article number SRV = GS1 Global Trade Item Number
1131	Code list identification code	C an17	0		
3055	Code list responsible agency code	C an3	D		9 = GS1 91 = Assigned by supplier or supplier's agent 92 = Assigned by buyer or buyer's agent
C212	ITEM NUMBER IDENTIFICATION	С	0		
7140	Item identifier	C an35	R		
7143	Item type identification code	C an3	R		
1131	Code list identification code	C an17	0		
3055	Code list responsible agency code	C an3	D		
C212	ITEM NUMBER IDENTIFICATION	С	0		
7140	Item identifier	C an35	R		
7143	Item type identification code	C an3	R		

### 5. Segments Layout

Segment number: 13

		EDIFACT	GS1	*	Description
1131	Code list identification code	C an17	0		
3055	Code list responsible agency code	C an3	D		
C212	ITEM NUMBER IDENTIFICATION	С	0		
7140	Item identifier	C an35	R		
7143	Item type identification code	C an3	R		
1131	Code list identification code	C an17	0		
3055	Code list responsible agency code	C an3	D		
C212	ITEM NUMBER IDENTIFICATION	С	0		
7140	Item identifier	C an35	R		
7143	Item type identification code	C an3	R		
1131	Code list identification code	C an17	0		
3055	Code list responsible agency code	C an3	D		

#### Segment Notes:

This segment is used to specify additional item identification codes such as a buyer's or supplier's item number.

#### Examples:

#### PIA+1+ABC5343:IN'

In this example the PIA segment is used to provide an additional identification to the GTIN provided in the LIN segment. The GTIN 4000862141404 provided in the LIN segment refers to the internal buyer's item number ABC5343.

#### PIA+4+5412345123095:SRV'

In this example the PIA segment is used to provide the article number of the product which has been substituted by the former promary GS1 article number. The new GS1 5412345111184 would be included in the message in the LIN segment.

PIA+5+2209953C001L:AC'

This example details the HIBC code 2209953C001L which is provided as the primary product code because no GTIN was provided in the LIN segment.

### 5. Segments Layout

SG9	- C 9999999 - LIN-PIA-IMD-ALI-SG11								
IMD	- C 10 - Item description								
Functio	n:								
To desc	cribe an item in either an industry of	or free format.							
		EDIFACT	GS1	*	* Description				
7077	Description format code	C an3	0	*	C = Code (from industry code list) F = Free-form S = Structured (from industry code list) B = Code and text				
C272	ITEM CHARACTERISTIC	С	Ο						
7081	Item characteristic code	C an3	R		13 = Quality 35 = Colour				
1131	Code list identification code	C an17	0						
3055	Code list responsible agency code	C an3	D	*	9 = GS1 Must be used if DE7081 contains an GS1 code.				
C273	ITEM DESCRIPTION	С	Α						
7009	Item description code	C an17	0		CU = Consumer unit (GS1 Permanent Code) DU = Despatch unit (GS1 Permanent Code) TU = Traded unit (GS1 Permanent Code) VQ = Variable quantity product (GS1 Permanent Code)				
1131	Code list identification code	C an17	0						
3055	Code list responsible agency code	C an3	D		9 = GS1				
7008	Item description	C an256	0						
7008	Item description	C an256	0						
3453	Language name code	C an3	0						
7383	Surface or layer code	C an3	Ν	Ì					

Segment Notes:

This segment is used to describe the current line item.

It is recommended that this segment only be used for coded descriptions. Data element 7008 in clear text should only be used when no product code is available or when free-form descriptions are required by the trading partners.

Example: IMD+C++CU::9' IMD+F++:::CORN FRUIT CRUNCHIES:CASE'

## 5. Segments Layout

<b>SG9</b> - C 99999999 - LIN-PIA-IMD-ALI-SG11								
ALI - C 10 - Additional information								
Functio	on:							
To indi applica	-	the origin, cus	toms	pre	ference, fiscal or commercial factors are			
		EDIFACT	GS1	*	Description			
3239	Country of origin name code	C an3	Ν					
9213	Duty regime type code	C an3	Ν					
4183	Special condition code	C an3	R		130 = Discontinued 175 = Suspended 176 = No re-ordering			
4183	Special condition code	C an3	0					
4183	Special condition code	C an3	0					
4183	Special condition code	C an3	0					
4183	Special condition code	C an3	0					
•	nt Notes: egment is used to specify any additi	onal informati	on rel	ate	d to the current line item.			

Example: ALI+++130'

## 5. Segments Layout

SG9	- C 99999999 - LIN-PIA	IMD-ALI-SC	G11						
SG11	- C 9999 - INV-QTY-GIN-LOC-DTM-STS-SG12-SG13-SG14-SG15								
INV	- M 1 - Inventory management related details								
Function	n:								
	vide the different information relate by the inventory movements and the				agement functions and needed to process				
	EDIFACT GS1 * Description								
4501	Inventory movement direction code	C an3	D		<ul><li>1 = Movement out of inventory</li><li>2 = Movement into inventory</li></ul>				
7491	Inventory type code	C an3	0	ĺ					
4499	Inventory movement reason code	C an3	N						
4503	Inventory balance method code	C an3	D		<ul><li>1 = Book-keeping inventory balance</li><li>2 = Formal inventory balance</li></ul>				
C522	INSTRUCTION	С	N	Ì					
4403	Instruction type code qualifier	Man3		l					
4401	Instruction description code	C an3							
1131	Code list identification code	C an17							
3055	Code list responsible agency code	C an3							
4400	Instruction description	C an35		l					
Segmen	t Notes:								
-	gment is used to identify the invent	orv movemen	t direa	ctio	n.				
	•	- , ·							
Example INV+1'	e:								
	4501 (code value 1 and 2) for mov	amonts and F	NE 450	13 6	and a value (1 and 2) for spanshot				

### 5. Segments Layout

Segment nu	mber:	17
SG9	- C	9999999 - LIN-PIA-IMD-ALI-SG11
SG11	- C	9999 - INV-QTY-GIN-LOC-DTM-STS-SG12-SG13-SG14-SG15
QTY	- M	1 - Quantity

Function:

To specify a pertinent quantity.

		EDIFACT	GS1	*	Description
C186	QUANTITY DETAILS	М	Μ		
6063	Quantity type code qualifier	Man3	Μ		26 = Promotion quantity
					66 = Committed quantity
					81 = Extra unplanned delivery
					89 = Quality control held
					96 = Quality control failed
					97 = Minimum inventory
					98 = Maximum inventory
					124 = Damaged goods
					145 = Actual stock
					146 = Model  or target stock
					157 = Opening stock balance quantity
					197 = Reordering level
					198 = Quantity in transit
					199 = Inventory withdrawal quantity
					212 = Quantity sold, net
					32E = Consolidated discount stock (GS1)
					Temporary Code)
					249 = Quantity displayed not available for sale
					503 = Quality displayed for available for sale
					93E = Extraordinary sale (GS1 Temporary)
					Code)
					257 = Quantity in physical inventory
					X20 = Reserved quantity, provisional (GS1)
					Temporary Code)
					X22 = Consignment stock, available on
					ordering (GS1 Temporary Code)
					X23 = Consignment stock, available on
					agreement (GS1 Temporary Code)
					X24 = Consignment stock, available at due
					date (GS1 Temporary Code)
					447 = Quantity moved between outlets
					452 = En route to warehouse quantity
					453 = En route from warehouse quantity
					454 = Quantity ordered but not yet allocated
					from stock
					455 = Not yet ordered quantity
					457 = Maximum number of units per shelf
6060	Quantity	M an35	Μ		
6411	Measurement unit code	C an3	D		KGM = kilogram
					This DE is only used if the current line item is a
					variable quantity product.

Segment Notes:

This segment is used to express the quantities related to the current line item.

Example: QTY+145:148'

### 5. Segments Layout

SG9	- C 9999999 - LIN-PIA-IMD-ALI-SG11							
SG11	- C 9999 - INV-QTY-GIN-LOC-DTM-STS-SG12-SG13-SG14-SG15							
GIN	- C 9999 - Goods identity number							
Function	n:							
To give	specific identification numbers, eith	ner as single	numb	ers	or ranges.			
		EDIFACT	*	Description				
7405	Object identification code qualifier	M an3	Μ	*	BN = Serial number BX = Batch number			
C208	IDENTITY NUMBER RANGE	М	Μ					
7402	Object identifier	M an35	Μ					
7402	Object identifier	C an35	0					
C208	IDENTITY NUMBER RANGE	С	0					
7402	Object identifier	M an35	Μ					
7402	Object identifier	C an35	0					
C208	IDENTITY NUMBER RANGE	С	0					
7402	Object identifier	M an35	Μ					
7402	Object identifier	C an35	0					
C208	IDENTITY NUMBER RANGE	С	0					
7402	Object identifier	M an35	М					
7402	Object identifier	C an35	0					
C208	IDENTITY NUMBER RANGE	С	0					
7402	Object identifier	M an35	Μ					
7402	Object identifier	C an35	0					

Segment Notes:

This segment is used to provide additional identification numbers relevant to the line item identified in the LIN segment and specific to the quantities reported in the QTY segment.

GS1 Serial Shipping Container Codes (SSCC) are provided in the GIN segment in the CPS segment group. DE C208: If multiple, non-consecutive identification numbers are provided, then each of them is placed in the first DE 7402 of C208. If a range of consecutive identification numbers is provided, then the first number in that range is placed alone in the first DE 7402 of C208, and the last number in that range is placed alone in the second DE 7402 for that particular C208.

Example:

GIN+BX+456:500'

This example defines a range of batch numbers from 456 to 500 inclusive.

### 5. Segments Layout

SG9	- C 9999999 - LIN-PIA-I	MD-ALI-SC	611		
SG11	- C 99999 - INV-QTY-	GIN-LOC-I	DTM-S	STS	S-SG12-SG13-SG14-SG15
LOC	- C 5 - Place/locat	ion identific	ation		
Function	n:				
To iden	tify a place or a location and/or relat	ed locations	•		
		EDIFACT	GS1	*	Description
3227	Location function code qualifier	M an3	Μ		<ul><li>14 = Location of goods</li><li>18 = Warehouse</li><li>19 = Factory/plant</li></ul>
C517	LOCATION IDENTIFICATION	С	Α	Ì	
3225	Location name code	C an25	Α	Ì	GLN - Format n13
1131	Code list identification code	C an17	0	İ	
3055	Code list responsible agency code	C an3	D		9 = GS1 DE 3055 must be used if DE 3225 is used and does not contain an UN/LOCODE.
3224	Location name	C an256	0		
C519	RELATED LOCATION ONE IDENTIFICATION	С	0		
3223	First related location name code	C an25	R		Specify the ultimate inventory location, e.g., a specific point within a factory. Global Location Number GLN - Format n13
1131	Code list identification code	C an17	0	Î	
3055	Code list responsible agency code	C an3	D		9 = GS1 DE 3055 must be used if DE 3223 is used and does not contain an UN/LOCODE.
3222	First related location name	C an70	0		
C553	RELATED LOCATION TWO IDENTIFICATION	С	0		
3233	Second related location name code	C an25	R		Global Location Number GLN - Format n13
1131	Code list identification code	C an17	0		
3055	Code list responsible agency code	C an3	D		9 = GS1 DE 3055 must be used if DE 3233 is used and does not contain an UN/LOCODE.
3232	Second related location name	C an70	0		
5479	Relation code	C an3	Ν	Ì	

Segment Notes:

This segment is used to identify the location of inventoried goods or the delivery location specific to the quantity reported in the QTY segment.

When identifying locations it is recommended to use Global Location Number GLN.

Example:

LOC+18+5412345000013::9'

### 5. Segments Layout

	- C 9999999 - LIN-PIA-	IMD-ALI-SC	611		
G11	- C 99999 - INV-QTY	GIN-LOC-I	DTM-	ST	S-SG12-SG13-SG14-SG15
DTM	- C 5 - Date/time	/period			
Functio	n:				
To spec	ify date, and/or time, or period.				
1		EDIFACT	GS1	*	Description
C507	DATE/TIME/PERIOD	М	М		
2005	Date or time or period function code qualifier	M an3	М		36 = Expiry date 94 = Production/manufacture date 194 = Start date/time 206 = End date/time 273 = Validity period 360 = Sell by date 361 = Best before date 363 = Total shelf life period 366 = Inventory report date 96E = Stock cover period (GS1 Temporary Code) 750 = Before date 751 = After date
2380	Date or time or period value	C an35	R		
2379	Date or time or period format code	C an3	R		102 = CCYYMMDD 203 = CCYYMMDDHHMM

In the extended Inventory Report this DTM segment may be used to indicate the inventory report date for the sub-quantity and location identified in the QTY and LOC segments respectively.

Example: DTM+94:20020601:102'

## 5. Segments Layout

SG9	number: 21 - C 9999999 - LIN-PIA	-IMD-ALL-SG	11		
SG11				сто	S-SG12-SG13-SG14-SG15
STS	- C 9999 - HVV-Q1	1-010-LOC-1	<b>/</b> 1111-1	51,	5-5012-5015-5014-5015
Function		• • • •			
To spec	ify the status of an object or service	-			
		EDIFACT	GS1	*	Description
C601	STATUS CATEGORY	C	0		
9015	Status category code	M an3	М		<ul> <li>6 = Activity code list (GS1 Temporary Code)</li> <li>7 = Status code list (GS1 Temporary Code)</li> </ul>
					2 = Order administration
1131	Code list identification code	C an17	Ν		
3055	Code list responsible agency code	C an3	D	*	$9 = \mathbf{GS1}$
C555	STATUS	С	0		
4405	Status description code	M an3	Μ		<ul> <li>14 = Process, completed</li> <li>21 = Delivery, completed</li> <li>27 = Despatch, completed</li> <li>117 = Washed</li> <li>118 = Unwashed</li> <li>20E = Direct deliver (GS1 Temporary Code)</li> <li>21E = Delivery through warehouse (GS1 Temporary Code)</li> <li>22E = Despatched urgent (GS1 Temporary Code)</li> <li>23E = Delivered cash on delivery (GS1 Temporary Code)</li> <li>76E = Not collected (GS1 Temporary Code)</li> <li>X38 = In use (GS1 Temporary Code)</li> <li>X40 = Available (GS1 Temporary Code)</li> <li>X41 = Not available (GS1 Temporary Code)</li> </ul>
1131	Code list identification code	C an17	Ν		
3055	Code list responsible agency code	C an3	D	*	$9 = \mathbf{GS1}$
4404	Status description	C an35	Ν		
C556	STATUS REASON	С	0		
9013	Status reason description code	M an3	М		<ul><li>69 = Undefined incident attributed to carrier</li><li>88 = Accident involving means of transport</li></ul>
1131	Code list identification code	C an17	Ν		
3055	Code list responsible agency code	C an3	D	*	$9 = \mathbf{GS1}$
9012	Status reason description	C an256	0		
C556	STATUS REASON	С	0		
9013	Status reason description code	M an3	М		
1131	Code list identification code	C an17	Ν		
3055	Code list responsible agency code	C an3	D	*	$9 = \mathbf{GS1}$
9012	Status reason description	C an256	0		

© Copyright GS1

### 5. Segments Layout

Segment number: 21

		EDIFACT	GS1	*	Description
C556	STATUS REASON	С	0		
9013	Status reason description code	M an3	М		
1131	Code list identification code	C an17	Ν		
3055	Code list responsible agency code	C an3	D	*	$9 = \mathbf{GS1}$
9012	Status reason description	C an256	0		
C556	STATUS REASON	С	0		
9013	Status reason description code	M an3	Μ		
1131	Code list identification code	C an17	Ν		
3055	Code list responsible agency code	C an3	D	*	$9 = \mathbf{GS1}$
9012	Status reason description	C an256	0		
C556	STATUS REASON	С	0		
9013	Status reason description code	M an3	М		
1131	Code list identification code	C an17	Ν		
3055	Code list responsible agency code	C an3	D	*	$9 = \mathbf{GS1}$
9012	Status reason description	C an256	0		

Segment Notes:

This segment is used to provide status information related to the current line item.

Example:

STS+2+64+29E::9'

The purchase order was cancelled because partial delivery is not allowed.

STS+2+64+27' The purchase order has been despatched.

Dependency Notes:

DE 3055: This data element is only used when GS1 code values are being used in data element 9015, 4405 or 9013.

DE 9012: This data element is not generally recommended because all text provided here will have to be manually processed.

## 5. Segments Layout

Segment 1			111		
SG9	- C 99999999 - LIN-PIA-			0	
SG11		-GIN-LOC-I	JIM-	51	S-SG12-SG13-SG14-SG15
SG12	- C 5 - NAD				
NAD	- M 1 - Name and	address			
Function					
-	ify the name/address and their relat ed by C080 thru 3207.	ed function, e	either	by	C082 only and/or unstructured by C058 or
		EDIFACT	GS1	*	Description
3035	Party function code qualifier	M an3	М	*	GO = Goods owner
C082	PARTY IDENTIFICATION DETAILS	С	A		
3039	Party identifier	M an35	М		For identification of parties it is recommended to use GLN - Format n13.
1131	Code list identification code	C an17	N		
3055	Code list responsible agency code	C an3	R	*	$9 = \mathbf{GS1}$
C058	NAME AND ADDRESS	С	0		This composite may only be used to fulfill the requirements of directive 2003/58/EC, article 4.
3124	Name and address description	Man35	Μ		
3124	Name and address description	C an35	0		
3124	Name and address description	C an35	0		
3124	Name and address description	C an35	0		
3124	Name and address description	C an35	0		
C080	PARTY NAME	С	D		
3036	Party name	M an35	М		Party Name in clear text.
3036	Party name	C an35	0		
3036	Party name	C an35	0		
3036	Party name	C an35	0		
3036	Party name	C an35	0		
3045	Party name format code	C an3	0		
C059	STREET	С	D		
3042	Street and number or post office box identifier	M an35	М		Building Name/Number and Street
3042	Street and number or post office box identifier	C an35	0		Name and/or P.O. Box
3042	Street and number or post office box identifier	C an35	0		
3042	Street and number or post office box identifier	C an35	0		
3164	City name	C an35	D		City/Town, clear text.
C819	COUNTRY SUB-ENTITY DETAILS	С	D		
3229	Country sub-entity name code	C an9	0		
1131	Code list identification code	C an17	0		

### 5. Segments Layout

#### Segment number: 22

		EDIFACT	GS1	*	Description
3055	Code list responsible agency code	C an3	0		
3228	Country sub-entity name	C an70	0		County/State, clear text.
3251	Postal identification code	C an17	D		Postal Code
3207	Country name code	C an3	D		ISO 3166 two alpha code

Segment Notes:

To specify the name/address and their related function, either by CO82 only and/or structured by CO80 thru 3207. This segment is used to identify the goods owner related to the current line item in case that not all line items are owned by the same party. If identified here, no goods owner must appear at the header level as the NAD segment in SG 12 should not be used to override the NAD segment in SG 2.

Example: NAD+GO+5412345000013::9'

Dependency Notes:

The following composites and data elements are only used when a coded name and address can not be used.

The affected composites and data elements are as follows: C080 - C059 - 3164 - C819 - 3251 - 3207

#### 5. Segments Layout

SG9	- C 99999999 - LIN-PL	A-IMD-ALI-SG	11		
SG11	- C 99999 - INV-Q7	TY-GIN-LOC-E	DTM-S	ST	S-SG12-SG13-SG14-SG15
SG13	- C 5 - PRI				
PRI	- M 1 - Price de	etails			
Functio	n:				
To spec	tify price information.				
		EDIFACT	GS1	*	Description
C509	PRICE INFORMATION	С	R		
5125	Price code qualifier	M an3	Μ		<ul> <li>AAB = Calculation gross</li> <li>AAE = Information price, excluding allowances or charges, including taxes</li> <li>AAF = Information price, excluding allowances or charges and taxes</li> </ul>
5118	Price amount	C n15	R		
5375	Price type code	C an3	0		CA = Catalogue CT = Contract
5387	Price specification code	C an3	0		RTP = Retail price SRP = Suggested retail price
5284	Unit price basis value	C n9	D		
6411	Measurement unit code	C an3	D		
5213	Sub-line item price change operation code	C an3	N		

Segment Notes:

The segment is used to specify the price information for the current line item.

Example: PRI+AAB:650:CA:RTP'

Dependency Notes:

Data elements 5284 and 6411 are used when a product is a variable quantity product, e.g. price per 200 kilos, or when the unit of measure for purchasing, delivery, and invoicing are different for a product, e.g. sugar is not a variable quantity product but ordered and delivered in packs, and invoiced in kilos or tonnes.

### 5. Segments Layout

SG9	- C 9999999 - LIN-PIA	-IMD-ALI-SC	511				
<b>SG11</b> - C 9999 - INV-QTY-GIN-LOC-DTM-STS-SG12-SG13-SG14-SG15							
SG14	- C 10 - RFF-DT	М					
RFF	- M 1 - Reference	1 - Reference					
Functio	n:						
To spec	ify a reference.						
		EDIFACT	GS1	*	Description		
C506	REFERENCE	М	Μ				
1153	Reference code qualifier	M an3	М		ALN = Physical inventory recount reference number		
					<b>CR</b> = Customer reference number		
					CT = Contract number		
					GRN = Goods reserve number (GS1 Temporary Code)		
1154	Reference identifier	C an70	R				
	Document line identifier	C an6	Ν				
1156			Ν				
1156 4000	Reference version identifier	C an35	IN				

This segment is used to identify any references specific to the current line item. References specified here override those given at heading level for the current line only when the same qualifier is used.

Example: RFF+CT:651899'

## 5. Segments Layout

Segment r	number: 25							
SG9	- C 99999999 - LIN-PIA-I	MD-ALI-SG	<b>5</b> 11					
SG11	- C 9999 - INV-QTY-	GIN-LOC-I	DTM-	ST	S-SG12-SG13-SG14-SG15			
SG14	- C 10 - RFF-DTM							
DTM	<b>rm</b> - C 1 - Date/time/period							
Function	1:							
To speci	fy date, and/or time, or period.							
		EDIFACT	GS1	*	Description			
C507	DATE/TIME/PERIOD	М	Μ					
2005	Date or time or period function code qualifier	Man3	М	*	171 = Reference date/time			
2380	Date or time or period value	C an35	R					
2379	Date or time or period format code	C an3	R		102 = CCYYMMDD 718 = CCYYMMDD-CCYYMMDD			
Segment	Notes:							
This seg	ment is used to specify dates and tir	nes associate	ed wit	h tl	he previous RFF segment.			
Example DTM+1	:: 71:20020925:102'							

## 5. Segments Layout

SG9	- C 99999999 - LIN-PIA	A-IMD-ALI-SG	<b>3</b> 11					
SG11	- C 99999 - INV-Q7	Y-GIN-LOC-I	DTM-	ST	S-SG12-SG13-SG14-SG15			
SG15	- C 99999 - CPS-SC	316						
CPS	- M 1 - Consign	ment packing s	ent packing sequence					
Functio	on:							
	ntify the sequence in which physic hical relationship between packing		resente	ed	in the consignment, and optionally to identify the			
		EDIFACT	GS1	*	Description			
7164	Hierarchical structure level identifier	M an35	М		Sequential numbering recommended. When not identifying different packaging hierarchical levels within the Inventory Report, it is recommended to use a default value of 1.			
7166	Hierarchical structure parent identifier	C an35	0					
7075	Packaging level code	C an3	Ν					
Segme	nt Notes:	•	•					
-		d description of	f the p	acl	kaging of the goods held in stock.			
Examp	le:							

### 5. Segments Layout

SG9	- C 9999999 - LIN-PIA	IMD-ALI-SC	311		
SG11	- C 99999 - INV-QT	Y-GIN-LOC-I	DTM-	ST	S-SG12-SG13-SG14-SG15
SG15	- C 99999 - CPS-SG1	6			
SG16	- C 99999 - PAC-SG	17			
PAC	- M 1 - Package				
Function	n:				
To desc	ribe the number and type of packa	ges/physical u	nits.	_	
		EDIFACT	GS1	*	Description
7224	Package quantity	C n8	0		
C531	PACKAGING DETAILS	С	0		
7075	Packaging level code	C an3	Ν		
7233	Packaging related description code	C an3	0		50 = Package barcoded EAN-13 or EAN-8 51 = Package barcoded ITF-14 52 = Package barcoded UCC or EAN-128
7073	Packaging terms and conditions code	C an3	0		<ul><li>1 = Packaging cost paid by supplier</li><li>2 = Packaging cost paid by recipient</li></ul>
C202	PACKAGE TYPE	С	R		
7065	Package type description code	C an17	Α		09 = Returnable pallet (GS1 Temporary Code) 201 = Pallet ISO 1 - 1/1 EURO Pallet (GS1 Temporary Code) PK = SL =
1131	Code list identification code	C an17	0		
3055	Code list responsible agency code	C an3	D	*	9 = GS1 This data element is only used when GS1 code values are used in data element 7065.
7064	Type of packages	C an35	0		
C402	PACKAGE TYPE IDENTIFICATION	С	N		
7077	Description format code	M an3			
7064	Type of packages	M an35			
7143	Item type identification code	C an3			
7064	Type of packages	C an35			
7143	Item type identification code	C an3			
C532	RETURNABLE PACKAGE DETAILS	С	D		This composite is only used where the packaging being described is returnable. This composite identifies who is responsible for the payment of its return.
8395	Returnable package freight payment responsibility code	C an3	0		1 = Paid by customer 3 = Paid by supplier
8393	Returnable package load contents code	C an3	N		

Segment Notes:

This segment is used to identify the type of packaging used for the current line item.

Example:

27

### 5. Segments Layout

Segment number: PAC+4++PK'

### 5. Segments Layout

SG9	- C 99999999 - LIN-PIA-			
SG11	-		DTM-S	TS-SG12-SG13-SG14-SG15
SG15	- C 99999 - CPS-SG1			
SG16	- C 99999 - PAC-SG1			
SG17	- C 9999 - PCI-DTM			
PCI	- M 1 - Package i	dentification		
Function				
To spec	ify markings and labels on individu	· ·		
		EDIFACT	GS1	* Description
4233	Marking instructions code	C an3	R	17 = Supplier's instructions 18 = Carrier's instructions 33E = Marked with serial shipping container code (GS1 Temporary Code)
C210	MARKS & LABELS	С	0	C210 is only used, if the following segments of the current segmentgroup do not cover the reference.
7102	Shipping marks description	M an35	Μ	
7102	Shipping marks description	C an35	0	
7102	Shipping marks description	C an35	0	
7102	Shipping marks description	C an35	0	
7102	Shipping marks description	C an35	0	
7102	Shipping marks description	C an35	0	
7102	Shipping marks description	C an35	0	
7102	Shipping marks description	C an35	0	
7102	Shipping marks description	C an35	0	
7102	Shipping marks description	C an35	0	
8275	Container or package contents indicator code	C an3	N	
C827	TYPE OF MARKING	С	Ν	
7511	Marking type code	Man3		
1131	Code list identification code	C an17		
3055	Code list responsible agency code	C an3		

Example: PCI+33E'

line item.

### 5. Segments Layout

Segment	number:	29					
SG9	- C	99999999 - LIN-PIA-	IMD-ALI-SC	511			
SG11	- C	9999 - INV-QTY	-GIN-LOC-I	DTM-	ST	S-SG12-SG13-SG14-SG15	
SG15	- C	9999 - CPS-SG10	5				
SG16	- C	9999 - PAC-SG1	7				
SG17	- C	9999 - PCI-DTM	-GIN				
DTM	- C 5 - Date/time/period						
Function:							
To spec	ify date, and	l/or time, or period.					
			EDIFACT	GS1	*	Description	
C507	DATE/TI	ME/PERIOD	М	Μ			
2005	Date or tir code quali	ne or period function fier	M an3	М		36 = Expiry date 94 = Production/manufacture date 194 = Start date/time 206 = End date/time 360 = Sell by date	

			<ul> <li>360 = Sell by date</li> <li>361 = Best before date</li> <li>363 = Total shelf life period</li> <li>366 = Inventory report date</li> </ul>
2380 Date or time or period value	C an35	R	
2379 Date or time or period format code	C an3	R	102 = CCYYMMDD 203 = CCYYMMDDHHMM 718 = CCYYMMDD-CCYYMMDD

Segment Notes:

This segment is used to specify any dates and/or times marked on the package.

Example: DTM+36:20020101:102'

#### 5. Segments Layout

Segment	number: 30							
SG9	- C 9999999 - LIN-PIA-IMD-ALI-SG11							
SG11	- C 9999 - INV-QTY-GIN-LOC-DTM-STS-SG12-SG13-SG14-SG15							
SG15	- C 99999 - CPS-SG16	i						
SG16	- C 99999 - PAC-SG17	7						
SG17	- C 9999 - PCI-DTM	GIN						
GIN	- C 99999 - Goods iden	ntity number						
Function	n:							
To give	specific identification numbers, eith	ner as single	numb	ers	or ranges.			
	EDIFACT GS1 * Description							
7405	Object identification code qualifier	M an3	М	*	BJ = Serial shipping container code			
C208	IDENTITY NUMBER RANGE	М	Μ					
7402	Object identifier	M an35	М					
7402	Object identifier	C an35	0					
C208	IDENTITY NUMBER RANGE	С	0					
7402	Object identifier	M an35	М	ĺ				
7402	Object identifier	C an35	0					
C208	IDENTITY NUMBER RANGE	С	0					
7402	Object identifier	M an35	М					
7402	Object identifier	C an35	0					
C208	IDENTITY NUMBER RANGE	С	0					
7402	Object identifier	M an35	М	İ				
7402	Object identifier	C an35	0	İ				
C208	IDENTITY NUMBER RANGE	С	0	Ì				
7402	Object identifier	M an35	М					
7402	Object identifier	C an35	0					
, 102		C 411.00	Ŭ	<u> </u>				

Segment Notes:

This segment is used to provide identification numbers relevant to one or more shipping containers or packaging units.

In EANCOM it is recommended to use the Serial Shipping Container Code for unique identification of individual transport packages (see page 2).

DE C208: If a sequential series of identity numbers is provided (e.g., from 1 up to and including 10) only one repetition of composite C208 is needed with the first repetition of 7402 specifying the smaller number (e.g., 1) and the second repetition the larger number (e.g., 10). If the identity numbers are not sequential and part of a series (e.g., 1, 3, and 10) then a separate C208 and DE 7402 must be used for each identity number.

Within internal applications users may provide a range of Serial Shipping Container Codes using one repetition of C208 (as described above) by transmitting a 17 digit SSCC and calculating the check digit within the application.

Example:

GIN+BJ+35412345000000106+35412345000000416' This example identifies two serial shipping container codes 354123450000000106 and 354123450000000416.

## 5. Segments Layout

Segment number: 31

UNT - M 1 - Message trailer							
Function:							
To end and check the completeness of a message.							
EDIFACT GS1 * Description							
0074	Number of segments in the message	M n6	М		The total number of segments in the message is detailed here.		
0062	Message reference number	M an14	М		The message reference numbered detailed here should equal the one specified in the UNH segment.		
Segment Notes: The UNT segment is a mandatory UN/EDIFACT segment. It must always be the last segment in the message.							

Example: UNT+36+ME000001'

#### Example 1 -

#### Simple Inventory Report message (one stock reporting location)

The following is an example of a simple Inventory Report message sent 1st March 2002 with reference number IVR21599. The message is sent from a stock location identified by GLN 5412345000013 to a head office identified by GLN 5410738100005.

The distribution centre informs the head office of stock levels as of 20th February 2002 for three different products. The stocks for two of the product stock quantities are sub-divided by best before date. The data in the following table is transmitted, except stock value.

GTIN	Actual Stock	Best Before Date	Gross Unit Price	Stock Value
5412345100102	55	2002/04/25	890	213,600
	185	2002/04/29		
5412345100560	12	2002/04/14	1450	162,400
	100	2002/04/19		
5412345100782	325	-	540	175,500

Message header
Inventory report number IVR21599
Message date 1 <sup>st</sup> March 2002
Inventory report date 20th April 2002
Inventory reporting party identified by GLN 5412345000013
VAT registration number
Corporate office identified with by GLN 5410738100005
VAT registration number
Line item number 1 product identified with GTIN 5412345100102
Book-keeping inventory balance
Actual stock quantity 55
Best before date 25th April 2002
Gross retail price 890 excluding allowances/charges
Book-keeping inventory balance
Actual stock 185
Best before date 29th April 2002
Gross retail price 890 excluding allowances/charges

LIN+2++5412345100560:SRV'	Line item number 2 product identified with GTIN 5412345100560
INV++++1	Book-keeping inventory balance
QTY+145:12'	Actual stock quantity 12
DTM+361:20020414:102'	Best before date 14th April 2002
PRI+AAB:1450:CA:RTP'	Gross retail price 1450 excluding allowances/charges
INV++++1	Book-keeping inventory balance
QTY+145:100'	Actual stock quantity 100
DTM+361:20020419:102'	Best before date 19th April 2002
PRI+AAB:1450:CA:RTP'	Gross retail price of 1450 excluding allowances/charges
LIN+3++5412345100782:SRV'	Line item number 3 product identified with GTIN 5412345100782
INV++++1	Book-keeping inventory balance
QTY+145:325'	Actual stock quantity 325
PRI+AAB:540:CA:RTP'	Gross retail price 540 excluding allowances/charges
UNT+31+ME000001'	Total number of segments in the message equals 31

#### Example 2 – Extended Inventory Report message (multiple locations)

The following is an example of an extended Inventory Report message sent 1<sup>st</sup> April 2002 with reference number INV0001. The message is sent from a buyer identified by GLN 5410738100005 to a manufacturer identified by GLN 5412345000013.

The buyer informs the manufacturer of inventory levels in three of his distribution centres for the product identified by GTIN 5412345123453, when the inventory count was taken. The three distribution centres are identified by GLNs and have the following actual stock counts:

5410738100012 – 42 Actual stock	
5410738100029 – 153 Actual stock	
5410738100036 – 98 Actual stock	
UNH+ME000001+INVRPT:D:01B:UN:EAN006'	Message header
BGM+35+INV0001+9'	Inventory report number INV0001
DTM+137:20020401:102'	Message date 1 <sup>st</sup> April 2002
NAD+BY+5410738100005::9'	Buyer identified by GLN 5410738100005
RFF+VA:544211'	Buyer VAT registration number
NAD+MF+5412345000013::9'	Manufacturer identified by GLN 5412345000013
RFF+VA:685311'	Manufacturer VAT registration number

LIN+1++5412345123453:SRV'	Line item number 1 product identified with GTIN 5412345123453			
INV++++1	Book-keeping inventory balance			
QTY+145:42'	Actual stock 42			
LOC+18+5410738100012::9'	Location of the goods, warehouse identified by GLN 5410738100012			
INV++++1	Book-keeping inventory balance			
QTY+145:153'	Actual stock 153			
LOC+18+5410738100029::9'	Location of the goods, warehouse identified by GLN 5410738100029			
INV++++1	Book-keeping inventory balance			
QTY+145:98'	Actual stock 98			
LOC+18+5410738100036::9'	Location of the goods, warehouse identified by GLN 5410738100036			
UNT+18+ME000001'	Total number of segments in the message equals 18			

#### Example 3 -

## Simple Inventory Report message (one stock reporting location) reporting stock levels on products and identification numbers of shipping containers

The following is an example of a simple Inventory Report message sent 1<sup>st</sup> February 2002 with reference number INVR21599. The message is sent from a distribution centre identified by GLN 5410738100050 to a head office identified by GLN 5410738100005.

The distribution centre informs the head office of the total stock levels for the products identified with the GTIN 5412345100102. The total stock for the product is divided into sub-quantities by shipping containers ready for despatch. Each shipping container is identified by an EAN.UCC Serial Shipping Container Code and information is given on the minimum durability date (best before date) for each shipping container. The data in the following table is transmitted.

GTIN	Total Stock	Sub- quantity	Serial Shipping Container Codes	Best Before Date
5412345100102	300	150	354123450000001011, 354123450000001028, 354123450000001035	2002/02/17
		100	354123450000004227 and 354123450000004296	2002/04/07
		50	35412345000006430	2002/05/24

UNH+ME000001+INVRPT:D:01B:UN:EAN006'

BGM+35+INVR21599+9'

Inventory report number INVR21599

Message header

#### 6. Examples DTM+137 :20020201 :102' Message date NAD+GY+5410738100050::9' Inventory reporting party identified by GLN 5410738100050 RFF+VA:685311' Inventory reporting party VAT registration number 685311 NAD+CO+5410738100005::9' Corporate office identified by GLN 5410738100005 RFF+VA:544211' Corporate office VAT registration number 544211 LIN+1++5412345100102:SRV' Line item number 1 product identified with GTIN 5412345100102 INV++++1 Book-keeping inventory balance QTY+145:150' Actual stock 150 CPS+1' Packing sequence number 1 PAC+3++201::9' 3 packages in an ISO pallet number 1 PCI+33E' Packages marked with EAN.UCC SSCC DTM+361:20020217:102' Best before date 17<sup>th</sup> February 2002 GIN+BJ+354123450000001011+354123450000 EAN.UCC SSCC's 354123450000001011. 001028+354123450000001035' 35412345000001028 and 354123450000001035 INV++++1 Book-keeping inventory balance QTY+145:100' Actual stock quantity 100 CPS+2' Packing sequence number 2 PAC+2++201::9' 2 packages in an ISO pallet number 1 PCI+33E' Marked with SSCC DTM+361:20020407:102' Best before date 7th April 2002 EAN.UCC SSCC's 354123450000004227 and GIN+BJ+354123450000004227+354123450000 004296' 354123450000004296

INV++++1Book-keeping inventory balanceQTY+145:50'Actual stock quantity 50CPS+3'Packing sequence number 3PAC+1++201::9'1 packages in an ISO pallet number 1PCI+33E'Marked with SSCCDTM+361:20020524:102'Best before date 24th May 2002GIN+BJ+35412345000006430'EAN.UCC SSCC number 35412345000006430

UNT+30+ME000001'

Note:

 The EDI interchange will include the UNB...UNZ segments and, if applicable, the UNG...UNE segments (see Part I, © Copyright GS1

 • 56
 • 56

Total number of segments in the message equals 30

section 5.7)