EANCOM[®] 2002 S3

DEBMUL

Multiple debit advice message

Edition 2016

1. Introduction	2
2. Message Structure Chart	
3. Branching Diagram	
4. Segments Description	15
5. Segments Layout	21
6. Example(s)	

1. Introduction

Status	
MESSAGE TYPE	: DEBMUL
REFERENCE DIRECTORY	: D.01B
EANCOM [®] SUBSET VERSION	: 003

Definition

A Multiple Debit Advice message is sent by an Account Servicing Financial Institution to the Account Owner or to a third party, which has agreed bilaterally in advance, that its account(s) has been or will be debited for specified amount(s) on the date(s) indicated, in settlement of the referenced business transaction(s).

Principles

A Multiple Debit Advice message may cover the financial settlement of one or more commercial trade transactions, such as invoices, credit notes, debit notes, etc.

Several debit accounts, value dates, entry dates and currencies may be specified.

Notes

This section should be read in conjunction with the Branching Diagram and the Segment Table which indicate mandatory, conditional and repeating requirements.

The following semantic principles which apply to the message are intended to facilitate a better understanding of the message:

The Multiple Debit Advice message is structured in three levels, A, B, and C.

- Level A contains data related to routing criteria for the whole message and is contained in the heading section, segment group 1 through 3, the CNT segment, group 28, and the UNT segment.
- Level B contains data from the debit side (one debit account, one currency, one execution date) and data which applies to all further details of C level(s) and is contained in segment group 4 through 9.
- Level C contains detailed data related to the transactions which make up the debit side and is contained in segment group 10 through 27.

The structure of the message is designed to allow several B levels, each B level being followed by its related C levels.

Using the message for simple, extended, or multiple transactions

The multiple debit advice message may be used by an ordering party's bank to transmit single, extended, or multiple debit advices to an ordering customer.

A **debit advice** is a message from a bank to its customer providing notification that funds have been debited from its account(s) and identifying the party receiving the associated credit.

1. Introduction

A simple debit advice always relates to **one debit from one ordering party's account** in favour of **one beneficiary**. To use the DEBMUL message as a simple debit advice the following data must be provided;

Data	Where
Ordering Customer Data / Beneficiary data	FII - Group 6 FII - Group 10 / NAD - Group 14
Credit Values	MOA - Group 4 (Total CREDIT value) MOA - Group 13 (Individual CREDIT transaction values)
Payment Order Number	RFF - Group 5 (CREDIT side) RFF - Group 11 (Individual CREDIT transactions)

An extended debit advice always relates to **many debits from one ordering party's account** in favour of **one beneficiary**. To use the DEBMUL message as an extended debit advice the following data must be provided;

Data	Where
Ordering Customer Data / Beneficiary data	FII - Group 6 FII - Group 10 / NAD - Group 14
Credit Values	MOA - Group 4 (Total CREDIT value) MOA - Group 13 (Individual CREDIT transaction values)
Payment Order Number	RFF - Group 5 (CREDIT side) RFF - Group 11 (Individual CREDIT transactions)

A multiple debit advice always relates to many debits from one ordering party's account in favour of one (or many) beneficiary(ies). The complete structure of the DEBMUL message may be transmitted in order to provide multiple debit advices.

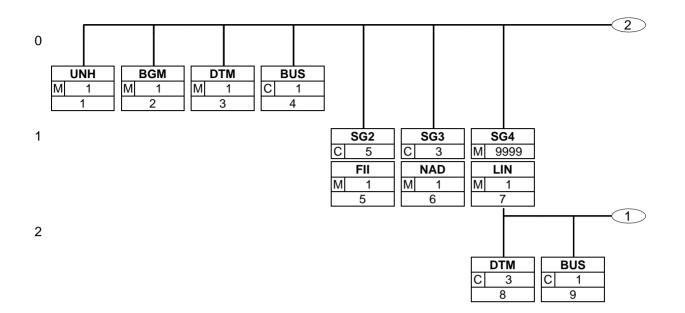
2. Message Structure Chart

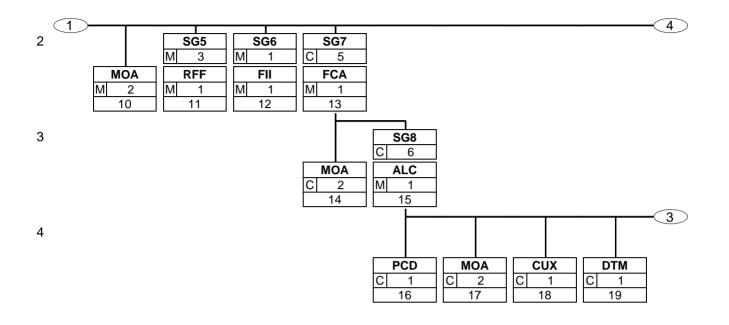
	<u>Multip</u>	le De	bit	Adv	ice Head	ng Section
	UNH		1	Μ	1	- Message header
	BGM		2	Μ	1	- Beginning of message
	DTM		3	Μ	1	- Date/time/period
	BUS		4	С	1	- Business function
	_SG2			С	5	- FII
	_FII		5	Μ	1	- Financial institution information
	_SG3		-	С	3	- NAD
	_NAD		6	M	1	- Name and address
			. L. 14		ian Datai	Continue Lovel D
						Section - Level B
	_SG4		_	М	9999	- LIN-DTM-BUS-MOA-SG5-SG6-SG7-SG10
	LIN		7	M	1	- Line item
	DTM		8	С	3	- Date/time/period
	BUS		9	С	1	- Business function
	MOA		10	Μ	2	- Monetary amount
<u></u>	_SG5			Μ	3	- RFF
	_RFF		11	Μ	1	- Reference
	_SG6			М	1	- FII
	_FII		12	М	1	 Financial institution information
	_SG7			С	5	- FCA-MOA-SG8
	FCA			М	1	 Financial charges allocation
	MOA		14		2	- Monetary amount
	_SG8			С	6	- ALC-PCD-MOA-CUX-DTM-SG9
	ALC			М	1	- Allowance or charge
	PCD		16		1	- Percentage details
	MOA		17		2	- Monetary amount
	CUX		18		1	- Currencies
	DTM		19		1	- Date/time/period
	_SG9			С	5	- TAX-MOA
	TAX			М	1	- Duty/tax/fee details
ļШ	_MOA		21	С	2	- Monetary amount
	Multip	le De	bit	Adv	ice Detai	Section - Level C
I	_SG10			С	99999	- SEQ-DTM-BUS-FII-SG11-SG12-SG13-SG14-SG15-SG16-SG17-SC
	SEQ		22	Μ	1	- Sequence details
	DTM		23	С	3	- Date/time/period
	BUS		24	С	1	- Business function
	FII		25	Μ	2	- Financial institution information
	_SG11			С	5	- RFF-DTM
	RFF		26	Μ	1	- Reference
	_DTM		27	С	1	- Date/time/period
	_SG12			С	1	- PAI
	_PAI		28	М	1	 Payment instructions
	_SG13			М	4	- MOA-DTM-RFF
	MOA			М	1	- Monetary amount
	DTM		30		2	- Date/time/period
└──	_RFF		31		1	- Reference
	_SG14			С	3	- NAD-CTA-COM
	NAD			М	1	- Name and address
	CTA		33		1	- Contact information
∥└──			34		5	- Communication contact
	_SG15		~-	С	3	- INP-FTX-DTM
				M	1	- Parties and instruction
	FTX		36		1	- Free text
∥∽	_DTM		37	C	2 10	- Date/time/period
	_SG16 GIS	Х	20	M		- GIS-MOA-LOC-NAD-RCS-FTX - General indicator
	MOA	^	38 39		1 1	
111	NUCA		39	U	I	- Monetary amount

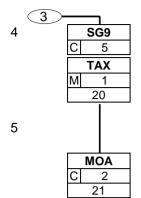
2. Message Structure Chart

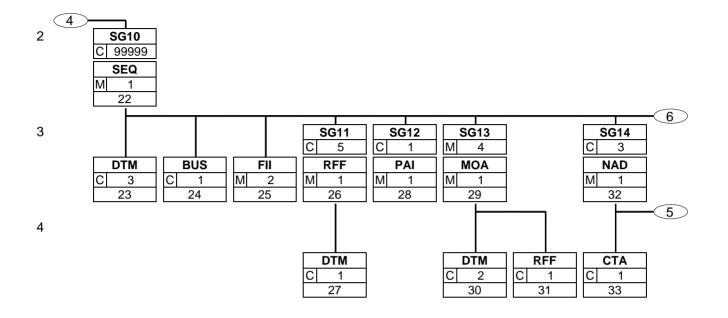
	LOC NAD RCS FTX SG17 FCA MOA SG18 ALC PCD MOA CUX DTM SG19		40 C 41 C 42 C 43 C 44 M 45 C 44 M 45 C 46 M 47 C 48 C 49 C 50 C C	2 1 10 5 1 20 1 1 2 1 1 5	 Place/location identification Name and address Requirements and conditions Free text FCA-MOA-SG18 Financial charges allocation Monetary amount ALC-PCD-MOA-CUX-DTM-SG19 Allowance or charge Percentage details Monetary amount Currencies Date/time/period TAX-MOA
	Ш_моа		52 C	2	 Duty/tax/fee details Monetary amount
	SG20		С	1	- PRC-FTX-SG21-SG27
	PRC		53 M	1	- Process identification
	FTX		54 C	5	- Free text
	SG21		С	9999	- DOC-MOA-RFF
	DOC		55 M	1	 Document/message details
	MOA		56 C	5	 Monetary amount
	L		57 C	5	- Reference
	SG27		С	1	- GIS-MOA
	GIS	Х	58 M	1	- General indicator
Ц	MOA		59 C	5	- Monetary amount
	Multip	le De	ebit Adv	ice Sum	mary Section
	CNT		60 C	5	- Control total
г	SG28		С	5	- AUT-DTM
	AUT		61 M	1	- Authentication result
L	DTM		62 C	1	 Date/time/period
	UNT		63 M	1	 Message trailer

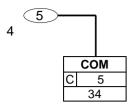
© Copyright GS1

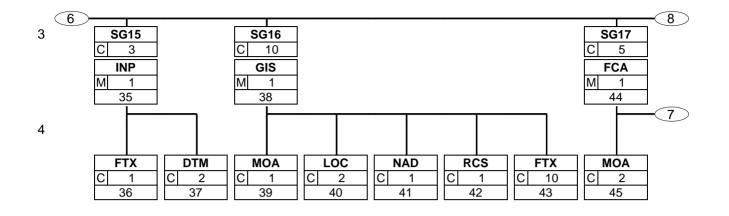


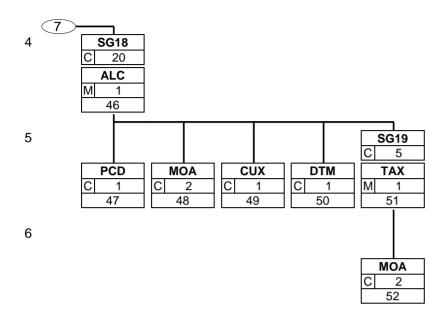


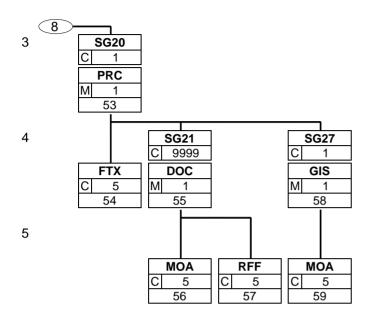


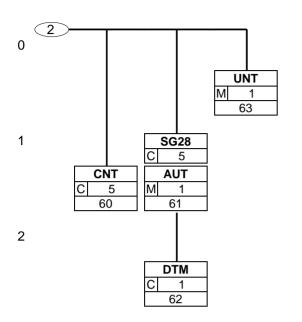












Multiple Debit Advice Heading Section

UNH -	- M	1	- Message header
			This segment is used to head, identify and specify a message.
BGM -	- M	1	- Beginning of message
			This segment is used to indicate the type and function of a message and to transmit the identifying number.
DTM -	- M	1	- Date/time/period
			This segment is used to specify the date on which the Multiple Debit Advice message was created.
BUS -	- C	1	- Business function
			This segment is used to indicate whether all of the payments contained in the message are Domestic, European, or International.
SG2 ·	- C	5	- FII
			A group of segments identifying the financial institutions involved in the multiple debit advice.
FII -	- M	1	- Financial institution information
			This segment is used to identify the financial institution sending the multiple debit advice.
SG3 -	- C	3	- NAD
			A group of segments identifying the name(s) and address(es) of non-financial parties involved in the transaction.
NAD -	- M	1	- Name and address
			This segment is used to identify the recipient of the multiple debit advice message.
Multip	le D	ebit Advice	e Detail Section - Level B
			e Detail Section - Level B - LIN-DTM-BUS-MOA-SG5-SG6-SG7-SG10
<u>Multip</u> SG4 -			- LIN-DTM-BUS-MOA-SG5-SG6-SG7-SG10 A group of segments containing information details which are relevant to all
SG4 -		9999	- LIN-DTM-BUS-MOA-SG5-SG6-SG7-SG10
SG4 -	- M	9999	- LIN-DTM-BUS-MOA-SG5-SG6-SG7-SG10 A group of segments containing information details which are relevant to all transactions specified.
SG4 -	- M - M	9999	 LIN-DTM-BUS-MOA-SG5-SG6-SG7-SG10 A group of segments containing information details which are relevant to all transactions specified. Line item This segment is used to identify a line within the multiple debit advice by means of a
SG4 -	- M - M	9999	 LIN-DTM-BUS-MOA-SG5-SG6-SG7-SG10 A group of segments containing information details which are relevant to all transactions specified. Line item This segment is used to identify a line within the multiple debit advice by means of a unique line number.
SG4 -	- M - M - C	9999 1 3	 LIN-DTM-BUS-MOA-SG5-SG6-SG7-SG10 A group of segments containing information details which are relevant to all transactions specified. Line item This segment is used to identify a line within the multiple debit advice by means of a unique line number. Date/time/period
SG4 -	- M - M - C	9999 1 3	 LIN-DTM-BUS-MOA-SG5-SG6-SG7-SG10 A group of segments containing information details which are relevant to all transactions specified. Line item This segment is used to identify a line within the multiple debit advice by means of a unique line number. Date/time/period This segment is used to specify the posting and value dates for the debit instruction.
SG4 -	- M - M - C	9999 1 3 1	 LIN-DTM-BUS-MOA-SG5-SG6-SG7-SG10 A group of segments containing information details which are relevant to all transactions specified. Line item This segment is used to identify a line within the multiple debit advice by means of a unique line number. Date/time/period This segment is used to specify the posting and value dates for the debit instruction. Business function This segment is used to identify the characteristics of the payment detailed in level
SG4 - LIN - DTM - BUS -	- M - M - C	9999 1 3 1	 LIN-DTM-BUS-MOA-SG5-SG6-SG7-SG10 A group of segments containing information details which are relevant to all transactions specified. Line item This segment is used to identify a line within the multiple debit advice by means of a unique line number. Date/time/period This segment is used to specify the posting and value dates for the debit instruction. Business function This segment is used to identify the characteristics of the payment detailed in level C of the message.
SG4 - LIN - DTM - BUS -	- M - M - C - C	9999 1 3 1 2	 LIN-DTM-BUS-MOA-SG5-SG6-SG7-SG10 A group of segments containing information details which are relevant to all transactions specified. Line item This segment is used to identify a line within the multiple debit advice by means of a unique line number. Date/time/period This segment is used to specify the posting and value dates for the debit instruction. Business function This segment is used to identify the characteristics of the payment detailed in level C of the message. Monetary amount This segment is used to specify the total debit amount, and/or information amount,
SG4 - LIN - DTM - BUS - MOA -	- M - M - C - C - M	9999 1 3 1 2 3	 LIN-DTM-BUS-MOA-SG5-SG6-SG7-SG10 A group of segments containing information details which are relevant to all transactions specified. Line item This segment is used to identify a line within the multiple debit advice by means of a unique line number. Date/time/period This segment is used to specify the posting and value dates for the debit instruction. Business function This segment is used to identify the characteristics of the payment detailed in level C of the message. Monetary amount This segment is used to specify the total debit amount, and/or information amount, and if necessary the relevant currency.
SG4 - LIN - DTM - BUS - MOA - SG5 -	- M - M - C - C - M	9999 1 3 1 2 3	 LIN-DTM-BUS-MOA-SG5-SG6-SG7-SG10 A group of segments containing information details which are relevant to all transactions specified. Line item This segment is used to identify a line within the multiple debit advice by means of a unique line number. Date/time/period This segment is used to specify the posting and value dates for the debit instruction. Business function This segment is used to identify the characteristics of the payment detailed in level C of the message. Monetary amount This segment is used to specify the total debit amount, and/or information amount, and if necessary the relevant currency. RFF A segment group containing references related to the payments
SG4 - LIN - DTM - BUS - MOA - SG5 -	- M - M - C - C - M - M	9999 1 3 1 2 3 1	 LIN-DTM-BUS-MOA-SG5-SG6-SG7-SG10 A group of segments containing information details which are relevant to all transactions specified. Line item This segment is used to identify a line within the multiple debit advice by means of a unique line number. Date/time/period This segment is used to specify the posting and value dates for the debit instruction. Business function This segment is used to identify the characteristics of the payment detailed in level C of the message. Monetary amount This segment is used to specify the total debit amount, and/or information amount, and if necessary the relevant currency. RFF A segment group containing references related to the payments Reference This segment is used to provide reference numbers related to the transactions

FII	- M	1	- Financial institution information
			This segment is used to identify the financial institution and account information related to the ordered bank for the debit instruction.
SG7	- C	5	- FCA-MOA-SG8
FCA	NA	1	A group of segments providing full details of all charges or allowances, and associated taxes, that apply to the total amount, together with information as to who bears the charges and to which account they have been directed. Where charges are subject to taxation this may also be specified.
FCA	- IVI	I	- Financial charges allocation
			This segment is used to identify the method for allocating charges and allowances, to a Beneficiary or Payee account. It may also identify an account where charges/ allowances should be directed when different to the primary account.
MOA	- C	2	- Monetary amount
			This segment is used to specify the value of any charges or allowances associated with the transaction.
SG8	- C	6	- ALC-PCD-MOA-CUX-DTM-SG9
			A group of segments providing a detailed breakdown of all charges (or allowances) and associated charges (or allowances).
ALC	- M	1	- Allowance or charge
			This segment is used to provide a breakdown of all allowances and charges associated with the transaction.
PCD	- C	1	- Percentage details
			This segment is used to specify the percentage to be used when calculating the allowance or charge.
MOA	- C	2	- Monetary amount
			This segment is used to specify the amount and if necessary the basis amount to be used when calculating the allowances or charges.
CUX	- C	1	- Currencies
			This segment is used to provide the exchange rate related to the allowances or charges.
DTM	- C	1	- Date/time/period
			This segment is used to specify the date on which a rate of exchange was quoted.
SG9	- C	5	- TAX-MOA
			A group of segments describing any taxes associated with charges and their amount.
TAX	- M	1	- Duty/tax/fee details
			This segment is used to specify any taxes associated with the allowances and charges.
MOA	- C	2	- Monetary amount
			This segment is used to indicate the tax or duty amount for the tax rates specified in the previous TAX segment.
			-

Multiple Debit Advice Detail Section - Level C

SG10 - C 99999	- SEQ-DTM-BUS-FII-SG11-SG12-SG13-SG14-SG15-SG16-SG17-SG20
	A segment group providing details regarding the individual transactions, such as dates, financial institutions, account numbers.

SEQ - M	1	- Sequence details
		This segment is used to identify the start of the specification of individual transactions (level C) by means of a sequence number within the current line number. The sequence number should be reset to one for each occurrence of a new line number (in LIN segment).
DTM - C	3	- Date/time/period
		This segment is used to specify dates relevant to the debit side of the transaction.
BUS - C	1	- Business function
		This segment is used to provide information related to the type of payment represented by the debit transaction and the underlying reason for payment.
FII - M	2	- Financial institution information
		This segment is used to identify the financial institution and account number of the beneficiary.
SG11 - C	5	- RFF-DTM
	4	A group of segments containing references of other messages and transactions, with relevant date(s)/time(s).
RFF - M	1	- Reference
	4	This segment is used to identify any references related to the debit advice.
DTM - C	1	- Date/time/period
		This segment is used to specify dates relevant to the references provided in the previous RFF segment.
SG12 - C	1	- PAI
		A group of segments specifying conditions, guarantees, method and channel of payment used.
PAI - M	1	- Payment instructions
		This segment is used to specify the method of payment and the payment channel to be used. It is recommended that this segment is only used if no previous agreements are in place between trading partners.
SG13 - M	4	- MOA-DTM-RFF
		A group of segments identifying the monetary amounts and, if necessary, the date for the amount of the transaction.
MOA - M	1	- Monetary amount
		This segment is used to specify the amount which has been credited to the beneficiary's account or an amount for information purposes.
DTM - C	2	- Date/time/period
		This segment is used to specify dates relevant to the preceding monetary amount or the following reference.
RFF - C	1	- Reference
		This segment is used to identify a transaction negotiated between the beneficiary (or payee) and the beneficiary's bank for use by the multiple debit advice message.
SG14 - C	3	- NAD-CTA-COM
NAD - M	1	A group of segments identifying the name and address of non-financial parties involved in the message, their function and their contacts. - Name and address
	I	This segment is used to identify the beneficiary(ies) of the transaction.
CTA - C	1	- Contact information
	I	This segment is used to provide contact details relevant for the party identified in the
		previous NAD segment.

COM - C	5 -	- Communication contact
		This segment is used to provide communications details relevant to the contact identified in the CTA segment.
SG15 - C	3 -	- INP-FTX-DTM
INP - M	1 -	A group of segments containing instructions relating to parties identified in the NAD and FII segments in Segment Group 2 and/or Segment Group 3. It specifies action taken or to be taken by the identified parties, and the date (and optionally time) by which such action was taken or needs to be taken.
		This segment is used to identify the party who must carry out an instruction from the ordering customer, and the party to whom the instruction is intended.
FTX - C	1 -	- Free text
		This segment is used to provide additional coded or free text instructions to those provided in the INP segment.
DTM - C	2 -	- Date/time/period
		This segment is used to specify the earliest and latest dates by which the instructions must be carried out.
SG16 - C	10 -	- GIS-MOA-LOC-NAD-RCS-FTX
		A group of segments providing information for subsequent use by regulatory authorities requiring statistical and other types of data. It also identifies the regulatory authority for which the information is intended followed by the information itself.
GIS - M	1 -	- General indicator
		This segment is used to indicate that the information contained in the following segments will be passed on to and processed by the central and regulatory party identified in the NAD segment.
MOA - C	1 -	- Monetary amount
		This segment is used to specify monetary amounts which must be reported to the regulatory party identified in the NAD segment.
LOC - C	2 -	- Place/location identification
		This segment is used to indicate any locations relevant to the regulatory party identified in the NAD segment.
NAD - C	1 -	- Name and address
		This segment is used to identify the central and regulatory authority specifying the regulatory information detailed in the GIS and FTX segments.
RCS - C	1 -	- Requirements and conditions
		This segment is used to indicate any requirements and conditions related to the transaction which is being reported to the regulatory authorities.
FTX - C	10 -	- Free text
		This segment is used to provide free or coded text information required by the regulatory authorities. The form and content of this segment is dependent upon the central bank or regulatory authority's requirements.
SG17 - C	5 -	- FCA-MOA-SG18
		A group of segments providing full details of all charges or allowances, and associated taxes, that apply to a particular transaction, together with information as to who bears the charges and to which account they have been directed. A total value of all charges plus allowances may be given for every account to which charges may be directed.

FCA - M	1	- Financial charges allocation
		This segment is used to identify the method for allocating charges and allowances, to a Beneficiary or Payee account. It may also identify an account where charges/ allowances should be directed when different to the primary account.
MOA - C	2	- Monetary amount
		This segment is used to specify the value of any charges or allowances associated with the transaction.
SG18 - C	20	- ALC-PCD-MOA-CUX-DTM-SG19
		A group of segments providing a detailed breakdown of all charges (or allowances) and associated charges (or allowances).
ALC - M	1	- Allowance or charge
		This segment is used to provide a breakdown of all allowances and charges associated with the transaction.
PCD - C	1	- Percentage details
		This segment is used to specify the percentage to be used when calculating the allowance or charge.
MOA - C	2	- Monetary amount
		This segment is used to specify the amount and if necessary the basis amount to be used when calculating the allowances or charges.
CUX - C	1	- Currencies
		This segment is used to provide the exchange rate related to the allowances or charges.
DTM - C	1	- Date/time/period
		This segment is used to specify the date on which a rate of exchange was quoted.
SG19 - C	5	- TAX-MOA
		A group of segments describing any taxes associated with charges and their amount.
TAX - M	1	- Duty/tax/fee details
		This segment is used to specify any taxes associated with the allowances and charges.
MOA - C	2	- Monetary amount
		This segment is used to indicate the tax or duty amount for the tax rates specified in the previous TAX segment.
SG20 - C	1	- PRC-FTX-SG21-SG27
		A group of segments containing the details of payment. The content of these segments is passed through the banking chain from the Ordering Customer to the Beneficiary.
PRC - M	1	- Process identification
		This segment is used to provide processing information related to the debit advice.
FTX - C	5	- Free text
		This segment is used to provide free or coded text information related to the processing of the payment.
SG21 - C	9999	- DOC-MOA-RFF
		A group of segments providing details of all documents, e.g. invoices, statements, despatch advices, etc., to which the Multiple Debit Advice refers. It includes information on the monetary amounts for each document and on any adjustments (with an indication of the reason for adjustments) and discounts.

DOC - M 1	- Document/message details
	This segment is used to provide details of the documents, e.g. a group of invoices, to which the multiple debit advice refers.
MOA - C 5	- Monetary amount
	This segment is used to specify monetary amounts related to the complete document identified in the previous DOC segment.
RFF - C 5	- Reference
	This segment is used to provide any additional references relevant to the currently identified DOC segment.
SG27 - C 1	- GIS-MOA
	A group of segments indicating the end of the details of payment and specifying hash total amounts for control purposes.
GIS - M 1	- General indicator
	This segment is used to indicate the end of the detail of payment.
MOA - C 5	- Monetary amount
	This segment is used to indicate the total amount for level C for control purposes. The figure detailed here is simply an accumulation of the values specified in all MOA segments in level C regardless of the qualifiers used in DE 5025.
Multiple Debit Advic	e Summary Section
CNT - C 5	- Control total
	This segment is used to provide application data for message control purposes.
SG28 - C 5	- AUT-DTM
AUT - M 1	A group of segments specifying the details of any authentication (validation) procedures applied to the DEBMUL message. - Authentication result
	This segment is used to provide details of any authentication procedures which have been applied to the multiple debit order. The use of this segment is, including any algorithms and calculation procedures, dependent on bilaterally agreed conditions between the message sender and receiver.
DTM - C 1	- Date/time/period
	This segment is used to provide details related to the date and where necessary, the time, of the authentification procedure.
UNT - M 1	- Message trailer
	The UNT segment is a mandatory UN/EDIFACT segment. It must always be the last segment in the message.

5. Segments Layout

This section describes each segment used in the EANCOM[®] Multiple Debit Advice message. The original EDIFACT segment layout is listed. The appropriate comments relevant to the EANCOM[®] subset are indicated.

Notes:

- 1. The segments are presented in the sequence in which they appear in the message. The segment or segment group tag is followed by the (M)andatory / (C)onditional indicator, the maximum number of occurrences and the segment description.
- 2. Reading from left to right, in column one, the data element tags and descriptions are shown, followed by in the second column the EDIFACT status (M or C), the field format, and the picture of the data elements. These first pieces of information constitute the original EDIFACT segment layout.

Following the EDIFACT information, EANCOM[®] specific information is provided in the third, fourth, and fifth columns. In the third column a status indicator for the use of (C)onditional EDIFACT data elements (see 2.1 through 2.3 below), in the fourth column the restricted indicator (see point 3 on the following page), and in the fifth column notes and code values used for specific data elements in the message.

- 2.1 (M)andatory data elements in EDIFACT segments retain their status in EANCOM®.
- 2.2 Additionally, there are five types of status for data elements with a (C)onditional EDIFACT status, whether for simple, component or composite data elements. These are listed below and can be identified when relevant by the following abbreviations:

- REQUIRED	R	Indicates that the entity is required and must be sent.
- ADVISED	Α	Indicates that the entity is advised or recommended.
- DEPENDENT	D	Indicates that the entity must be sent in certain conditions, as defined by the relevant explanatory note.
- OPTIONAL	ο	Indicates that the entity is optional and may be sent at the discretion of the user.
- NOT USED	Ν	Indicates that the entity is not used and should be omitted.

- 2.3 If a composite is flagged as **N**, **NOT USED**, all data elements within that composite will have blank status indicators assigned to them.
- 3. Status indicators detailed in the fourth column which directly relate to the code values detailed in the fifth **column** may have two values:

- RESTRICTED	*	A data element marked with an asterisk (*) in the fourth column indicates that the listed codes in column five are the only codes available for use with this data element, in this segment, in this message.
- OPEN		All data elements where coded representation of data is possible and a restricted set of code values is not indicated are open (no asterisk in fourth column). The available codes are listed in the EANCOM [®] Data Elements and Code Sets Directory. Code values

4. Different colours are used for the code values in the segment details: restricted codes are in red and open codes in blue.

or type of code to be used.

may be given as examples or there may be a note on the format

5. Segments Layout

Segment number: 1

Functio	n:				
To head	l, identify and specify a message.				
		EDIFACT	GS1	*	Description
0062	Message reference number	M an14	М		Sequence number of message in the interchange. DE 0062 in the UNT will have the same value. Sender generated.
S009	MESSAGE IDENTIFIER	М	Μ		
0065	Message type	Man6	М	*	DEBMUL = Multiple debit advice message
0052	Message version number	Man3	М	*	D = Draft version/UN/EDIFACT Directory
0054	Message release number	Man3	М	*	01B = Release 2001 - B
0051	Controlling agency	Man2	Μ	*	UN = UN/CEFACT
0057	Association assigned code	C an6	R	*	EAN003 = GS1 version control number (GS1 Permanent Code) Indicates that the message is the EANCOM version 003 of the UNSM Multiple Debit Advice.
0068	Common access reference	C an35	Ν		
S010	STATUS OF THE TRANSFER	С	N		
0070	Sequence of transfers	M n2			
0073	First and last transfer	C a1			

This segment is used to head, identify and specify a message.

DE's 0065, 0052, 0054 and 0051: Indicate that the message is a UNSM Multiple Debit Advice message based on the D.01B directory under control of the UN.

Example:

UNH+ME0000001+DEBMUL:D:01B:UN:EAN003'

5. Segments Layout

BGM		ng of message			
Function					
To indi	cate the type and function of a me	ssage and to tra	ansmi	t th	e identifying number.
		EDIFACT	GS1	*	Description
C002	DOCUMENT/MESSAGE NAME	С	R		
1001	Document name code	C an3	R	*	 338 = Items booked to a financial account report 141 = Advising items to be booked to a financial account Note 1: Code value '338' in data element 1001 is used to inform the ordering customer of the fact that the items contained in this message have been booked. Note 2: Code value '141' in data element 1001 is used to inform the ordering customer of items which will be booked according to dates provided in the B or C level (depending on national practices).
1131	Code list identification code	C an17	Ν		
3055	Code list responsible agency code	C an3	N		
1000	Document name	C an35	Ν		
C106	DOCUMENT/MESSAGE IDENTIFICATION	С	R		
1004	Document identifier	C an35	R		Multiple debit advice number assigned by the document sender. For global unique identification of documents Global Document Type Identifier (GDTI) is available.
1056	Version identifier	C an9	Ν	Ì	
1060	Revision identifier	C an6	Ν	Ì	
1225	Message function code	C an3	R	*	 7 = Duplicate 9 = Original 31 = Copy The message function, coded is a critical data element in this segment. It applies to all data indicated in the message. The following definitions apply for the restricted codes: 7 = Duplicate - A re-transmission involving the same parties, on the specific request of the receiver. 9 = Original - An original transmission of a Multiple Debit Advise Message.
4343	Response type code	C an3	N	İ	

This segment is used to indicate the type and function of a message and to transmit the identifying number.

Example: BGM+338+8544+9'

5. Segments Layout

DTM	DTM - M 1 - Date/time/period							
Function	n:							
To spec	ify date, and/or time, or period.							
EDIFACT GS1 * Description								
C507	DATE/TIME/PERIOD	М	Μ					
2005	Date or time or period function code qualifier	Man3	М	*	137 = Document/message date/time			
2380	Date or time or period value	C an35	R					
2379	Date or time or period format code	C an3	R		102 = CCYYMMDD			
Segmen	t Notes: gment is used to specify the date on							

DE 2005: Identification of the 'Document/message date/time' (code value 137) is mandatory in an EANCOM message.

Example: DTM+137:20020112:102'

5. Segments Layout

Segment number: 4

BUS Functio	- C 1 - Business								
				. f	- financial manage				
To provide information related to the processing and purpose of a financial message.									
		EDIFACT		*	Description				
C521	BUSINESS FUNCTION	C	N						
4027	Business function type code qualifier	M an3							
4025	Business function code	Man3							
1131	Code list identification code	C an17							
3055	Code list responsible agency code	C an3							
4022	Business description	C an70							
3279	Geographic area code	C an3	R	*	DO = Domestic IN = International YC4 = European (SWIFT Code)				
4487	Financial transaction type code	C an3	N						
C551	BANK OPERATION	С	Ν						
4383	Bank operation code	Man3							
1131	Code list identification code	C an17							
3055	Code list responsible agency code	C an3							
4463	Intra-company payment indicator code	C an3	N						

Segment Notes:

This segment is used to indicate whether all of the payments contained in the message are Domestic, European, or International.

Example: BUS++DO'

5. Segments Layout

5G2	- C 5 - FII				
FII	- M 1 - Financia	institution inf	format	ion	1
Function	n:				
To iden	tify an account and a related finan	cial institution			
		EDIFACT	GS1	*	Description
3035	Party function code qualifier	M an3	М	*	MS = Document/message issuer/sender
C078	ACCOUNT HOLDER IDENTIFICATION	С	N		
3194	Account holder identifier	C an35			
3192	Account holder name	C an35			
3192	Account holder name	C an35			
6345	Currency identification code	C an3			
C088	INSTITUTION IDENTIFICATION	C	R		
3433	Institution name code	C an11	Α		
1131	Code list identification code	C an17	0		25 = Bank identification
3055	Code list responsible agency code	C an3	D		5 = ISO (International Organization for Standardization)
3434	Institution branch identifier	C an17	0		
1131	Code list identification code	C an17	0		
3055	Code list responsible agency code	C an3	D		
3432	Institution name	C an70	0		
3436	Institution branch location name	C an70	0		
3207	Country name code	C an3	0		ISO 3166 two alpha code

Segment Notes:

This segment is used to identify the financial institution sending the multiple debit advice.

The preferred way to identify a bank and its branch is in machine readable format using data elements 3433 and 3434. When using C088 it is recommended that if data element 3433 is not used that 3432 be used, and that when data element 3434 is not used that data element 3436 be used.

Example: FII+MS++KREDBEBB:25:5'

5. Segments Layout

SG3	- C 3 - NAD				
NAD	- M 1 - Name and	d address			
Function	n:				
	ify the name/address and their rela ed by C080 thru 3207.	ted function,	either	by	C082 only and/or unstructured by C058 or
structure	ed by C080 unu 3207.	EDIFACT	GS1	*	Description
3035	Party function code qualifier	M an3	M	*	MR = Message recipient
C082	PARTY IDENTIFICATION	C	A		
0002	DETAILS	C	л		
3039	Party identifier	M an35	M		For identification of parties it is recommended to use GLN - Format n13.
1131	Code list identification code	C an17	0	ĺ	
3055	Code list responsible agency code	C an3	R	*	$9 = \mathbf{GS1}$
C058	NAME AND ADDRESS	С	0		This composite may only be used to fulfill the requirements of directive 2003/58/EC, article 4.
3124	Name and address description	M an35	M		
3124	Name and address description	C an35	0		
3124	Name and address description	C an35	0		
3124	Name and address description	C an35	0		
3124	Name and address description	C an35	0	1	
C080	PARTY NAME	С	D	1	
3036	Party name	M an35	Μ		Party name in clear text.
3036	Party name	C an35	0		
3036	Party name	C an35	0		
3036	Party name	C an35	0		
3036	Party name	C an35	0		
3045	Party name format code	C an3	0		
C059	STREET	С	D		
3042	Street and number or post office box identifier	M an35	M		Building Name/Number and Street Name
3042	Street and number or post office box identifier	C an35	0		
3042	Street and number or post office box identifier	C an35	0		
3042	Street and number or post office box identifier	C an35	0		
3164	City name	C an35	D		City/Town name, clear text
C819	COUNTRY SUB-ENTITY DETAILS	С	D		
3229	Country sub-entity name code	C an9	0		
1131	Code list identification code	C an17	0		
3055	Code list responsible agency code	C an3	0		

5. Segments Layout

Segment number: 6

		EDIFACT	GS1	*	Description	
3228	Country sub-entity name	C an70	0		County/State, clear text.	
3251	Postal identification code	C an17	D		Postal code	
3207 Country name code C an3 D ISO 3166 two alpha code						
Segment Notes: This segment is used to identify the recipient of the multiple debit advice message.						
Example NAD+N	е: /IR+5422331123459::9'					

Dependency Notes: The following composites and data elements are only used when a coded name and address can not be used. The affected composites and data elements are as follows; C080 - C059 - 3164 - C819 - 3251 - 3207

5. Segments Layout

SG4	- M 9999 - LIN-DTI	M-BUS-MOA	-SG5-	SG	66-SG7-SG10	
LIN	- M 1 - Line item					
Function	n:					
To iden	tify a line item and configuration.					
		EDIFACT	GS1	*	Description	
1082	Line item identifier	C an6	R		Application generated number of the count of the lines in the multiple debit advice.	
1229	Action request/notification description code	C an3	N			
C212	ITEM NUMBER IDENTIFICATION	С	N			
7140	Item identifier	C an35				
7143	Item type identification code	C an3				
1131	Code list identification code	C an17				
3055	Code list responsible agency code	C an3				
C829	SUB-LINE INFORMATION	С	Ν			
5495	Sub-line indicator code	C an3				
1082	Line item identifier	C an6				
1222	Configuration level number	C n2	N			
7083	Configuration operation code	C an3	N			

This segment is used to identify a line within the multiple debit advice by means of a unique line number. If Global Trade Item Numbers are available it is mandatory to use GTIN within the LIN segment.

Example: LIN+1'

5. Segments Layout

SG4 - M 9999 - LIN-DTM-BUS-MOA-SG5-SG6-SG7-SG10						
DTM	- C 3 - Date/time/	period				
Function	n:					
To spec	ify date, and/or time, or period.					
		EDIFACT	GS1	*	Description	
C507	DATE/TIME/PERIOD	М	Μ			
2005	Date or time or period function code qualifier	Man3	Μ	*	202 = Posting date 209 = Value date	
2380	Date or time or period value	C an35	R			
2379	Date or time or period format code	C an3	R		102 = CCYYMMDD	
This seg	t Notes: gment is used to specify the posting e: 209:20020112:102'	and value da	tes fo	r th	e debit instruction.	

5. Segments Layout

SG4	- M 9999 - LIN-DT	M-BUS-MOA	-SG5-	SG	6-SG7-SG10
BUS	- C 1 - Business	function			
Functio	n:				
To prov	vide information related to the pro-	cessing and pu	rpose	of	a financial message.
-		EDIFACT	GS1	*	Description
C521	BUSINESS FUNCTION	С	0		1
4027	Business function type code qualifier	Man3	М	*	1 = Underlying business function
4025	Business function code	M an3	М		COM = Commission COS = Costs GDS = Purchase and sale of goods INT = Interest NET = Netting PEN = Pension TAX = Tax payment AAN = Business expenses
1131	Code list identification code	C an17	0		î
3055	Code list responsible agency code	C an3	D		$9 = \mathbf{GS1}$
4022	Business description	C an70	0		
3279	Geographic area code	C an3	R	*	DO = Domestic IN = International YC4 = European (SWIFT Code)
4487	Financial transaction type code	C an3	0	*	 1 = Clean payment 4 = Documentary payment 5 = Irrevocable documentary credit 6 = Revocable documentary credit 7 = Irrevocable and transferable documentary credit 8 = Revocable and transferable documentary credit
C551	BANK OPERATION	С	Ν	ĺ	
4383	Bank operation code	Man3			
1131	Code list identification code	C an17			
3055	Code list responsible agency code	C an3			
4463	Intra-company payment indicator code	C an3	N		

Segment Notes:

This segment is used to identify the characteristics of the payment detailed in level C of the message. When this segment is not used the message defaults to a non-intra company clean payment national payment.

Example:

BUS+1:GDS+DO'

5. Segments Layout

SG4 - M 9999 - LIN-DTM-BUS-MOA-SG5-SG6-SG7-SG10							
MOA - M 2 - Monetary amount							
Functio	n:						
To spec	ify a monetary amount.						
		EDIFACT	GS1	*	Description		
C516	MONETARY AMOUNT	М	М				
5025	Monetary amount type code qualifier	M an3	М	*	60 = Final (posted) amount 349 = Pending amount to be booked on account (SWIFT Code) XB5 = Information amount (SWIFT Code)		
5004	Monetary amount	C n35	R				
6345	Currency identification code	C an3	0		ISO 4217 three alpha code		
6343	Currency type code qualifier	C an3	Ν				
4405	Status description code	C an3	0		4 = Final5 = Subject to final payment		
Sagman	t Notes:						

Example: MOA+349:50000'

5. Segments Layout

SG4 - M 9999 - LIN-DTM-BUS-MOA-SG5-SG6-SG7-SG10						
SG5 - M 3 - RFF						
RFF	- M 1 - Reference	2				
Function	n:					
To spec	ify a reference.					
		EDIFACT	GS1	*	Description	
C506	REFERENCE	М	М			
1153	Reference code qualifier	Man3	М		ACK = Bank reference The code value 'ACK' is generated by the ordering customer's bank to identify the debit entry.	
1154	Reference identifier	C an70	R			
1156	Document line identifier	C an6	Ν			
4000	Reference version identifier	C an35	Ν			
1060	Revision identifier	C an6	Ν			
This seg	-	numbers relate	ed to	the	transactions contained in the message.	

5. Segments Layout

SG4	- M 9999 - LIN-DTM-BUS-MOA-SG5-SG6-SG7-SG10							
SG6	- M 1 - FII							
FII	- M 1 - Financial institution information							
Function	n:							
To iden	tify an account and a related finan	cial institution	•					
		EDIFACT	GS1	*	Description			
3035	Party function code qualifier	M an3	Μ	*	OR = Ordered bank			
C078	ACCOUNT HOLDER IDENTIFICATION	C	R					
3194	Account holder identifier	C an35	R		Account number being debited.			
3192	Account holder name	C an35	0					
3192	Account holder name	C an35	0					
6345	Currency identification code	C an3	0		ISO 4217 three alpha			
C088	INSTITUTION IDENTIFICATION	C	D		In some countries it is possible to identify within the account number the institution name and branch. Where this is possible the composite C088 will not be required. For international transactions it is recommended that the need for composite C088 should be checked before sending the message.			
3433	Institution name code	C an11	0					
1131	Code list identification code	C an17	0		25 = Bank identification			
3055	Code list responsible agency code	C an3	D		5 = ISO (International Organization for Standardization)			
3434	Institution branch identifier	C an17	0					
1131	Code list identification code	C an17	0					
3055	Code list responsible agency code	C an3	D					
3432	Institution name	C an70	0					
3436	Institution branch location name	C an70	0					
3207	Country name code	C an3	0		ISO 3166 two alpha code			

Segment Notes:

This segment is used to identify the financial institution and account information related to the ordered bank for the debit instruction.

The preferred way to identify a bank and its branch is in machine readable format using data elements 3433 and 3434. When using C088 it is recommended that if data element 3433 is not used that 3432 be used, and that when data element 3434 is not used that data element 3436 be used.

Example:

FII+OR+994-3277711:N GEISS+KREDBEBB:25:5'

5. Segments Layout

SG4	- M 9999 - LIN-DTM-BUS-MOA-SG5-SG6-SG7-SG10							
SG7	- C 5 - FCA-MOA-SG8							
FCA	- M 1 - Financial charges allocation							
Functio	n:							
Descrip	tion of allocation of charges.							
		EDIFACT	GS1	*	Description			
4471	Settlement means code	M an3	М	*	 13 = All charges borne by payee 14 = Each pay own cost 15 = All charges borne by payor 			
C878	CHARGE/ALLOWANCE ACCOUNT	С	0					
3434	Institution branch identifier	M an17	М					
1131	Code list identification code	C an17	0		25 = Bank identification 154 = Bank branch sorting identification			
3055	Code list responsible agency code	C an3	D		5 = ISO (International Organization for Standardization)			
3194	Account holder identifier	C an35	0		If this data element is not used the primary account (i.e. the ordered bank account) specified in the FII segment should be used.			
6345	Currency identification code	C an3	0		ISO 4217 three alpha			

This segment is used to identify the method for allocating charges and allowances, to a Beneficiary or Payee account. It may also identify an account where charges/allowances should be directed when different to the primary account.

Example: FCA+15+DRESDEFF666:25:5'

5. Segments Layout

SG4	- M 9999 - LIN-DTM-BUS-MOA-SG5-SG6-SG7-SG10						
SG7	- C 5 - FCA-MOA-SG8						
MOA	IOA - C 2 - Monetary amount						
Function	n:						
To spec	ify a monetary amount.						
		EDIFACT	GS1	*	Description		
C516	MONETARY AMOUNT	М	М				
5025	Monetary amount type code qualifier	M an3	Μ		259 = Total charges 260 = Total allowances		
5004	Monetary amount	C n35	R				
6345	Currency identification code	C an3	0		ISO 4217 three alpha code		
6343	Currency type code qualifier	C an3	Ν				
4405	Status description code	C an3	Ν				
Segmen	t Notes:	•					
•		forwaharaa	or all	0.11	repress associated with the transaction		
This seg	gment is used to specify the value of	f any charges	or all	ow	rances associated with the transaction.		
Exampl	e:						
MOA+2	259:150'						

5. Segments Layout

SG4	- M 9999 - LIN-DTM	M-BUS-MOA	-SG5-	SG	66-SG7-SG10		
SG7	- C 5 - FCA-MO	A-SG8					
SG8	- C 6 - ALC-PCD-MOA-CUX-DTM-SG9						
ALC	- M 1 - Allowanc	e or charge					
Function	n:						
To iden	tify allowance or charge details.						
		EDIFACT	GS1	*	Description		
5463	Allowance or charge code qualifier	M an3	М		A = Allowance $C = Charge$		
C552	ALLOWANCE/CHARGE INFORMATION	С	0				
1230	Allowance or charge identifier	C an35	D		If code '69' is used in DE 5189, the agreement number must be specified in DE 1230.		
5189	Allowance or charge identification code	C an3	0		 1 = Handling commission 13 = Domicilation commission 30 = Bank charges 69 = Charge for a customer specific finish 		
4471	Settlement means code	C an3	Ν				
1227	Calculation sequence code	C an3	D		If the allowance or charge is not to be applied against a fixed price then the calculation sequence indicator must be included.		
C214	SPECIAL SERVICES IDENTIFICATION	С	0				
7161	Special service description code	C an3	A				
1131	Code list identification code	C an17	0				
3055	Code list responsible agency code	C an3	D				
7160	Special service description	C an35	0				
7160	Special service description	C an35	0	Ì			

This segment is used to provide a breakdown of all allowances and charges associated with the transaction.

Example: ALC+C+:1'

Segment	number: 16				
SG4	- M 9999 - LIN-I	TM-BUS-MOA	-SG5-	SG	6-SG7-SG10
SG7	- C 5 - FCA-	MOA-SG8			
SG8	- C 6 - ALC-	PCD-MOA-CUX	-DTN	1-S	G9
PCD	- C 1 - Percer	ntage details			
Function	n:				
To spec	ify percentage information.				
		EDIFACT	GS1	*	Description
C501	PERCENTAGE DETAILS	М	Μ		
5245	Percentage type code qualifie	r Man3	Μ		3 = Allowance or charge
5482	Percentage	C n10	R		
5249	Percentage basis identificatio code	n C an3	0		
1131	Code list identification code	C an17	0		
3055	Code list responsible agency code	C an3	D		
4405	Status description code	C an3	N		
Segmen	t Notes:	· · · · · · · · · · · · · · · · · · ·			
•		centage to be use	d whe	en c	alculating the allowance or charge.
Example PCD+3:					

5. Segments Layout

SG4	- M 9999 - LIN-DTM-BUS-MOA-SG5-SG6-SG7-SG10							
SG7	- C 5	- FCA-MO	A-SG8					
SG8	- C 6	- ALC-PCE	D-MOA-CUX	-DTM	1-S	G9		
MOA	- C 2	- Monetary	amount					
Function	n:							
To spec	ify a monetary amount.							
			EDIFACT	GS1	*	Description		
C516	MONETARY AMOU	JNT	М	Μ				
5025	Monetary amount typ qualifier	e code	Man3	М		8 = Allowance or charge amount 25 = Charge/allowance basis		
5004	Monetary amount		C n35	R				
6345	Currency identification	on code	C an3	0				
6343	Currency type code q	ualifier	C an3	Ν				
4405	Status description coo	le	C an3	Ν				

Example: MOA+8:1400'

5. Segments Layout

SG4	- M 9999 - LIN-DTM	A-BUS-MOA	-SG5-	SG	G6-SG7-SG10			
SG7	- C 5 - FCA-MOA-SG8							
SG8	- C 6 - ALC-PCD-MOA-CUX-DTM-SG9							
CUX	- C 1 - Currencie	es						
Functio	n:							
To spec	ify currencies used in the transaction	on and relevar	nt deta	ails	for the rate of exchange.			
		EDIFACT	GS1	*	Description			
C504	CURRENCY DETAILS	С	R					
6347	Currency usage code qualifier	Man3	Μ	*	2 = Reference currency			
6345	Currency identification code	C an3	R		ISO 4217 three alpha			
6343	Currency type code qualifier	C an3	R	*	11 = Payment currency			
6348	Currency rate value	C n4	D	ĺ				
C504	CURRENCY DETAILS	С	D		The second occurrence of this composite is only used if a target currency is being specified.			
6347	Currency usage code qualifier	Man3	Μ	*	3 = Target currency			
6345	Currency identification code	C an3	R		ISO 4217 three alpha			
6343	Currency type code qualifier	C an3	R	*	4 = Invoicing currency 17 = Charge calculation currency			
6348	Currency rate value	C n4	D					
5402	Currency exchange rate	C n12	D		The rate of exchange which applies to the currency. The rate of exchange is only used if a target currency has been identified in the second occurrence of C504.			
6341	Exchange rate currency market identifier	C an3	N					

Segment Notes:

This segment is used to provide the exchange rate related to the allowances or charges.

The CUX segment is mandatory for international exchanges.

When specifying Reference and Target Currencies for international trade, one occurrence of CUX is all that is required. The reference currency is identified in the first occurrence of composite C504, with the target currency specified in the second occurrence of C504. The rate of exchange between the two is detailed in DE 5402. The general rule for calculating rate of exchange is as follows; Reference Currency multiplied by Rate = Target Currency.

Example:

CUX+2:EUR:11+3:USD:4+0.90243'

For an international transaction, the payment currency is identified as being Euro with the Invoicing currency as US Dollar. The rate of exchange between the two is 0.90243 Euro to 1 US Dollar.

Dependency Notes:

6348: This data element are only used when a rate of exchange is provided in data element 5402. When a rate of exchange is provided then at least one currency rate base must be specified.

5. Segments Layout

G4	- M 9999 - LIN-DT	M-BUS-MOA	-SG5-	SG	6-SG7-SG10		
5G7	- C 5 - FCA-MO	DA-SG8					
SG8	6 - C 6 - ALC-PCD-MOA-CUX-DTM-SG9						
DTM	- C 1 - Date/tim	e/period					
Functio		1					
To spec	ify date, and/or time, or period.						
10 spec	ity dute, and/or time, or period.	EDIFACT	GS1	*	Description		
C507	DATE/TIME/PERIOD	M	M				
2005	Date or time or period function code qualifier	M an3	М	*	134 = Rate of exchange date/time 211 = $360/30$ 212 = $360/28-31$ 213 = $365-6/30$ 214 = $365-6/28-31$ 215 = $365/28-31$ 216 = $365/30$ 273 = Validity period Code 211 - Calculation is based on year of 360 days, month of 30 days. Code 212 - Calculation is based on year of 360 days, month of 28-31 days. Code 213 - Calculation is based on year of 365-6 days, month of 30 days. Code 214 - Calculation is based on year of 365-6 days, month of 28-31 days. Code 215 - Calculation is based on year of 365 days, month of 28-31 days. Code 216 - Calculation is based on year of 365 days, month of 28-31 days.		
2380	Date or time or period value	C an35	R				
2379	Date or time or period format code	C an3	R		102 = CCYYMMDD 107 = DDD 718 = CCYYMMDD-CCYYMMDD		

This segment is used to specify the date on which a rate of exchange was quoted.

Example: DTM+134:19950601:102'

5. Segments Layout

SG4	- M 9999 - LIN-DTM	I-BUS-MOA	-SG5-S	G6-SG7-SG10					
SG7	- C 5 - FCA-MO	A-SG8							
SG8	- C 6 - ALC-PCD-MOA-CUX-DTM-SG9								
SG9	- C 5 - TAX-MOA								
TAX	- M 1 - Duty/tax/	fee details							
Functio	n:								
To spec	cify relevant duty/tax/fee information	on.							
		EDIFACT	GS1 *	Description					
5283	Duty or tax or fee function code qualifier	M an3	М	5 = Customs duty 6 = Fee 7 = Tax					
C241	DUTY/TAX/FEE TYPE	С	D						
5153	Duty or tax or fee type name code	C an3	0	GST = Goods and services tax OTH = Other taxes VAT = Value added tax					
1131	Code list identification code	C an17	0						
3055	Code list responsible agency code	C an3	D						
5152	Duty or tax or fee type name	C an35	0						
C533	DUTY/TAX/FEE ACCOUNT DETAIL	C	0						
5289	Duty or tax or fee account code	M an6	М						
1131	Code list identification code	C an17	0						
3055	Code list responsible agency code	C an3	D						
5286	Duty or tax or fee assessment basis value	C an15	0						
C243	DUTY/TAX/FEE DETAIL	С	Α						
5279	Duty or tax or fee rate code	C an7	0						
1131	Code list identification code	C an17	0						
3055	Code list responsible agency code	C an3	D						
5278	Duty or tax or fee rate	C an17	R	The actual rate of tax/duty.					
5273	Duty or tax or fee rate basis code	C an12	0						
1131	Code list identification code	C an17	0						
3055	Code list responsible agency code	C an3	D						
5305	Duty or tax or fee category code	C an3	D	A = Mixed tax rate $E = Exempt from tax$ $S = Standard rate$					
3446	Party tax identifier	C an20	0						
1227	Calculation sequence code	C an3	Ν						

This segment is used to specify any taxes associated with the allowances and charges.

5. Segments Layout

Segment number: 20

Example: TAX+7+VAT+++:::18.5+S'

Dependency Notes: DE C241 and 5305: Tax types and categories will vary from country to country. They should be defined by national guidelines.

5. Segments Layout

Segment nur	mber: 21	
SG4	- M	9999 - LIN-DTM-BUS-MOA-SG5-SG6-SG7-SG10
SG7	- C	5 - FCA-MOA-SG8
SG8	- C	6 - ALC-PCD-MOA-CUX-DTM-SG9
SG9	- C	5 - TAX-MOA
MOA	- C	2 - Monetary amount
Function:		
To specify	a monetary	amount.

		EDIFACT	GS1	*	Description
C516	MONETARY AMOUNT	М	Μ		
5025	Monetary amount type code qualifier	M an3	М		55 = Duty amount 56 = Duty/tax/fee basis amount 161 = Duty, tax or fee amount
5004	Monetary amount	C n35	R		
6345	Currency identification code	C an3	0		
6343	Currency type code qualifier	C an3	Ν		
4405	Status description code	C an3	Ν		

Segment Notes:

This segment is used to indicate the tax or duty amount for the tax rates specified in the previous TAX segment.

Example:

MOA+55:6500'

5. Segments Layout

SG4	- M 9999 - LIN-DTM-BUS-MOA-SG5-SG6-SG7-SG10							
SG10	- C 999999 - SEQ-DTM-BUS-FII-SG11-SG12-SG13-SG14-SG15-SG16-SG17-SG20							
SEQ	- M 1 - Sequence details							
Function	n:							
To prov	vide details relating to the sequence							
		EDIFACT	GS1	*	Description			
1229	Action request/notification description code	C an3	N					
C286	SEQUENCE INFORMATION	С	R					
1050	Sequence position identifier	M an10	М					
1159	Sequence identifier source code	C an3	N					
1131	Code list identification code	C an17	Ν					
3055	Code list responsible agency code	C an3	N					
Segmen	t Notes:	4						
This seg	gment is used to identify the start of	mber. The s			ndividual transactions (level C) by means of a number should be reset to one for each			
Exampl								

SEQ++1'

SG4	- M 9999 - LIN-DTM-BUS-MOA-SG5-SG6-SG7-SG10							
SG10	- C 999999 - SEQ-DTM	I-BUS-FII-S	G11-S	SG	12-SG13-SG14-SG15-SG16-SG17-SG20			
DTM	- C 3 - Date/time/	/period						
Function	n:							
To spec	ify date, and/or time, or period.							
		EDIFACT	GS1	*	Description			
C507	DATE/TIME/PERIOD	М	М					
2005	Date or time or period function code qualifier	Man3	М	*	193 = Execution date 202 = Posting date 209 = Value date			
2380	Date or time or period value	C an35	R					
2379	Date or time or period format code	C an3	R		102 = CCYYMMDD			
Segmen	t Notes:			-				
-	gment is used to specify dates releva	ant to the deb	it side	e of	the transaction.			
Example DTM+2	e: 202:20020115:102'							

5. Segments Layout

SG4	- M 9999 - LIN-DT	M-BUS-MOA	-SG5-	SG	66-SG7-SG10
SG10	- C 999999 - SEQ-DT	M-BUS-FII-S	G11-S	SGI	12-SG13-SG14-SG15-SG16-SG17-SG20
BUS	- C 1 - Business	function			
Functio	n:				
To prov	vide information related to the pro-	cessing and pu	rpose	of	a financial message.
		EDIFACT	GS1	*	Description
C521	BUSINESS FUNCTION	С	0		
4027	Business function type code qualifier	Man3	М	*	1 = Underlying business function
4025	Business function code	M an3	М		COM = Commission COS = Costs GDS = Purchase and sale of goods INT = Interest TAX = Tax payment
1131	Code list identification code	C an17	0		
3055	Code list responsible agency code	C an3	D		
4022	Business description	C an70	Ν		
3279	Geographic area code	C an3	R	*	DO = Domestic IN = International YC4 = European (SWIFT Code)
4487	Financial transaction type code	C an3	0	*	 1 = Clean payment 4 = Documentary payment 5 = Irrevocable documentary credit 6 = Revocable documentary credit 7 = Irrevocable and transferable documentary credit 8 = Revocable and transferable documentary credit
C551	BANK OPERATION	С	Ν		
4383	Bank operation code	Man3			
1131	Code list identification code	C an17			
3055	Code list responsible agency code	C an3			
4463	Intra-company payment indicator code	C an3	N		

This segment is used to provide information related to the type of payment represented by the debit transaction and the underlying reason for payment.

Example: BUS+1:GDS+IN+1'

5. Segments Layout

SG4	- M 9999 - LIN-DT	M-BUS-MOA	-SG5-	SG	6-SG7-SG10
SG10	- C 999999 - SEQ-DT	M-BUS-FII-S	G11-S	SG	12-SG13-SG14-SG15-SG16-SG17-SG20
FII	- M 2 - Financia	l institution inf	format	tior	1
Function	n:				
To iden	tify an account and a related finan	cial institution	•		
		EDIFACT	GS1	*	Description
3035	Party function code qualifier	M an3	М	*	BF = Beneficiary's bank BQ = Cheque drawn bank I1 = Intermediary bank 1
C078	ACCOUNT HOLDER IDENTIFICATION	С	D		When payment is being made by cheque the account details for the beneficiary are not required.
3194	Account holder identifier	C an35	R		Beneficiary account number.
3192	Account holder name	C an35	0		
3192	Account holder name	C an35	0		
6345	Currency identification code	C an3	0		ISO 4217 three alpha
C088	INSTITUTION IDENTIFICATION	C	D		In some countries it is possible to identify within the account number the institution name and branch. Where this is possible the composite C088 will not be required. For international transactions it is recommended that the need for composite C088 should be checked before sending the message. When using C088 it is recommended that if data element 3433 is not used that 3432 be used, and that when data element 3434 is not used that data element 3436 be used.
3433	Institution name code	C an11	A		
1131	Code list identification code	C an17	0		25 = Bank identification
3055	Code list responsible agency code	C an3	D		5 = ISO (International Organization for Standardization)
3434	Institution branch identifier	C an17	0		
1131	Code list identification code	C an17	0		
3055	Code list responsible agency code	C an3	D		
3432	Institution name	C an70	0		
3436	Institution branch location name	C an70	0		
3207	Country name code	C an3	0		ISO 3166 two alpha code

Segment Notes:

This segment is used to identify the financial institution and account number of the beneficiary.

Example:

FII+BF+994-3277711:N GEISS+KREDBEBB:25:5'

999 - SEQ-DT 5 - RFF-DT 1 - Referenc	ГМ		G12-SG13-SG14-SG15-SG16-SG17-SG20 * Description AEK = Payment order number AIK = Bank's individual transaction reference number CR = Customer reference number The code value 'AEK' is used by the ordering customer to uniquely identify each level B of the ordering message (Payment Order). The value put in
1 - Reference	EDIFACT M	Μ	AEK = Payment order number AIK = Bank's individual transaction reference number CR = Customer reference number The code value 'AEK' is used by the ordering customer to uniquely identify each level B of the
	EDIFACT M	Μ	AEK = Payment order number AIK = Bank's individual transaction reference number CR = Customer reference number The code value 'AEK' is used by the ordering customer to uniquely identify each level B of the
Jualifier	М	Μ	AEK = Payment order number AIK = Bank's individual transaction reference number CR = Customer reference number The code value 'AEK' is used by the ordering customer to uniquely identify each level B of the
jualifier	М	Μ	AEK = Payment order number AIK = Bank's individual transaction reference number CR = Customer reference number The code value 'AEK' is used by the ordering customer to uniquely identify each level B of the
qualifier	М	Μ	AEK = Payment order number AIK = Bank's individual transaction reference number CR = Customer reference number The code value 'AEK' is used by the ordering customer to uniquely identify each level B of the
qualifier			AIK = Bank's individual transaction reference number CR = Customer reference number The code value 'AEK' is used by the ordering customer to uniquely identify each level B of the
qualifier	M an3	Μ	AIK = Bank's individual transaction reference number CR = Customer reference number The code value 'AEK' is used by the ordering customer to uniquely identify each level B of the
			here should the same as that put in the RFF segment at level B of the ordering message. The code value 'AIK' is used by the sending bank to uniquely identify each individual debit entry. The code value 'CR' is used by the ordering customer to uniquely identify each level C of the ordering message (Payment Order). The value put in here should the same as that put in the RFF segment at level C of the ordering message.
fier	C an70	R	
lentifier	C an6	N	
n identifier	C an35	Ν	
er	C an6	Ν	
entify any refer	rences related to	o the d	ebit advice.
(er	er C an6	

Segment 1	number: 27					
SG4	- M 9999 - LIN-D	TM-BUS-MOA	-SG5-	SG	6-SG7-SG10	
SG10	- C 999999 - SEQ-D	TM-BUS-FII-S	G11-S	SG1	2-SG13-SG14-SG15-SG16-SG17-SG20	
SG11	- C 5 - RFF-D	ТМ				
DTM	- C 1 - Date/ti	me/period				
Function	1:					
To speci	ify date, and/or time, or period.					
		EDIFACT	GS1	*	Description	
C507	DATE/TIME/PERIOD	М	Μ			
2005	Date or time or period function code qualifier	n Man3	М	*	171 = Reference date/time	
2380	Date or time or period value	C an35	R			
2379	Date or time or period format code	C an3	R		102 = CCYYMMDD	
Segmen	t Notes:		•	-		
C		levant to the refe	erence	s p	rovided in the previous RFF segment.	
Example DTM+1	e: 71:20020115:102'					

5. Segments Layout

SG4	- M 9999 - LIN-DT	M-BUS-MOA	-SG5-	SG	6-SG7-SG10
SG10	- C 999999 - SEQ-DT	M-BUS-FII-S	G11-S	SG1	12-SG13-SG14-SG15-SG16-SG17-SG20
SG12	- C 1 - PAI				
PAI	- M 1 - Payment	instructions			
Function	•				
	ify the instructions for payment.				
10 5900		EDIFACT	GS1	*	Description
C534	PAYMENT INSTRUCTION DETAILS	М	М		x
4439	Payment conditions code	C an3	N		
4431	Payment guarantee means code	C an3	N		
4461	Payment means code	C an3	R		 10 = In cash 21 = Banker's draft 23 = Bank cheque (issued by a banking or similar establishment) 26 = Local cheque 30 = Credit transfer 50 = Payment by postgiro
1131	Code list identification code	C an17	0		
3055	Code list responsible agency code	C an3	D		
4435	Payment channel code	C an3	R		2 = Air mail 4 = Telex 5 = S.W.I.F.T. 8 = Fedwire 9 = Personal (face-to-face) 11 = Registered mail

Segment Notes:

This segment is used to specify the method of payment and the payment channel to be used. It is recommended that this segment is only used if no previous agreements are in place between trading partners.

Example:

PAI+::30:::5'

5. Segments Layout

5G4	- M 9999 - LIN-DTI	M-BUS-MOA-	-SG5-	SG	36-SG7-SG10				
SG10	- C 999999 - SEQ-DT	M-BUS-FII-S	G11-S	SG	12-SG13-SG14-SG15-SG16-SG17-SG20				
SG13	- M 4 - MOA-D'	ГM-RFF							
MOA	- M 1 - Monetary	netary amount							
Function	n:								
To spec	ify a monetary amount.								
		EDIFACT	GS1	*	Description				
C516	MONETARY AMOUNT	М	М						
5025	Monetary amount type code qualifier	M an3	М	*	60 = Final (posted) amount 349 = Pending amount to be booked on account (SWIFT Code) XB5 = Information amount (SWIFT Code)				
5004	Monetary amount	C n35	R						
6345	Currency identification code	C an3	0		ISO 4217 three alpha code				
6343	Currency type code qualifier	C an3	Ν						
4405	Status description code	C an3	0		4 = Final 5 = Subject to final payment				
Segmen	t Notes:								
This seg		it which has be	en cr	edi	ted to the beneficiary's account or an amount				

Example: MOA+349:8000'

Segment			0.05	0.0	< 807 8010	
SG4	- M 9999 - LI	N-DTM-BUS-MOA	-SG5-	SG	6-SG/-SG10	
SG10	- C 999999 - SE	Q-DTM-BUS-FII-S	G11-S	SG1	2-SG13-SG14-SG15-SG16-SG17-SG20	
SG13	- M 4 - MO	DA-DTM-RFF				
DTM	- C 2 - Da	te/time/period				
Function	n:					
To spec	ify date, and/or time, or peri	od.				
		EDIFACT	GS1	*	Description	
C507	DATE/TIME/PERIOD	М	Μ			
2005	Date or time or period fun	ction Man3	Μ	*	134 = Rate of exchange date/time	
	code qualifier				171 = Reference date/time	
2380	Date or time or period value	e C an35	R			
2379	Date or time or period for code	nat C an3	R		102 = CCYYMMDD	
Segmen	t Notes:	•				
-		s relevant to the pre	ceding	ז m	onetary amount or the following reference.	
1115 502	sment is used to speenly dute	s relevant to the pre	count		energy union of the following felerence.	
Example	e:					
DTM+1	71:20020115:102'					

5. Segments Layout

5G10	G4 - M 9999 - LIN-DTM-BUS-MOA-SG5-SG6-SG7-SG10									
	- C	99999 - SEQ-DT	M-BUS-FII-S	G11-S	GG1	2-SG13-SG14-SG15-SG16-SG17-SG20				
SG13	- M	4 - MOA-D	TM-RFF							
RFF	- C	1 - Reference	ce							
Function:										
Го specify	a reference.									
			EDIFACT	GS1	*	Description				
C506 R	EFERENCE		М	М						
1153 R	eference cod	e qualifier	M an3	М	*	ACX = Banker's acceptance ADB = Matured certificate of deposit ADC = Loan FX = Foreign exchange contract number				
1154 R	eference ider	ntifier	C an70	R						
1156 D	ocument line	identifier	C an6	Ν						
4000 R	eference vers	sion identifier	C an35	N						
1060 R	evision ident	ifier	C an6	N						
Segment N	otes:			1	1					

Example:

RFF+FX:855144'

Segment 1	number: 32				
SG4	- M 9999 - LIN-DTM	-BUS-MOA	-SG5-S	5G6-5	SG7-SG10
SG10	- C 999999 - SEQ-DTM	I-BUS-FII-S	G11-S	G12-	SG13-SG14-SG15-SG16-SG17-SG20
SG14	- C 3 - NAD-CTA	A-COM			
NAD	- M 1 - Name and	address			
Function	1:				
	ify the name/address and their related by C080 thru 3207.	ed function, e	either l	y C0	82 only and/or unstructured by C058 or
		EDIFACT	GS1	* D	Description
3035	Party function code qualifier	M an3	М		BE = Beneficiary P1 = Contact party 1
C082	PARTY IDENTIFICATION DETAILS	C	A		
3039	Party identifier	M an35	М		or identification of parties it is recommended to use LN - Format n13.
1131	Code list identification code	C an17	0		
3055	Code list responsible agency code	C an3	R	*	$9 = \mathbf{GS1}$
C058	NAME AND ADDRESS	С	0		his composite may only be used to fulfill the quirements of directive 2003/58/EC, article 4.
3124	Name and address description	M an35	М		
3124	Name and address description	C an35	0		
3124	Name and address description	C an35	0		
3124	Name and address description	C an35	0		
3124	Name and address description	C an35	0		
C080	PARTY NAME	С	D		
3036	Party name	M an35	Μ	Pa	arty name in clear text.
3036	Party name	C an35	0		
3036	Party name	C an35	0		
3036	Party name	C an35	0		
3036	Party name	C an35	0		
3045	Party name format code	C an3	0		
C059	STREET	С	D		
3042	Street and number or post office box identifier	M an35	М	Вι	uilding Name/Number and Street Name
3042	Street and number or post office box identifier	C an35	0		
3042	Street and number or post office box identifier	C an35	0		
3042	Street and number or post office box identifier	C an35	0		
3164	City name	C an35	D	Ci	ty/Town name, clear text
C819	COUNTRY SUB-ENTITY DETAILS	С	D		
3229	Country sub-entity name code	C an9	0		
1131	Code list identification code	C an17	0	İ	

5. Segments Layout

Segment number: 32

		EDIFACT	GS1	*	Description
3055	Code list responsible agency code	C an3	0		
3228	Country sub-entity name	C an70	0		County/State, clear text.
3251	Postal identification code	C an17	D		Postal code
3207	Country name code	C an3	D		ISO two alpha code

Segment Notes:

This segment is used to identify the beneficiary(ies) of the transaction.

Example:

NAD+BE+++TOWER PACKAGING LTD'

Dependency Notes:

The following composites and data elements are only used when a coded name and address can not be used. The affected composites and data elements are as follows; C080 - C059 - 3164 - C819 - 3251 - 3207

SG4	- M 9999 - LIN-DTI	M-BUS-MOA	-SG5-	SG	6-SG7-SG10	
SG10	- C 999999 - SEQ-DT	M-BUS-FII-S	G11-S	G1	2-SG13-SG14-SG15-SG16-SG17-SG20	
SG14	- C 3 - NAD-CT	A-COM				
СТА	- C 1 - Contact i	nformation				
Function	n:					
To iden	tify a person or a department to wi	hom communi	cation	sh	buld be directed.	
		EDIFACT	GS1	*	Description	
3139	Contact function code	C an3	R		IC = Information contact	
C056	DEPARTMENT OR EMPLOYEE DETAILS	С	0			
3413	Department or employee name code	C an17	0			
3412	Department or employee name	C an35	0			
Segmen	t Notes:	•	•			
-		etails relevant	for the	e pa	arty identified in the previous NAD segment.	
Exampl CTA+I	e: C+:T. WRIGHT'					

5. Segments Layout

SG4	- M 9999 - LIN-DT	M-BUS-MOA	-SG5-	SG	6-SG7-SG10			
SG10	- C 999999 - SEQ-D'	ГМ-BUS-FII-S	G11-S	GG1	12-SG13-SG14-SG15-SG16-SG17-SG20			
SG14	- C 3 - NAD-C	TA-COM						
СОМ	- C 5 - Communication contact							
Functio	n:							
To iden	tify a communication number of	a department or	a per	son	to whom communication should be directed.			
		EDIFACT	GS1	*	Description			
C076	COMMUNICATION CONTACT	М	М					
3148	Communication address identifier	M an512	М					
	Communication address code	Man3	М		CA = Cable address EI = EDI			

Example: COM+003212187674:FX'

© Copyright GS1

5. Segments Layout

SG4	- M 9999 - LIN-DTM	-BUS-MOA	-SG5-	SG	6-SG7-SG10
SG10	- C 999999 - SEQ-DTM	I-BUS-FII-S	G11-S	Gl	2-SG13-SG14-SG15-SG16-SG17-SG20
SG15	- C 3 - INP-FTX-	DTM			
INP	- M 1 - Parties and	l instruction			
Function	n:				
To spec	ify parties to an instruction, the inst	ruction, or be	oth.		
		EDIFACT	GS1	*	Description
C849	PARTIES TO INSTRUCTION	С	Α		
3301	Enacting party identifier	M an35	Μ		3 = Beneficiary's bank
3285	Instruction receiving party identifier	C an35	0		4 = Beneficiary 5 = Contact party 1
C522	INSTRUCTION	С	0		
4403	Instruction type code qualifier	Man3	Μ		1 = Action required
4401	Instruction description code	C an3	0		AD = Advise AP = Advise by phone AJ = Advise by fax (SWIFT Code) EX = Expedite
1131	Code list identification code	C an17	0		
3055	Code list responsible agency code	C an3	D		
4400	Instruction description	C an35	Ν		
C850	STATUS OF INSTRUCTION	С	Ν		
4405	Status description code	Man3			
3036	Party name	C an35			
1229	Action request/notification description code	C an3	N		
		•			

Segment Notes:

This segment is used to identify the party who must carry out an instruction from the ordering customer, and the party to whom the instruction is intended.

DE's 3301 and 3285: As these data elements are being used to provide coded information it is recommended that their format and length be restricted to an..3.

Example: INP+3:4+1:AP'

5. Segments Layout

SG4	- M 9999 - LIN-DT	M-BUS-MOA	-SG5-	SG	66-SG7-SG10
SG10	- C 999999 - SEQ-DI	M-BUS-FII-S	G11-S	G	12-SG13-SG14-SG15-SG16-SG17-SG20
SG15	- C 3 - INP-FT2	X-DTM			
FTX	- C 1 - Free text	t			
Functio	n:				
To prov	vide free form or coded text inform	nation.			
		EDIFACT	GS1	*	Description
4451	Text subject code qualifier	M an3	Μ		AAG = Party instructions
4453	Free text function code	C an3	Ν		
C107	TEXT REFERENCE	С	D		This composite is only used when trading partners have agreed to use mutually defined code values.
4441	Free text value code	M an17	Μ		Coded reference to standard text between partners.
1131	Code list identification code	C an17	0		
3055	Code list responsible agency code	C an3	D		86 = Assigned by party originating the message
C108	TEXT LITERAL	С	D		This composite is only used if coded text can not be used.
4440	Free text value	M an512	М		
4440	Free text value	C an512	0		
4440	Free text value	C an512	0		
4440	Free text value	C an512	0		
4440	Free text value	C an512	0		
3453	Language name code	C an3	D		ISO 639 two alpha code. This data element is only used when non coded free text has been provided in data element C108.
4447	Free text format code	C an3	Ν		

Segment Notes:

This segment is used to provide additional coded or free text instructions to those provided in the INP segment. Use of this segment in free form is not recommended since in most cases it inhibits automatic processing of the multiple debit advice. Coded references to standard texts is an available functionality which enables automatic processing and reduces transmission and processing overheads. Standard texts should be mutually defined among trading partners and can be used to cover legal and other requirements.

Example: FTX+AAG+++FUNDS TRANSFERRED TO NUMBER 1 ACCOUNT'

SG4	- M 9999 - LIN-DTM	I-BUS-MOA	-SG5-	SG	6-SG7-SG10	
SG10	- C 999999 - SEQ-DTM	A-BUS-FII-S	G11-S	G	2-SG13-SG14-SG15-SG16-SG17-SG20	
SG15	- C 3 - INP-FTX-	-DTM				
DTM	- C 2 - Date/time	/period				
Function		1				
To spec	ify date, and/or time, or period.					
1		EDIFACT	GS1	*	Description	
C507	DATE/TIME/PERIOD	М	М			
2005	Date or time or period function code qualifier	M an3	М		 174 = Advise after date/time 175 = Advise before date/time 176 = Advise completed date/time 177 = Advise on date/time 	
2380	Date or time or period value	C an35	R			
2379	Date or time or period format code	C an3	R		102 = CCYYMMDD 203 = CCYYMMDDHHMM	
Segmen This seg		and latest da	tes by	wł	tich the instructions must be carried out.	
Example DTM+1			5			

5. Segments Layout

		500	50	6-SG7-SG10
- C 99999 - SEQ-DTM	M-BUS-FII-S	G11-S	SG1	2-SG13-SG14-SG15-SG16-SG17-SG20
- C 10 - GIS-MOA	A-LOC-NAD-	-RCS-	FT	X
- M 1 - General in	ndicator			
n:				
smit a processing indicator.				
segment will be removed effective	with directory	y D.02	2B.	
	EDIFACT	GS1	*	Description
PROCESSING INDICATOR	М	Μ		
Processing indicator description code	Man3	М	*	10 = Declaration requested37 = Complete information
Code list identification code	C an17	Ν		
Code list responsible agency code	C an3	N		
Process type description code	C an17	Ν		
t Notes:	1			
gment is used to indicate that the in ed by the central and regulatory par	rty identified i	in the	NA	
	- M 1 - General in n: smit a processing indicator. segment will be removed effective PROCESSING INDICATOR Processing indicator description code Code list identification code Code list responsible agency code Process type description code at Notes: gment is used to indicate that the in ed by the central and regulatory par	- M 1 - General indicator n: smit a processing indicator. segment will be removed effective with directory EDIFACT PROCESSING INDICATOR M Processing indicator M an3 description code C an17 Code list identification code C an3 odd C an3 process type description code C an17 nt Notes: gment is used to indicate that the information code	- M 1 - General indicator n: smit a processing indicator. segment will be removed effective with directory D.02 EDIFACT GS1 PROCESSING INDICATOR M Processing indicator Man3 description code C an17 Code list identification code C an3 Process type description code C an17 Process type description code C an17 N N totes: gment is used to indicate that the information container ed by the central and regulatory party identified in the	- M 1 - General indicator n: smit a processing indicator. segment will be removed effective with directory D.02B. EDIFACT GS1 * PROCESSING INDICATOR M Processing indicator M an3 description code C an17 Code list identification code C an3 Process type description code C an17 Process type description code C an17 N Image: Code is used to indicate that the information contained in the NA

Example: GIS+10'

5. Segments Layout

SG4	- M	9999 - LIN-DT	9999 - LIN-DTM-BUS-MOA-SG5-SG6-SG7-SG10							
SG10	- C	99999 - SEQ-DT	DTM-BUS-FII-SG11-SG12-SG13-SG14-SG15-SG16-SG17-SG20							
SG16	- C	10 - GIS-MO	A-LOC-NAD-	RCS-	FT	X				
MOA	- C	1 - Monetar	y amount							
Function	n:									
To spec	ify a monetar	y amount.								
			EDIFACT	GS1	*	Description				
C516	MONETAR	RY AMOUNT	М	Μ						
5025	Monetary as qualifier	mount type code	Man3	М		139 = Total payment amount				
5004	Monetary a	mount	C n35	R						
6345	Currency id	entification code	C an3	0		ISO 4217 three alpha code				
6343	Currency ty	pe code qualifier	C an3	0		11 = Payment currency				
4405	Status descr	iption code	C an3	Ν						
Segmen	t Notes:	-								
•	gment is used	to specify monetary	amounts whic	h mus	t be	e reported to the regulatory party identified in the				

Example: MOA+139:125000:EUR:11'

5. Segments Layout

SG4	- M 9999 - LIN-DTM	-BUS-MOA	-SG5-S	G6-SG7-SG10			
SG10	- C 999999 - SEQ-DTM	-BUS-FII-S	G11-S	G12-SG13-SG14-SG15-SG16-SG17-SG20			
SG16	- C 10 - GIS-MOA	- C 10 - GIS-MOA-LOC-NAD-RCS-FTX					
LOC	- C 2 - Place/locat	ion identific	ation				
Function	n:						
To iden	tify a place or a location and/or relat	ed locations	5.				
		EDIFACT	GS1	* Description			
3227	Location function code qualifier	M an3	М	27 = Country of origin 28 = Country of destination of goods 39 = Country of production 40 = Country of trading			
C517	LOCATION IDENTIFICATION	С	Α				
3225	Location name code	C an25	A	For country identification see ISO 3166 two alpha code, DE 3207			
1131	Code list identification code	C an17	0				
3055	Code list responsible agency code	C an3	D	5 = ISO (International Organization for Standardization) 9 = GS1 DE 3055 must be used if DE 3225 is used and does not contain an UN/LOCODE.			
3224	Location name	C an256	0				
C519	RELATED LOCATION ONE IDENTIFICATION	С	N				
3223	First related location name code	C an25					
1131	Code list identification code	C an17					
3055	Code list responsible agency code	C an3					
3222	First related location name	C an70					
C553	RELATED LOCATION TWO IDENTIFICATION	С	N				
3233	Second related location name code	C an25					
1131	Code list identification code	C an17					
3055	Code list responsible agency code	C an3					
3232	Second related location name	C an70					
5479	Relation code	C an3	Ν				

Segment Notes:

This segment is used to indicate any locations relevant to the regulatory party identified in the NAD segment.

Example: LOC+39+BE::5' Goods were produced in Belgium.

Segment 1					
SG4	- M 9999 - LIN-DTM				
SG10	-				12-SG13-SG14-SG15-SG16-SG17-SG20
SG16	- C 10 - GIS-MOA		-RCS-	FT	X
NAD	- C 1 - Name and	address			
Function	1:				
	ify the name/address and their related by C080 thru 3207.	ed function, e	either	by	C082 only and/or unstructured by C058 or
		EDIFACT	GS1	*	Description
3035	Party function code qualifier	M an3	Μ	*	RA = Central bank or regulatory authority
C082	PARTY IDENTIFICATION DETAILS	С	A		
3039	Party identifier	M an35	М		For identification of parties it is recommended to use GLN - Format n13.
1131	Code list identification code	C an17	0		
3055	Code list responsible agency code	C an3	R	*	$9 = \mathbf{GS1}$
C058	NAME AND ADDRESS	С	0		This composite may only be used to fulfill the requirements of directive 2003/58/EC, article 4.
3124	Name and address description	M an35	Μ		
3124	Name and address description	C an35	0		
3124	Name and address description	C an35	0		
3124	Name and address description	C an35	0		
3124	Name and address description	C an35	0		
C080	PARTY NAME	С	D		
3036	Party name	M an35	Μ		Party name in clear text.
3036	Party name	C an35	0		
3036	Party name	C an35	0		
3036	Party name	C an35	0		
3036	Party name	C an35	0		
3045	Party name format code	C an3	0		
C059	STREET	С	D		
3042	Street and number or post office box identifier	M an35	М		Building Name/Number and Street
3042	Street and number or post office box identifier	C an35	0		Name and/or P.O. Box.
3042	Street and number or post office box identifier	C an35	0		
3042	Street and number or post office box identifier	C an35	0		
3164	City name	C an35	D		City/town name, clear text
C819	COUNTRY SUB-ENTITY DETAILS	С	D		
3229	Country sub-entity name code	C an9	0		
1131	Code list identification code	C an17	0		

5. Segments Layout

Segment number: 41

		EDIFACT	GS1	*	Description
3055	Code list responsible agency code	C an3	0		
3228	Country sub-entity name	C an70	0		County/State, clear text.
3251	Postal identification code	C an17	D		Postal code
3207	Country name code	C an3	D		ISO 3166 two alpha code

Segment Notes:

This segment is used to identify the central and regulatory authority specifying the regulatory information detailed in the GIS and FTX segments.

Example: NAD+RA+5422331123459::9'

Dependency Notes:

The following composites and data elements are only used when a coded name and address can not be used. The affected composites and data elements are as follows; C080 - C059 - 3164 - 3228 - 3251 - 3207

5. Segments Layout

SG4	- M 9999 - LIN-DTM	-BUS-MOA	-SG5-	SC	66-SG7-SG10			
SG10	- C 999999 - SEQ-DTM	SEQ-DTM-BUS-FII-SG11-SG12-SG13-SG14-SG15-SG16-SG17-SG20						
SG16	- C 10 - GIS-MOA	OA-LOC-NAD-RCS-FTX						
RCS	- C 1 - Requireme	ents and cond	litions	5				
Functio	n:							
To spec	rify sector/subject requirements and	conditions.						
-		EDIFACT	GS1	*	Description			
7293	Sector area identification code qualifier	M an3	М	*	25 = Banking sector			
C550	REQUIREMENT/CONDITION IDENTIFICATION	С	A					
7295	Requirement or condition description identifier	M an17	М		As no EDIFACT code values exist for this data element it is recommended that nationally agreed codes be formulated to identify the requirements and conditions possible due to regulatory requirements.			
1131	Code list identification code	C an17	0	Ì				
3055	Code list responsible agency code	C an3	D		86 = Assigned by party originating the message			
7294	Requirement or condition description	C an35	0					
1229	Action request/notification description code	C an3	N					
	Country name code	C an3	Ν	İ				

This segment is used to indicate any requirements and conditions related to the transaction which is being reported to the regulatory authorities.

Example:

RCS+25+AB1::86'

Code assigned by the message sender indicating that the requirements and conditions relate to regulatory requirements to report the payment of amount in excess of a certain amount.

5. Segments Layout

SG4	- M 9999 - LIN-DT	M-BUS-MOA	-SG5-	SC	66-SG7-SG10
SG10	- C 999999 - SEQ-DT	M-BUS-FII-S	G11-S	SG	12-SG13-SG14-SG15-SG16-SG17-SG20
SG16	- C 10 - GIS-MC	A-LOC-NAD-	-RCS-	FT	Ϋ́X
FTX	- C 10 - Free text	I			
Functio	n:				
To prov	vide free form or coded text inform	nation.			
		EDIFACT	GS1	*	Description
4451	Text subject code qualifier	M an3	Μ	*	REG = Regulatory information
4453	Free text function code	C an3	Ν		
C107	TEXT REFERENCE	С	D		This composite is only used when trading partners have agreed to use mutually defined code values.
4441	Free text value code	M an17	Μ		A code identifying standard text agreed between partners.
1131	Code list identification code	C an17	0		
3055	Code list responsible agency code	C an3	D		
C108	TEXT LITERAL	С	D		This composite is only used if coded text can not be used.
4440	Free text value	Man512	Μ		
4440	Free text value	C an512	0		
4440	Free text value	C an512	0		
4440	Free text value	C an512	0		
4440	Free text value	C an512	0		
3453	Language name code	C an3	D		ISO 639 two alpha code. This data element is only used when non coded free text has been provided in data element C108.
4447	Free text format code	C an3	Ν	İ	

Segment Notes:

This segment is used to provide free or coded text information required by the regulatory authorities. The form and content of this segment is dependent upon the central bank or regulatory authority's requirements. Use of this segment in free form is not recommended since in most cases it inhibits automatic processing of the multiple debit advice. Coded references to standard texts is an available functionality which enables automatic processing and reduces transmission and processing overheads. Standard texts should be mutually defined among trading partners and can be used to cover legal and other requirements.

Example:

FTX+REG+++SUBJECT TO EUROPEAN CENTRAL BANK REGULATIONS'

5. Segments Layout

5G4	- M 9999 - LIN-DT	M-BUS-MOA	-SG5-	SG	6-SG7-SG10		
SG10	- C 999999 - SEQ-DTM-BUS-FII-SG11-SG12-SG13-SG14-SG15-SG16-SG17-SG20						
SG17	- C 5 - FCA-MO	DA-SG18					
FCA	- M 1 - Financia	l charges alloc	ation				
Functio	n:						
Descrip	tion of allocation of charges.						
		EDIFACT	GS1	*	Description		
4471	Settlement means code	M an3	Μ	*	 13 = All charges borne by payee 14 = Each pay own cost 15 = All charges borne by payor 		
C878	CHARGE/ALLOWANCE ACCOUNT	C	0				
3434	Institution branch identifier	M an17	Μ				
1131	Code list identification code	C an17	R	*	25 = Bank identification 154 = Bank branch sorting identification		
3055	Code list responsible agency code	C an3	R		5 = ISO (International Organization for Standardization)		
3194	Account holder identifier	C an35	0		If this data element is not used the primary account (i.e. the ordered bank account) specified in the FII segment should be used.		
	Currency identification code	C an3	0		ISO 4217 three alpha		

primary account.

Example:

FCA+15+DRESDEFF666:25:5'

5. Segments Layout

- M 9999 - LIN-I	- M 9999 - LIN-DTM-BUS-MOA-SG5-SG6-SG7-SG10							
- C 999999 - SEQ-1	OTM-BUS-FII-S	G11-S	SG1	12-SG13-SG14-SG15-SG16-SG17-SG20				
- C 5 - FCA-MOA-SG18								
- C 2 - Mone	- C 2 - Monetary amount							
n:								
ify a monetary amount.								
	EDIFACT	GS1	*	Description				
MONETARY AMOUNT	М	Μ						
Monetary amount type code qualifier	Man3	М	*	259 = Total charges 260 = Total allowances				
Monetary amount	C n35	R						
Currency identification code	C an3	0		ISO 4217 three alpha code				
Currency type code qualifier	C an3	Ν						
	C an3	Ν	İ					
	 C 99999 - SEQ-I C 5 - FCA-I C 2 - Monet n: ify a monetary amount. MONETARY AMOUNT Monetary amount type code qualifier Monetary amount Currency identification code	- C 99999 - SEQ-DTM-BUS-FII-S - C 5 - FCA-MOA-SG18 - C 2 - Monetary amount n: ify a monetary amount. EDIFACT MONETARY AMOUNT M Monetary amount type code qualifier M an3 Monetary amount C n35 Currency identification code C an3	- C 999999 - SEQ-DTM-BUS-FII-SG11-S - C 5 - FCA-MOA-SG18 - C 2 - Monetary amount n: ify a monetary amount. EDIFACT GS1 MONETARY AMOUNT M Monetary amount type code qualifier Man3 Monetary amount C n35 R Currency identification code C an3 O	- C 999999 - SEQ-DTM-BUS-FII-SG11-SG - C 5 - FCA-MOA-SG18 - C 2 - Monetary amount n: ify a monetary amount. EDIFACT GS1 * MONETARY AMOUNT M Monetary amount type code M an3 Monetary amount C n35 R Currency identification code C an3 O				

Example: MOA+259:150'

5. Segments Layout

Segment	number: 46				
SG4	- M 9999 - LIN-DTN	I-BUS-MOA	-SG5-	SG	6-SG7-SG10
SG10	- C 999999 - SEQ-DTI	M-BUS-FII-S	G11-S	G	12-SG13-SG14-SG15-SG16-SG17-SG20
SG17	- C 5 - FCA-MO	A-SG18			
SG18	- C 20 - ALC-PCI	D-MOA-CUX	-DTM	1-S	G19
ALC	- M 1 - Allowanc	e or charge			
Function	n:				
To iden	tify allowance or charge details.				
		EDIFACT	GS1	*	Description
5463	Allowance or charge code qualifier	M an3	Μ		A = Allowance C = Charge
C552	ALLOWANCE/CHARGE INFORMATION	С	0		
1230	Allowance or charge identifier	C an35	D		If code '69' is used in DE 5189, the agreement number must be specified in DE 1230.
5189	Allowance or charge identification code	C an3	0		 1 = Handling commission 13 = Domicilation commission 30 = Bank charges 69 = Charge for a customer specific finish
4471	Settlement means code	C an3	Ν		
1227	Calculation sequence code	C an3	D		If the allowance or charge is not to be applied against a fixed price then the calculation sequence indicator must be included.
C214	SPECIAL SERVICES IDENTIFICATION	С	0		
7161	Special service description code	C an3	A		
1131	Code list identification code	C an17	0		
3055	Code list responsible agency code	C an3	D		
7160	Special service description	C an35	0		
7160	Special service description	C an35	0		
•	e:	wn of all allov	wance	s ai	nd charges associated with the transaction.

5. Segments Layout

SG4	- M 99999 - LIN-DTM	I-BUS-MOA	-SG5-	SG	6-SG7-SG10				
SG10	- C 999999 - SEQ-DTI	- C 99999 - SEQ-DTM-BUS-FII-SG11-SG12-SG13-SG14-SG15-SG16-SG17-SG20							
SG17	- C 5 - FCA-MO	5 - FCA-MOA-SG18							
SG18	- C 20 - ALC-PCI	ALC-PCD-MOA-CUX-DTM-SG19							
PCD	- C 1 - Percentag	age details							
Functio	n:								
To spec	cify percentage information.								
		EDIFACT	GS1	*	Description				
C501	PERCENTAGE DETAILS	М	Μ						
5245	Percentage type code qualifier	M an3	М		3 = Allowance or charge				
5482	Percentage	C n10	R						
5249	Percentage basis identification code	C an3	0						
1131	Code list identification code	C an17	0						
3055	Code list responsible agency code	C an3	D						
4405	Status description code	C an3	N						
Sagmor	nt Notes:	•	•						
NEATHER									

Example: PCD+3:4.23'

5. Segments Layout

SG4	- M 9999 - LIN-DTM-BUS-MOA-SG5-SG6-SG7-SG10							
SG10	- C	- C 999999 - SEQ-DTM-BUS-FII-SG11-SG12-SG13-SG14-SG15-SG16-SG17-SG20						
SG17	- C	5 - FCA-MO	DA-SG18					
SG18	- C	20 - ALC-PC	D-MOA-CUX	DTM	1-S	G19		
MOA	- C	2 - Monetary	y amount					
Function	1:							
To speci	ify a monetar	y amount.						
			EDIFACT	GS1	*	Description		
C516	MONETAR	RY AMOUNT	М	М				
5025	Monetary a qualifier	mount type code	Man3	М		8 = Allowance or charge amount 25 = Charge/allowance basis		
5004	Monetary a	mount	C n35	R				
6345	Currency id	entification code	C an3	0				
6343	Currency ty	pe code qualifier	C an3	Ν				
4405	Status desci	ription code	C an3	Ν				
Segment	t Notes:		I	I				
-								
-			nt and if necess	sary th	ne b	basis amount to be used when calculating the		
-	ces or charge		it and if necess	sary th	ie b	basis amount to be used when calculating the		
	e:							

MOA+8:1400'

5. Segments Layout

SG4	- M 9999 - LIN-DT	M-BUS-MOA	-SG5-	SC	66-SG7-SG10			
SG10	- C 999999 - SEQ-DT	M-BUS-FII-S	G11-S	G	12-SG13-SG14-SG15-SG16-SG17-SG20			
SG17	- C 5 - FCA-MOA-SG18							
SG18	- C 20 - ALC-PCD-MOA-CUX-DTM-SG19							
CUX	- C 1 - Currencies							
Functio	n:							
To spec	rify currencies used in the transact	ion and relevar	nt deta	ils	for the rate of exchange.			
		EDIFACT	GS1	*	Description			
C504	CURRENCY DETAILS	С	R					
6347	Currency usage code qualifier	Man3	М	*	2 = Reference currency			
6345	Currency identification code	C an3	R		ISO 4217 three alpha			
6343	Currency type code qualifier	C an3	R	*	11 = Payment currency			
6348	Currency rate value	C n4	D					
C504	CURRENCY DETAILS	С	D		The second occurrence of this composite is only used if a target currency is being specified.			
6347	Currency usage code qualifier	Man3	М	*	3 = Target currency			
6345	Currency identification code	C an3	R		ISO 4217 three alpha			
6343	Currency type code qualifier	C an3	R	*	4 = Invoicing currency 17 = Charge calculation currency			
6348	Currency rate value	C n4	D					
5402	Currency exchange rate	C n12	D		The rate of exchange which applies to the currency. The rate of exchange is only used if a target currency has been identified in the second occurrence of C504.			
6341	Exchange rate currency market identifier	C an3	N					

This segment is used to provide the exchange rate related to the allowances or charges.

The CUX segment is mandatory for international exchanges.

This segment is used to provide the exchange rate related to the allowances or charges.

When specifying Reference and Target Currencies for international trade, one occurrence of CUX is all that is required. The reference currency is identified in the first occurrence of composite C504, with the target currency specified in the second occurrence of C504. The rate of exchange between the two is detailed in DE 5402. The general rule for calculating rate of exchange is as follows;

Reference Currency multiplied by Rate = Target Currency.

Example:

CUX+2:EUR:11+3:USD:4+0.90243'

For an international transaction, the payment currency is identified as being Euro with the Invoicing currency as US Dollar. The rate of exchange between the two is 0.90243 Euro to 1 US Dollar.

Dependency Notes:

6348: This data element are only used when a rate of exchange is provided in data element 5402. When a rate of exchange is provided then at least one currency rate base must be specified.

5. Segments Layout

Segment nu	mber: 50	0	
SG4	- M	9999 - LIN-DTM-BUS-MOA-SG5-SG6-SG7-SG10	
SG10	- C	99999 - SEQ-DTM-BUS-FII-SG11-SG12-SG13-SG14-SG15-SG16-SG17-SG20	
SG17	- C	5 - FCA-MOA-SG18	
SG18	- C	20 - ALC-PCD-MOA-CUX-DTM-SG19	
DTM	- C	1 - Date/time/period	

Function:

To specify date, and/or time, or period.

		EDIFACT	GS1	*	Description
C507	DATE/TIME/PERIOD	М	Μ		
2005	Date or time or period function code qualifier	M an3	М	*	134 = Rate of exchange date/time 211 = $360/30$ 212 = $360/28-31$ 213 = $365-6/30$ 214 = $365-6/28-31$ 215 = $365/28-31$ 216 = $365/30$ 273 = Validity period Code 211 - Calculation is based on year of 360 days, month of 30 days. Code 212 - Calculation is based on year of 360 days, month of 28-31 days. Code 213 - Calculation is based on year of 365-6 days, month of 30 days. Code 214 - Calculation is based on year of 365-6 days, month of 28-31 days. Code 215 - Calculation is based on year of 365-6 days, month of 28-31 days. Code 215 - Calculation is based on year of 365 days, month of 28-31 days. Code 216 - Calculation is based on year of 365 days, month of 30 days.
2380	Date or time or period value	C an35	R		
2379	Date or time or period format code	C an3	R		102 = CCYYMMDD 107 = DDD 718 = CCYYMMDD-CCYYMMDD

Segment Notes:

This segment is used to specify the date on which a rate of exchange was quoted.

Example: DTM+134:199504

DTM+134:19950601:102'

5. Segments Layout

SG4	- M 9999 - LIN-DTM	/I-BUS-MOA	-SG5-S	SG	6-SG7-SG10				
SG10	- C 999999 - SEQ-DT	M-BUS-FII-S	G11-S	G1	2-SG13-SG14-SG15-SG16-SG17-SG20				
SG17	- C 5 - FCA-MO	A-SG18							
SG18	- C 20 - ALC-PCI	D-MOA-CUX	-DTM	I-SO	G19				
SG19	- C 5 - TAX-MOA								
TAX	- M 1 - Duty/tax/	fee details							
Functio	n:								
To spec	relevant duty/tax/fee information	on.							
		EDIFACT	GS1	*	Description				
5283	Duty or tax or fee function code qualifier	M an3	М		5 = Customs duty 6 = Fee 7 = Tax				
C241	DUTY/TAX/FEE TYPE	С	D	1					
5153	Duty or tax or fee type name code	C an3	0		GST = Goods and services tax OTH = Other taxes VAT = Value added tax				
1131	Code list identification code	C an17	0						
3055	Code list responsible agency code	C an3	D						
5152	Duty or tax or fee type name	C an35	0						
C533	DUTY/TAX/FEE ACCOUNT DETAIL	С	0						
5289	Duty or tax or fee account code	Man6	Μ						
1131	Code list identification code	C an17	0						
3055	Code list responsible agency code	C an3	D						
5286	Duty or tax or fee assessment basis value	C an15	0						
C243	DUTY/TAX/FEE DETAIL	С	Α						
5279	Duty or tax or fee rate code	C an7	0						
1131	Code list identification code	C an17	0						
3055	Code list responsible agency code	C an3	D						
5278	Duty or tax or fee rate	C an17	R		The actual rate of tax/duty.				
5273	Duty or tax or fee rate basis code	C an12	0						
1131	Code list identification code	C an17	0						
3055	Code list responsible agency code	C an3	D						
5305	Duty or tax or fee category code	C an3	D		A = Mixed tax rate E = Exempt from tax S = Standard rate				
3446	Party tax identifier	C an20	0						
1227	Calculation sequence code	C an3	Ν						

© Copyright GS1

5. Segments Layout

Segment number: 51

This segment is used to specify any taxes associated with the allowances and charges.

Example: TAX+7+VAT+++:::18.5+S'

Dependency Notes: DE C241 and 5305: Tax types and categories will vary from country to country. They should be defined by national guidelines.

5. Segments Layout

Segment nu	mber: 52	2	
SG4	- M	9999 - LIN-DTM-BUS-MOA-SG5-SG6-SG7-SG10	
SG10	- C	99999 - SEQ-DTM-BUS-FII-SG11-SG12-SG13-SG14-SG15-SG16-SG17-SG20	
SG17	- C	5 - FCA-MOA-SG18	
SG18	- C	20 - ALC-PCD-MOA-CUX-DTM-SG19	
SG19	- C	5 - TAX-MOA	
MOA	- C	2 - Monetary amount	

Function:

To specify a monetary amount.

· · · I · · ·	,				
		EDIFACT	GS1	*	Description
C516	MONETARY AMOUNT	М	Μ		
5025	Monetary amount type code qualifier	M an3	М		55 = Duty amount 56 = Duty/tax/fee basis amount 161 = Duty, tax or fee amount
5004	Monetary amount	C n35	R		
6345	Currency identification code	C an3	0		
6343	Currency type code qualifier	C an3	Ν		
4405	Status description code	C an3	Ν		

Segment Notes:

This segment is used to indicate the tax or duty amount for the tax rates specified in the previous TAX segment.

Example:

MOA+55:6500'

5. Segments Layout

SG4	- M 9999 - LIN-DTM-BUS-MOA-SG5-SG6-SG7-SG10						
SG10	- C 999999 - SEQ-DTM-BUS-FII-SG11-SG12-SG13-SG14-SG15-SG16-SG17-SG20						
SG20	- C 1 - PRC-FTX-SG21-SG27						
PRC	- M 1 - Process id	entification					
Function	n:						
To iden	tify a process.	<u>.</u>					
		EDIFACT	GS1	*	Description		
C242	PROCESS TYPE AND DESCRIPTION	C	R				
7187	Process type description code	M an17	М	*	 8 = Processing of structured information 9 = Processing of identical information in structured and unstructured form 11 = Processing of unstructured information 8 - The information following this segment is presented in a structured format using segments such as the DOC and MOA in segment group 21. 9 - The information following this segment is presented in both an unstructured format, and has the same content and meaning, using the following FTX segment, and a structured format using segments such as the DOC and MOA in segment group 21. This code is required so as the receiving bank can decide which format (EDIFACT or SWIFT) to use when transmitting the information to the beneficiary's bank. 11 - The information following this segment is presented in an unstructured format using the following FTX segment. 		
1131	Code list identification code	C an17	0				
3055	Code list responsible agency code	C an3	0				
7186	Process type description	C an35	0	ļ			
7186	Process type description	C an35	0				
C830	PROCESS IDENTIFICATION DETAILS	С	N				
7191	Process description code	C an17					
1131	Code list identification code	C an17					
3055	Code list responsible agency code	C an3					
7190	Process description	C an70		1			

Segment Notes:

This segment is used to provide processing information related to the debit advice.

It should be noted that information sent in groups 21 through 27 is generated by the ordering party and is simply forwarded to the beneficiary via the intermediary bank(s) without amendment.

Example: PRC+8'

5. Segments Layout

SG4	- M 9999 - LIN-DT	M-BUS-MOA	-SG5-	SC	G6-SG7-SG10			
SG10	- C 999999 - SEQ-DI	M-BUS-FII-S	G11-S	SG	12-SG13-SG14-SG15-SG16-SG17-SG20			
SG20	- C 1 - PRC-FTX-SG21-SG27							
FTX	- C 5 - Free text	Į						
Functio	n:							
To prov	vide free form or coded text inform	nation.						
		EDIFACT	GS1	*	Description			
4451	Text subject code qualifier	M an3	Μ		PMT = Payment information			
4453	Free text function code	C an3	Ν					
C107	TEXT REFERENCE	С	D		This composite is only used when trading partners have agreed to use mutually defined code values.			
4441	Free text value code	M an17	М		A code identifying standard text agreed between trading partners.			
1131	Code list identification code	C an17	0					
3055	Code list responsible agency code	C an3	D					
C108	TEXT LITERAL	С	D		This composite is only used if coded text can not be used.			
4440	Free text value	Man512	Μ					
4440	Free text value	C an512	0					
4440	Free text value	C an512	0					
4440	Free text value	C an512	0					
4440	Free text value	C an512	0					
3453	Language name code	C an3	D		ISO 639 two alpha code. This data element is only used when non coded free text has been provided in data element C108.			
4447	Free text format code	C an3	Ν	i –				

Segment Notes:

This segment is used to provide free or coded text information related to the processing of the payment. Use of this segment in free form is not recommended since in most cases it inhibits automatic processing of the multiple debit advice. Coded references to standard texts is an available functionality which enables automatic processing and reduces transmission and processing overheads. Standard texts should be mutually defined among trading partners and can be used to cover legal and other requirements.

Example: FTX+PMT+++PAYMENT RELATES TO ACCUMULATED INVOICES JAN 1995'

5. Segments Layout

SG4	- M 9999 - LIN-DTM	M-BUS-MOA	-SG5-	SG	6-SG7-SG10				
SG10	- C 999999 - SEQ-DT	M-BUS-FII-S	G11-S	G	12-SG13-SG14-SG15-SG16-SG17-SG20				
SG20	- C 1 - PRC-FTX-SG21-SG27								
SG21	- C 99999 - DOC-MOA-RFF								
DOC	- M 1 - Documer	- M 1 - Document/message details							
Functio	n:								
To iden	tify documents and details directly	related to it.							
		EDIFACT	GS1	*	Description				
C002	DOCUMENT/MESSAGE NAME	М	М						
1001 Document name code		C an3	R		 82 = Metered services invoice 83 = Credit note related to financial adjustments 84 = Debit note related to financial adjustments 380 = Commercial invoice 381 = Credit note - goods and services 383 = Debit note - goods and services 385 = Consolidated invoice 386 = Prepayment invoice 389 = Self-billed invoice 390 = Delcredere invoice 				
1131	Code list identification code	C an17	0						
3055	Code list responsible agency code	C an3	D						
1000	Document name	C an35	N						
C503	DOCUMENT/MESSAGE DETAILS	С	R						
1004	Document identifier	C an35	R						
1373	Document status code	C an3	0		 2 = Accompanying goods 4 = To arrive by separate EDI message 6 = To arrive by manual means 				
1366	Document source description	C an70	Ν						
3453	Language name code	C an3	0		ISO 639 two alpha code.				
1056	Version identifier	C an9	Ν						
1060	Revision identifier	C an6	Ν						
3153	Communication medium type code	C an3	N						
1220	Document copies required quantity	C n2	N						
1218	Document originals required quantity	C n2	N						

Segment Notes:

This segment is used to provide details of the documents, e.g. a group of invoices, to which the multiple debit advice refers.

Example: DOC+380+43534'

5. Segments Layout

Segment nu	mber: 50	5
SG4	- M	9999 - LIN-DTM-BUS-MOA-SG5-SG6-SG7-SG10
SG10	- C	99999 - SEQ-DTM-BUS-FII-SG11-SG12-SG13-SG14-SG15-SG16-SG17-SG20
SG20	- C	1 - PRC-FTX-SG21-SG27
SG21	- C	9999 - DOC-MOA-RFF
MOA	- C	5 - Monetary amount

Function:

To specify a monetary amount.

		EDIFACT	GS1	*	Description
C516	MONETARY AMOUNT	М	Μ		
5025	Monetary amount type code qualifier	M an3	М		 9 = Amount due/amount payable 11 = Amount paid 12 = Amount remitted 52 = Discount amount 53 = Discount amount due 109 = Payment discount amount 126 = To collect 128 = Total amount 139 = Total payment amount 143 = Transfer amount When used in conjunction with code 481 in data element 1001 of the DOC segment only the amount remitted (code 12) should be used here. When used with all other codes in data element 1001 in the DOC segment it is recommended that the amount due (code 9) and the amount remitted (code 12) be included in this data element.
5004	Monetary amount	C n35	R		
6345	Currency identification code	C an3	Ν		
6343	Currency type code qualifier	C an3	Ν		
4405	Status description code	C an3	Ν		

Segment Notes:

This segment is used to specify monetary amounts related to the complete document identified in the previous DOC segment.

Example: MOA+12:15677'

5. Segments Layout

Segment nu	mber: 5'	7
SG4	- M	9999 - LIN-DTM-BUS-MOA-SG5-SG6-SG7-SG10
SG10	- C	99999 - SEQ-DTM-BUS-FII-SG11-SG12-SG13-SG14-SG15-SG16-SG17-SG20
SG20	- C	1 - PRC-FTX-SG21-SG27
SG21	- C	9999 - DOC-MOA-RFF
RFF	- C	5 - Reference

Function:

To specify a reference.

		EDIFACT	GS1	*	Description
C506	REFERENCE	М	Μ		
1153	Reference code qualifier	M an3	М		 AAB = Proforma invoice number AAJ = Delivery order number AAK = Despatch advice number CD = Credit note number CR = Customer reference number CT = Contract number DL = Debit note number DQ = Delivery note number IV = Invoice number ON = Order number (buyer) PL = Price list number POR = Purchase order response number PP = Purchase order change number VN = Order number (supplier)
1154	Reference identifier	C an70	R		
1156	Document line identifier	C an6	N		
4000	Reference version identifier	C an35	Ν		
1060	Revision identifier	C an6	N		

Segment Notes:

This segment is used to provide any additional references relevant to the currently identified DOC segment.

Example: RFF+ON:A-7664'

5. Segments Layout

Segment				~~-	~ ~				
SG4	- M 9999 - LIN-DTM-BUS-MOA-SG5-SG6-SG7-SG10								
SG10	- C 999999 - SEQ-DTM-BUS-FII-SG11-SG12-SG13-SG14-SG15-SG16-SG17-SG20								
SG20	- C	1 - PRC-FTX	PRC-FTX-SG21-SG27						
SG27	- C	1 - GIS-MO	A						
GIS	- M	1 - General in	ndicator						
Function	n:								
To trans	smit a process	sing indicator.							
Notes: 1. This segment will be removed effective with directory D.02B.									
			EDIFACT	GS1	*	Description			
C529	PROCESSI	NG INDICATOR	Μ	Μ					
7365	Processing description		Man3	М	*	37 = Complete information			
1131	Code list id	entification code	C an17	Ν					
3055	Code list re code	sponsible agency	C an3	N					
7187	Process typ	e description code	C an17	Ν					
Segmen	t Notes:								
-		to indicate the end of	the detail of	payme	ent.				
Example: GIS+37'									

5. Segments Layout

SG4	- M 9999 - LIN-DTM-BUS-MOA-SG5-SG6-SG7-SG10						
SG10	- C 99999 - SEQ-DTM-BUS-FII-SG11-SG12-SG13-SG14-SG15-SG16-SG17-SG20						
SG20	- C 1 - PRC-FTX-SG21-SG27						
SG27	- C 1 - GIS-MOA						
MOA	- C 5 - Monetary amount						
Functio	n:						
To specify a monetary amount.							
			EDIFACT	GS1	*	Description	
C516	MONETAR	RY AMOUNT	М	М			
5025	Monetary as qualifier	mount type code	Man3	М		128 = Total amount	
5004	Monetary a	mount	C n35	R			
6345	Currency identification code C an3		C an3	N			
6343	Currency ty	pe code qualifier	C an3	Ν			
0545		iption code	C an3	Ν	1		

This segment is used to indicate the total amount for level C for control purposes. The figure detailed here is simply an accumulation of the values specified in all MOA segments in level C regardless of the qualifiers used in DE 5025.

Example:

MOA+128:25601'

5. Segments Layout

Segment number: 60

CNT - C 5 - Control total						
Functio	n:					
To prov	vide control total.					
		EDIFACT	GS1	*	Description	
C270	CONTROL	М	М			
6069	Control total type code qualifier	M an3	М		 2 = Number of line items in message 40 = Total number of sequence details in message 	
6066	Control total value	M n18	М			
6411	Measurement unit code	C an3	0			
Segment Notes: This segment is used to provide application data for message control purposes. Example: CNT+2:26'						

5. Segments Layout

SG28 - C 5 - AUT-DTM					
AUT - M 1 - Authentication result					
Function:					
To specify results of the application of an a	uthentication	proce	edu	ire.	
	EDIFACT	GS1	*	Description	
9280 Validation result value	M an35	Μ			
9282 Validation key identifier	C an35	0	-	This data element is used to identify the key which has been/is used to validate the contents of the message.	
Segment Notes:					
This segment is used to provide details of a debit order. The use of this segment is, incl bilaterally agreed conditions between the m	uding any alg	gorith	ms		

Example: AUT+7761'

5. Segments Layout

Segment number: 62							
SG28 - C 5 - AUT-DTM							
DTM - C 1 - Date/time/period							
Function:							
To specify date, and/or time, or period.							
EDIFACT GS1 * Description							
DATE/TIME/PERIOD	М	Μ					
Date or time or period function code qualifier	Man3	М	*	218 = Authentication/validation date/time			
Date or time or period value	C an35	R					
Date or time or period format code	C an3	R		102 = CCYYMMDD 203 = CCYYMMDDHHMM			
Segment Notes: This segment is used to provide details related to the date and where necessary, the time, of the authentification procedure. Example: DTM+218:200206011200:203'							
	- C 1 - Date/time/ t: fy date, and/or time, or period. DATE/TIME/PERIOD Date or time or period function code qualifier Date or time or period value Date or time or period format code Notes: ment is used to provide details relative trees: 18:200206011200:203'	- C 1 - Date/time/period :: fy date, and/or time, or period. EDIFACT DATE/TIME/PERIOD M Date or time or period function code qualifier C an35 Date or time or period value C an35 Date or time or period format code C an3 Notes: ment is used to provide details related to the dat re. :: 18:200206011200:203'	- C 1 - Date/time/period T: fy date, and/or time, or period. EDIFACT GS1 DATE/TIME/PERIOD M M Date or time or period function Man3 M Date or time or period value C an35 R Date or time or period format C an3 R Date or time or period format c an3 R Stotes: ment is used to provide details related to the date and re.	- C 1 - Date/time/period I: fy date, and/or time, or period. fy date, and/or time, or period. EDIFACT GS1 DATE/TIME/PERIOD M M Date or time or period function code qualifier M an3 M * Date or time or period value C an35 R 0 Date or time or period format code C an3 R 0 Stotes: ment is used to provide details related to the date and where. where.			

5. Segments Layout

Segment number: 63

UNT - M 1 - Message trailer						
Function:						
To end and check the completeness of a message.						
		EDIFACT	GS1	*	Description	
0074	Number of segments in the message	M n6	Μ		The total number of segments in the message.	
0062	Message reference number	M an14	Μ		The message reference numbered detailed here should equal the one specified in the UNH segment.	

Example:

UNT+63+ME0000001'

6. Examples

The following is an example of a multiple debit advice message sent to an ordering party identified by GLN 5422331123459 providing details of payments made to a beneficiary identified by GLN 5432154111113.

The message, identified by the number 6851, was generated on the 10th of August 2002 and provides details of debits totalling 50000 Euros (EUR). The debit is made against the payment order number 42611 raised on the 1st of August 2002. The banks of the ordering party and beneficiary are identified using the ISO bank identification codes.

UNH+ME00000001+DEBMUL:D:01B:UN:EAN003'	Message header
BGM+338+6851+9'	Multiple debit advice number 6851
DTM+137:20020810:102'	Message date 10th August 2002
FII+MS++GENBBELG:25:5'	Messages sender identified by bank identification code
NAD+MR+5422331123459::9'	Message recipient identified by GLN 5422331123459
LIN+1'	Start of level B
MOA+60:50000:EUR'	Posted amount equals 50000 EUR
RFF+ACK:42611'	Bank reference number 42611
FII+OR+123-9876511:GBE SA:LGE+123:25:5:12'	Identification of ordering customer financial details
SEQ++1'	Start of level C
FII+BF+994-3277711:KBE SA:BXL+994:25:5:438'	Identification of beneficiary financial details
NAD+BE+5432154111113::9'	Beneficiary identified using GLN 5432154111113
UNT+13+ME0000001'	Total number of segments in the message equals 13

Note:

The EDI interchange will include the UNB..UNZ segments and, if applicable, the UNG..UNE segments. (See part 1 section 5.7).